

Korrelationen

Vit.Stadium

0.35

(0.24,0.45)

0.24

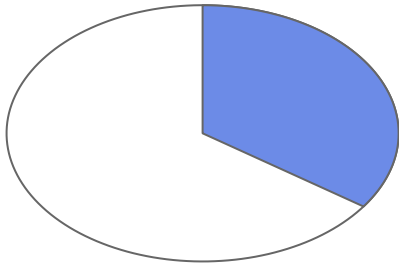
(0.12,0.35)

0.10

(-0.02,0.21)

0.11

(-0.01,0.23)



Morphodynamik

0.42

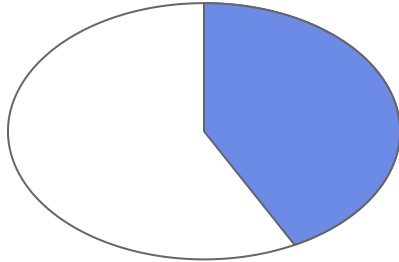
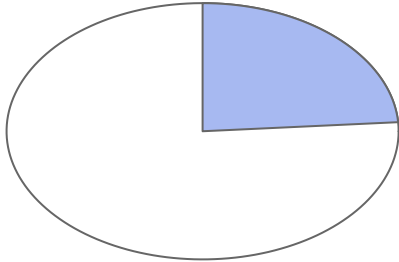
(0.32,0.52)

0.64

(0.57,0.71)

0.56

(0.47,0.64)



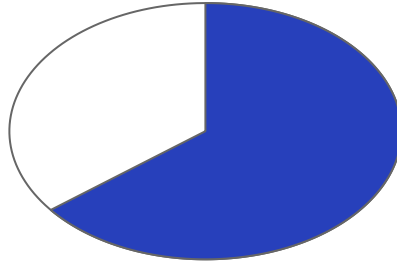
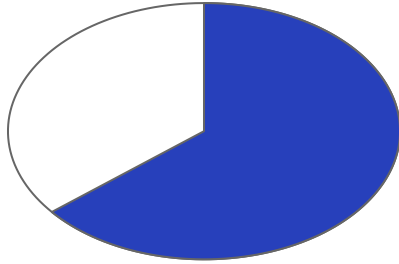
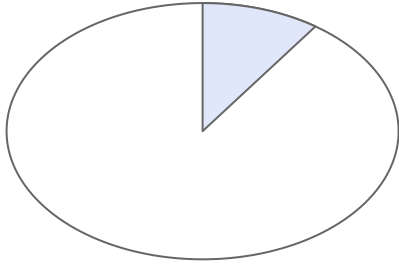
Höhe

0.64

(0.57,0.71)

0.57


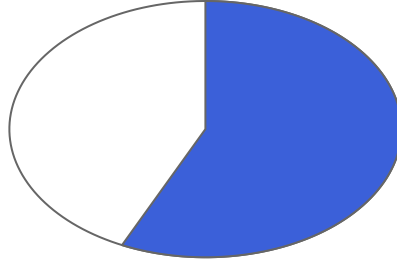
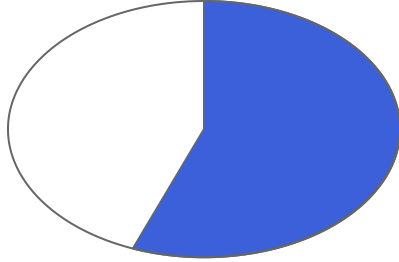
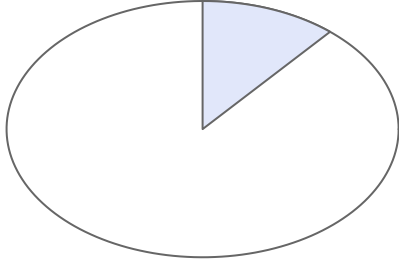
(0.48,0.64)



Abst.Fluss

0.67

(0.60,0.73)



Standort.Alter