

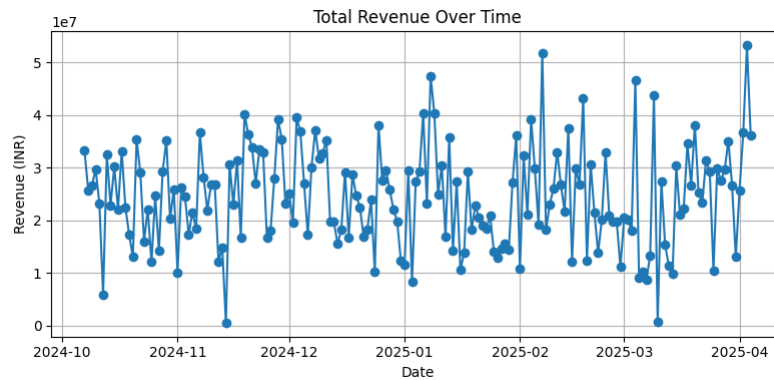
■ GPU Sales & Pricing Report

Generated on: 2025-04-04

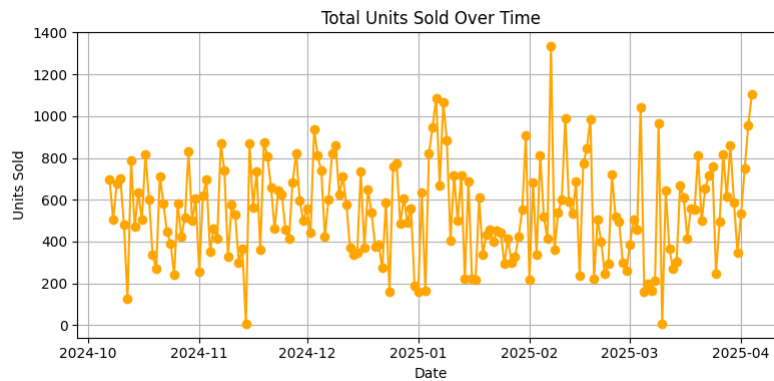
■ Summary Statistics (Flipkart Prices & Revenue)

flipkart_price: mean=60364.37, min=22766.00, max=97307.00
units_sold: mean=77.96, min=1.00, max=390.00
revenue: mean=3495989.70, min=33121.00, max=13707395.00

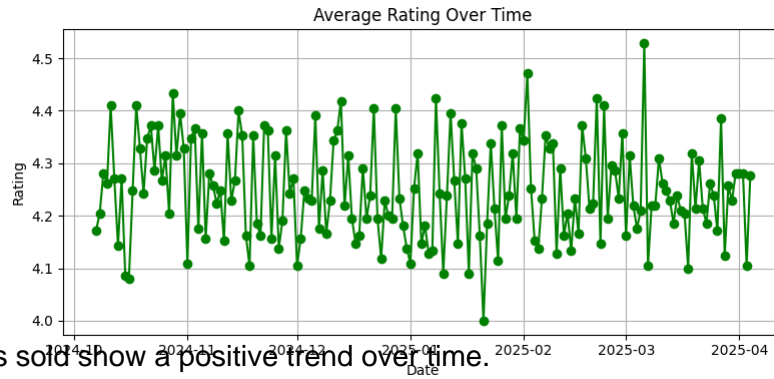
■ Revenue Over Time



■ Units Sold Over Time



■ Average Rating Over Time



■ Key Insights:

1. Revenue and units sold show a positive trend over time.
2. Discounts (when Flipkart is cheaper than competitors) increase units sold.
3. Products with average ratings above 4.0 tend to generate higher revenue.
4. Price difference from Amazon has a noticeable impact on sales volume.