

D

C

B

A

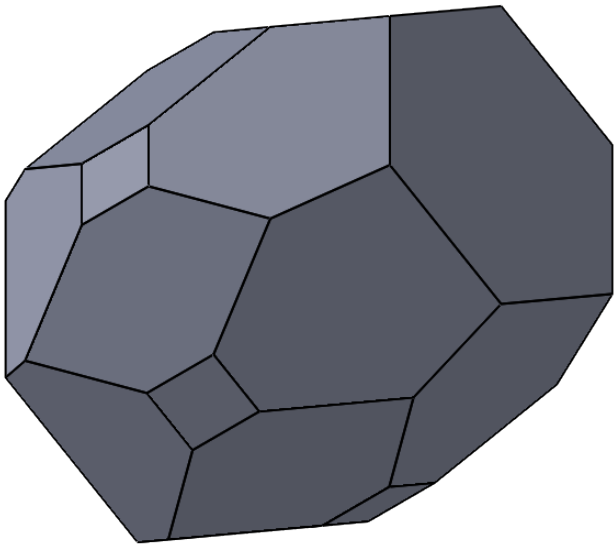
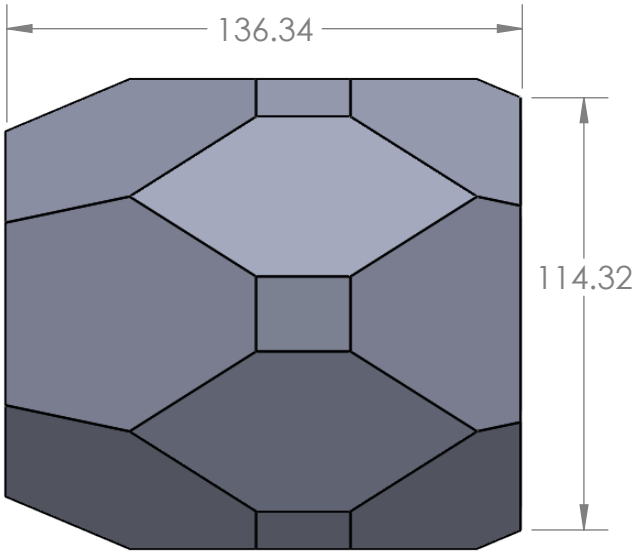
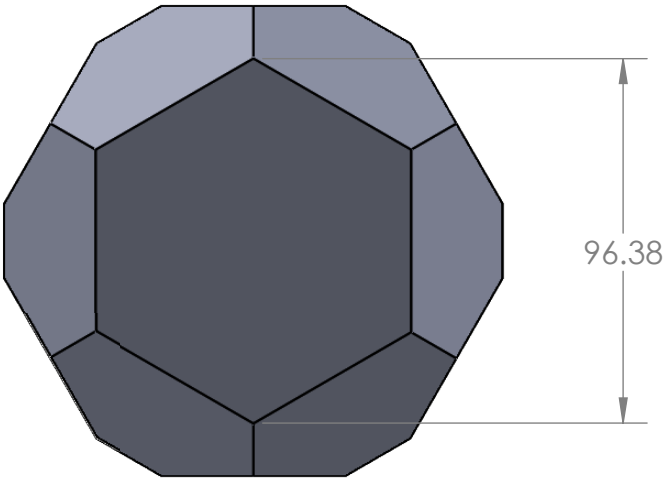
D

C

B

A

EMO POT OUTER



UNLESS OTHERWISE SPECIFIED:
DIMENSIONS ARE IN MILLIMETERS
SURFACE FINISH:
TOLERANCES:
LINEAR:
ANGULAR:

FINISH:

DEBURR AND
BREAK SHARP
EDGES

DO NOT SCALE DRAWING

REVISION

	NAME	SIGNATURE	DATE			
DRAWN						
CHK'D						
APPV'D						
MFG						
Q.A						

MATERIAL:

WEIGHT:

TITLE:

DWG NO.

emo pot outer

A4

SCALE:1:4

SHEET 1 OF 1