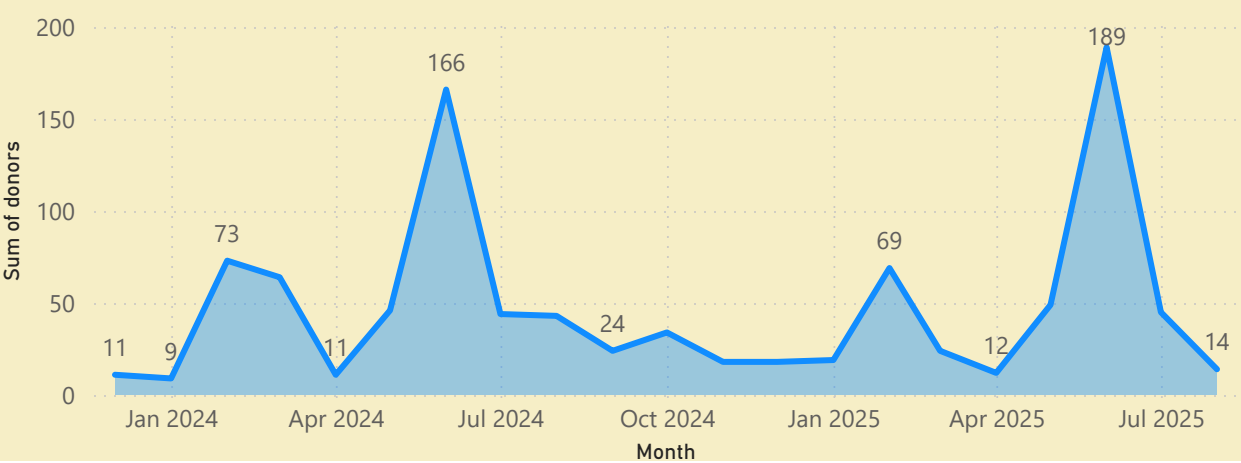


St Peters College - Donor Analysis

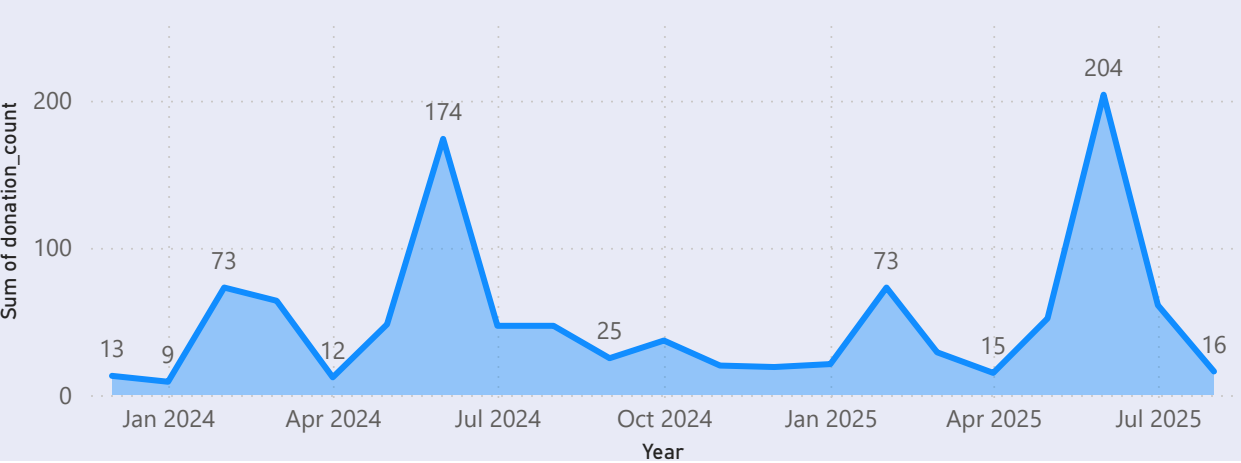
Donation Amount Comparative Performance



Donor Comparative Performance



Donation Count Comparative Performance



Year	Month	total_amount	Year	Month	total_amount
2025	August	3,406.00	2024	December	77,011.15
2025	July	291,515.80	2024	November	78,325.56
2025	June	651,795.41	2024	October	154,255.78
2025	May	9,310.99	2024	September	19,495.80
2025	April	2,440.00	2024	August	206,747.90
2025	March	4,755.49	2024	July	27,308.00
2025	February	70,799.00	2024	June	359,163.00
2025	January	23,317.00	2024	May	3,560.00
			2024	April	4,200.00
			2024	March	33,840.00

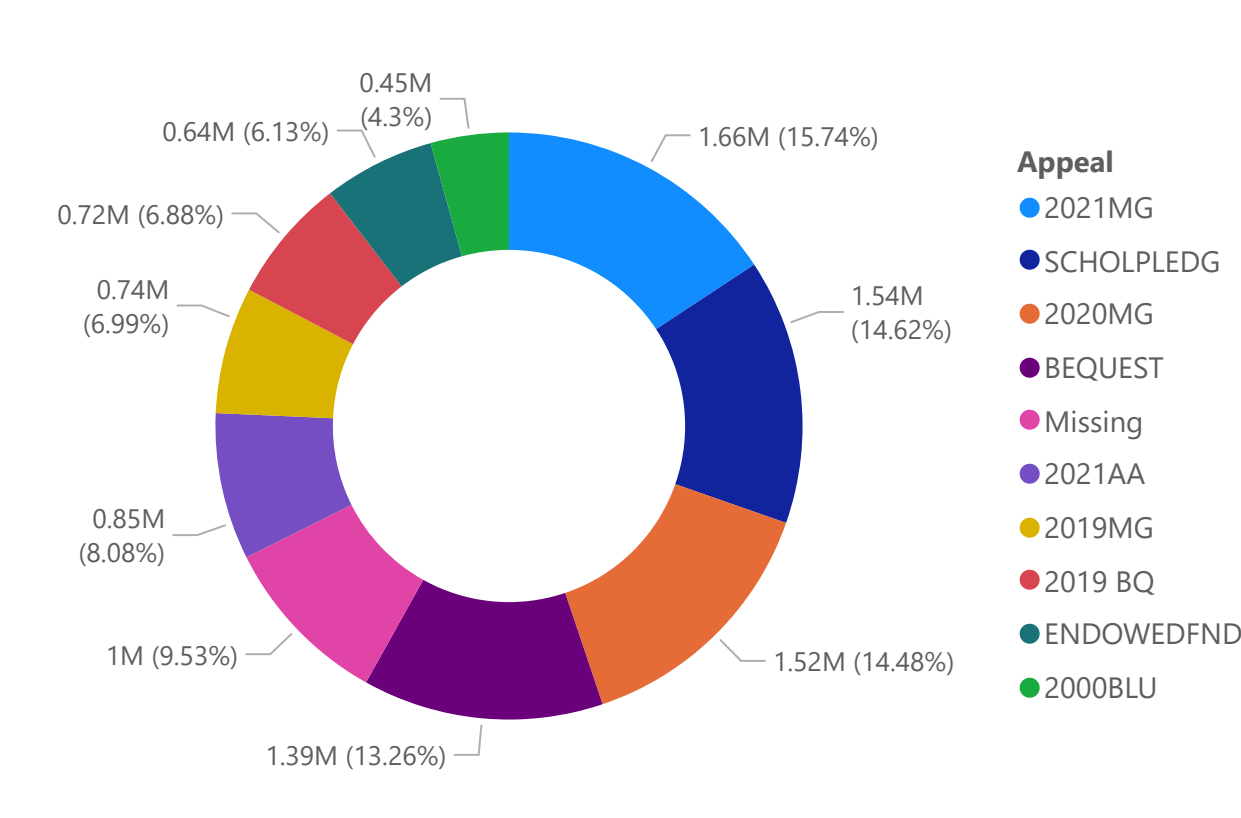
Year	Month	donors	Year	Month	donors
2025	August	14	2024	December	18
2025	July	45	2024	November	18
2025	June	189	2024	October	34
2025	May	49	2024	September	24
2025	April	12	2024	August	43
2025	March	24	2024	July	44
2025	February	69	2024	June	166
2025	January	19	2024	May	46
			2024	April	11
			2024	March	64

Year	Month	donation_count	Year	Month	donation_count
2025	August	16	2024	December	19
2025	July	61	2024	November	20
2025	June	204	2024	October	37
2025	May	52	2024	September	25
2025	April	15	2024	August	47
2025	March	29	2024	July	47
2025	February	73	2024	June	174
2025	January	21	2024	May	48
			2024	April	12
			2024	March	64

Targets for Tracking Within Six Months

ID	pred_days_to_next	pred_amount	top1_fund
76401	75.46	201.02	BF
76585	98.88	202.00	BF
68696	108.05	204.50	BF
66260	118.77	204.00	BF
13129	125.58	308.72	BF
72336	126.84	202.26	BF
71361	131.97	561.44	SF
79675	132.20	201.25	BF
78578	133.01	201.77	SF
74344	134.83	303.20	BF
20357	135.99	201.25	BF
27789	137.20	200.55	BF
20334	140.38	201.02	BF
24304	141.98	201.50	BF
23116	142.26	132.64	BF
21957	142.41	452.95	BF
40525	145.64	489.60	SF
35698	146.00	593.48	SF

Appeal Performance



Donation Amount by Donor category

