

Credit Card Customer Report

Revenue
57M

CSS
3.19

Total Income
588M

M
31M
F
26M

Q4

Q3

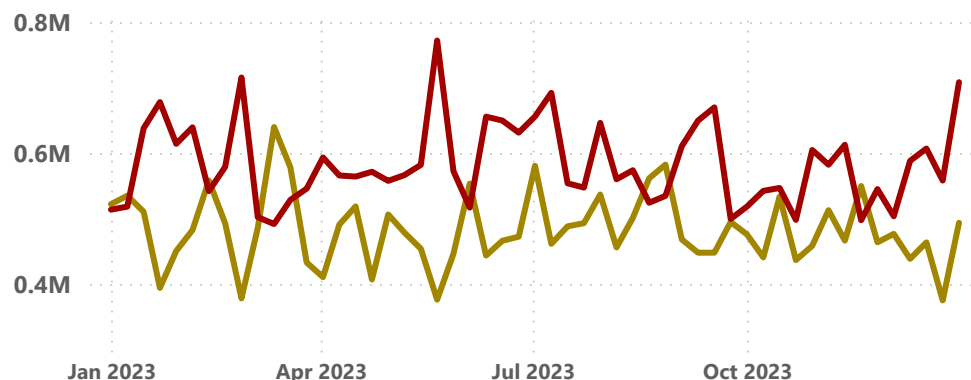
Q2

Q1

Week Filtering

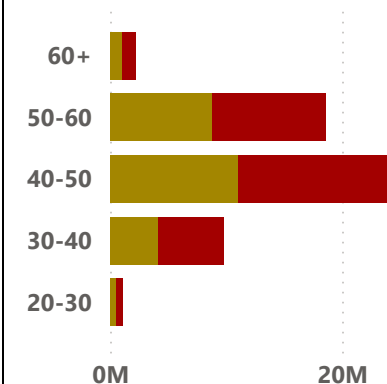
All

Revenue by Week and Gender

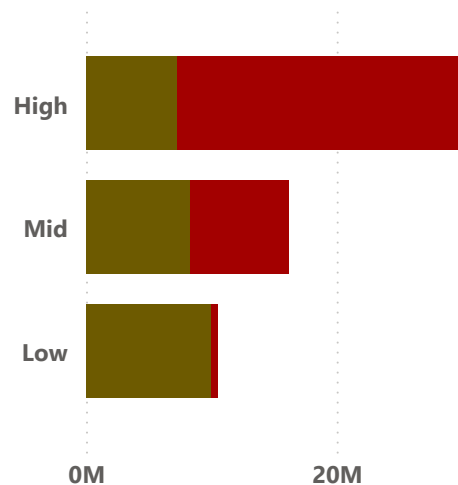


Customer_Job	Sum of Revenue	Sum of Interest_Earned	Sum of Income
Blue-collar	7040606	967751	73516911
Businessman	17697472	2584604	190350431
Govt	8335534	1182231	90834727
Retirees	4617448	641692	49619308
Selfemployed	8542826	1141510	77659931
White-collar	10283124	1464691	105618475
Total	56517011	7982480	587599783

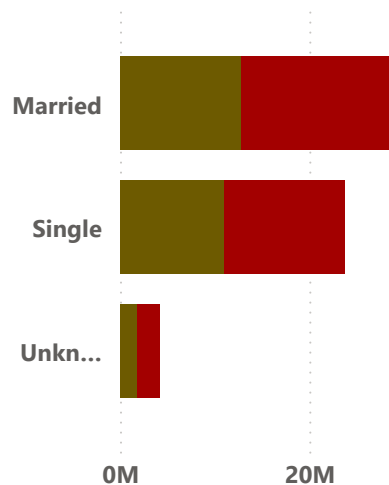
Revenue By Age Group



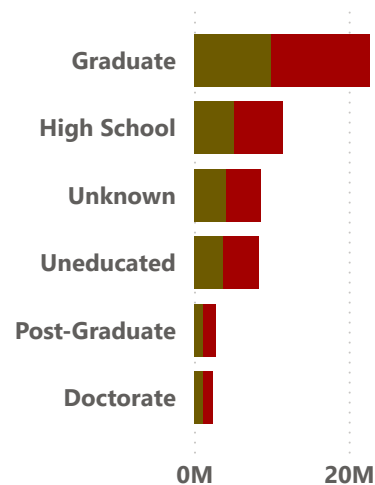
Revenue By Income Group



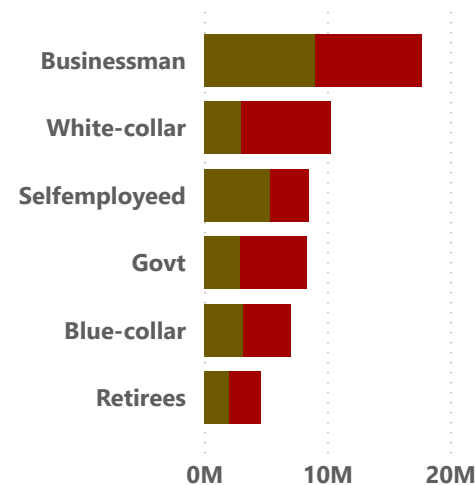
Revenue By Marital Status



Revenue By Education Level



Revenue By Age Group



Revenue By States

