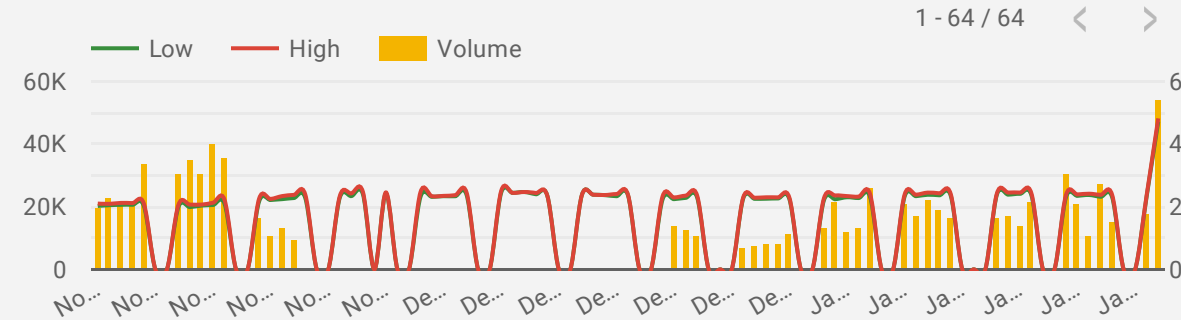


Análise rápida dos dados

	Date ▾	Currency	Close U...	USD-BRL	USD-EUR	USD-CLP	Volume
1.	Feb 1, 2022	USD	\$236.70	R\$ 5.27	0.89 €	\$802.87	27180
2.	Jan 31, 2022	USD	\$235.10	R\$ 5.30	0.89 €	\$800.73	18124
3.	Jan 28, 2022	USD	\$235.90	R\$ 5.37	0.90 €	\$813.38	15328
4.	Jan 27, 2022	USD	\$232.05	R\$ 5.41	0.90 €	\$805.25	27590
5.	Jan 26, 2022	USD	\$238.90	R\$ 5.43	0.89 €	\$803.00	10682
6.	Jan 25, 2022	USD	\$237.90	R\$ 5.44	0.88 €	\$799.96	21335
7.	Jan 24, 2022	USD	\$232.95	R\$ 5.49	0.88 €	\$807.36	30854
8.	Jan 21, 2022	USD	\$237.90	R\$ 5.46	0.88 €	\$798.96	21504



Análise detalhada dos dados

Date	Close	Currency	High	Low	Open	USD-BRL	USD-CLP	USD-EUR	Volume	Volume_USD-B...	Volume_USD-C...	Volume_USD-E...	Close ...
Feb 1, 2022	236.7	USD	240.85	235.75	235.75	5.266196	802.866982	0.887099	27180	143135.2073	21821924.57	24111.35082	
Dec 6, 2021	250.2	USD	250.35	244.5	244.5	5.689197	846.130273	0.886215	26	147.919122	21999.3871	23.04159	
Nov 24, 20...	246.3	USD	247.55	240	240.8	5.6067	814.379719	0.89264	85	476.5695	69222.27612	75.8744	
Dec 8, 2021	244.75	USD	246.75	246.75	246.75	5.5331	839.502622	0.881495	4	22.1324	3358.010488	3.52598	
Jan 19, 20...	244.45	USD	245	238.35	238.4	5.4387	809.010211	0.881595	17077	92876.6799	13815467.37	15054.99782	
Dec 3, 2021	244.05	USD	244.75	237.15	238.2	5.651404	841.060396	0.883904	0	0	0	0	
Dec 7, 2021	243.9	USD	244	244	244	5.612799	839.98015	0.88708	4	22.451196	3359.9206	3.54832	
Nov 26, 20...	243.85	USD	245.45	242.15	242.2	5.609704	832.050396	0.883504	48	269.265792	39938.41901	42.408192	
Jan 20, 20...	243.65	USD	245	241	245	5.419596	802.759401	0.883896	14338	77706.16745	11509964.29	12673.30085	
Nov 23, 20...	242.55	USD	242.4	233.75	233.85	5.572098	813.697294	0.889401	85	473.62833	69164.26999	75.599085	
Jan 12, 20...	240.85	USD	244.9	238	238.25	5.5347	823.420108	0.874105	22286	123346.3242	18350740.53	19480.30403	

Análise Pismo

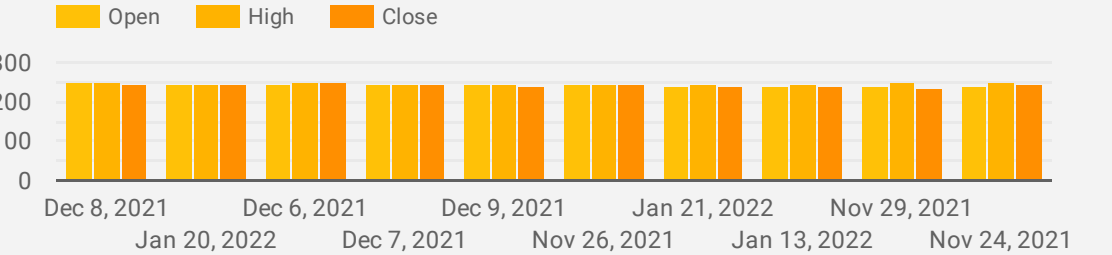
Varoles em USD

Médias entre a
data selecionada

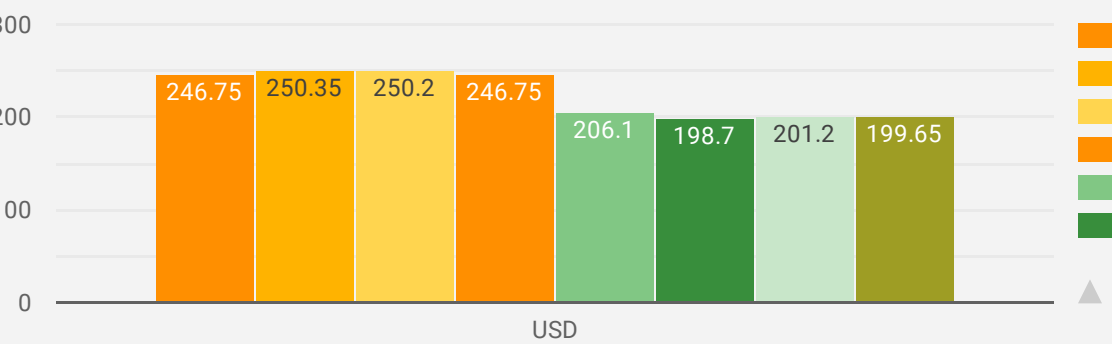
Nov 1, 2021 - Feb 1, 2022

Volume	Low	Open	High	Close
13.2K	228.0	230.4	233.6	231.0
↓ -0.9%	↑ 20.8%	↑ 20.6%	↑ 20.5%	↑ 20.8%

Valores AVG no período



Valores no período



Valores mínimos e máximos dentro da data escolhida, comparados com o ano anterior:

USD-BRL Max

R\$ 5.00

↓ -12.8%

USD-BRL Min

R\$ 4.60

↓ -13.9%

USD-EUR Max

0.95 €

↑ 12.0%

USD-EUR Min

0.91 €

↑ 9.8%

USD-CLP Max

\$858.01

↑ 18.9%

USD-CLP Min

\$779.03

↑ 11.9%

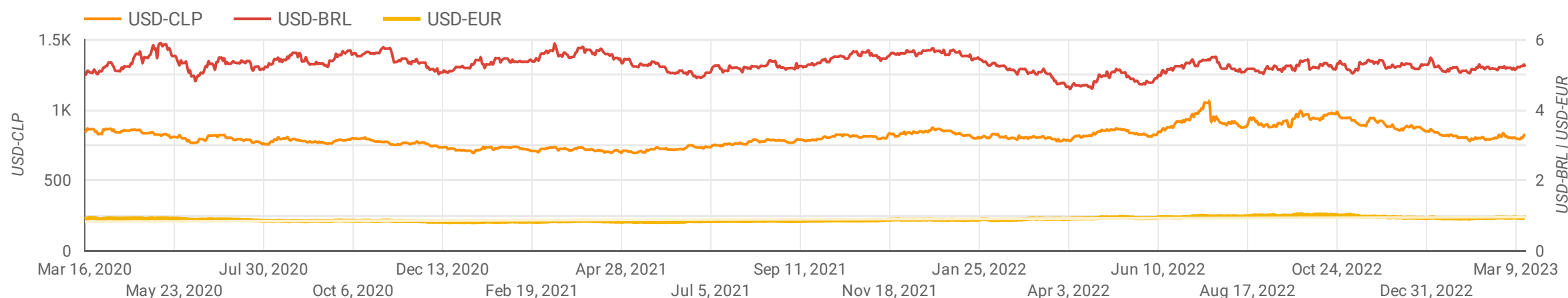


Tabela com descritivo entre a data selecionada:

Data ▾	USD-BRL	% dif. em rel. ao max	USD-EUR	% dif. em rel. ao max	USD-CLP	% dif. em rel. ao max
Apr 29, 2022	R\$ 4.97	-0.53%	0.95 €	-0.40%	\$852.51	-0.64%
Apr 28, 2022	R\$ 4.94	-1.20%	0.95 €	0.00%	\$858.01	0.00%
Apr 27, 2022	R\$ 4.97	-0.68%	0.95 €	-0.49%	\$846.95	-1.29%
Apr 26, 2022	R\$ 5.00	0.00%	0.94 €	-1.32%	\$846.91	-1.29%
Apr 25, 2022	R\$ 4.88	-2.43%	0.93 €	-1.97%	\$844.91	-1.53%
Apr 24, 2022	R\$ 4.80	-4.05%	0.93 €	-2.85%	\$837.25	-2.42%
Apr 23, 2022	R\$ 4.80	-4.01%	0.93 €	-2.75%	\$827.08	-3.61%
Apr 22, 2022	R\$ 4.80	-4.05%	0.93 €	-2.75%	\$837.25	-2.42%
Apr 21, 2022	R\$ 4.62	-7.54%	0.92 €	-3.07%	\$824.85	-3.86%
Apr 20, 2022	R\$ 4.62	-7.54%	0.92 €	-3.20%	\$815.43	-4.96%
Apr 19, 2022	R\$ 4.67	-6.66%	0.93 €	-2.70%	\$819.80	-4.45%