

Instalasi dan konfigurasi Zscaler


1. Download aplikasi Zscaler

Berikut link untuk mendownload aplikasi Zscaler (for Windows OS)


https://drive.google.com/file/d/1LNySb8VLuJP0deF7Wf9jRMM8mTVIx_NE/view?usp=drive_link

2. Install aplikasi Zscaler

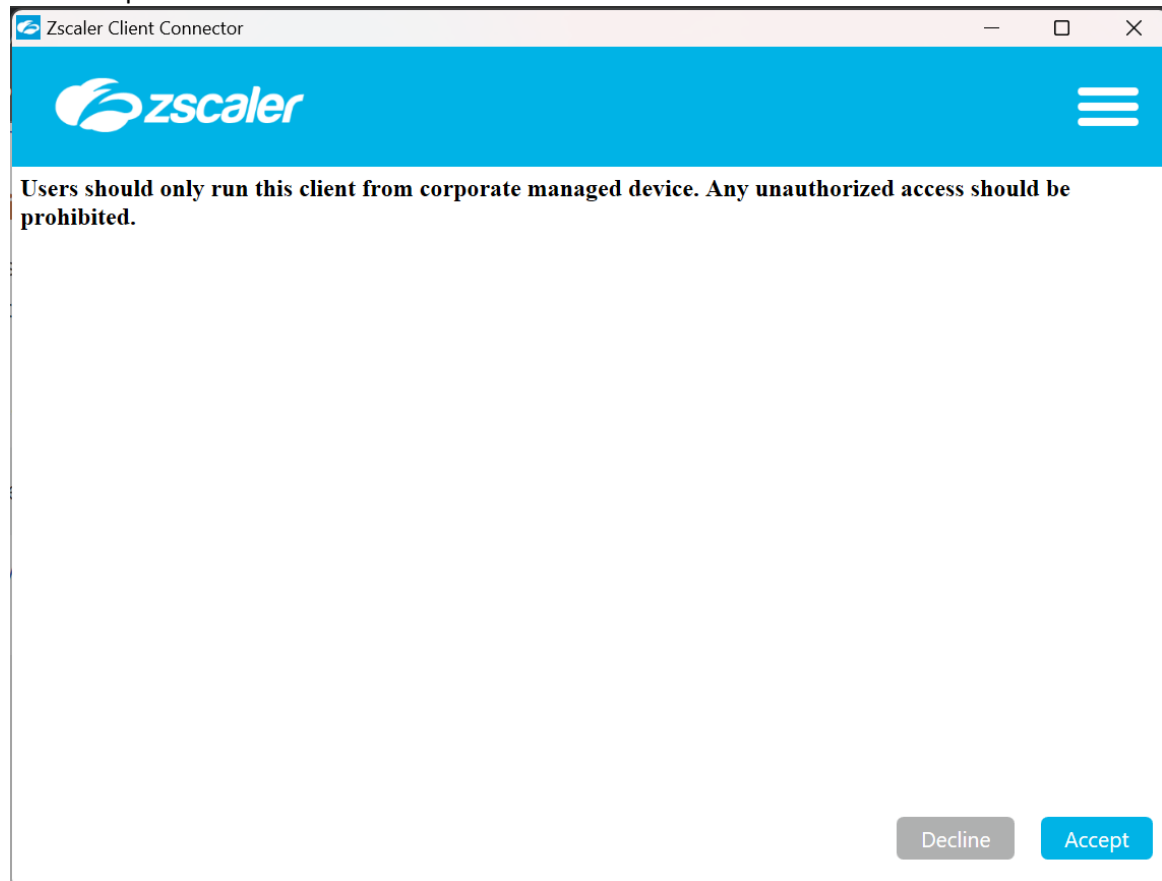
Jalankan (double klik) installer Zscaler berikut

 Zscaler-windows-3.7.1.53-installer-x64.msi

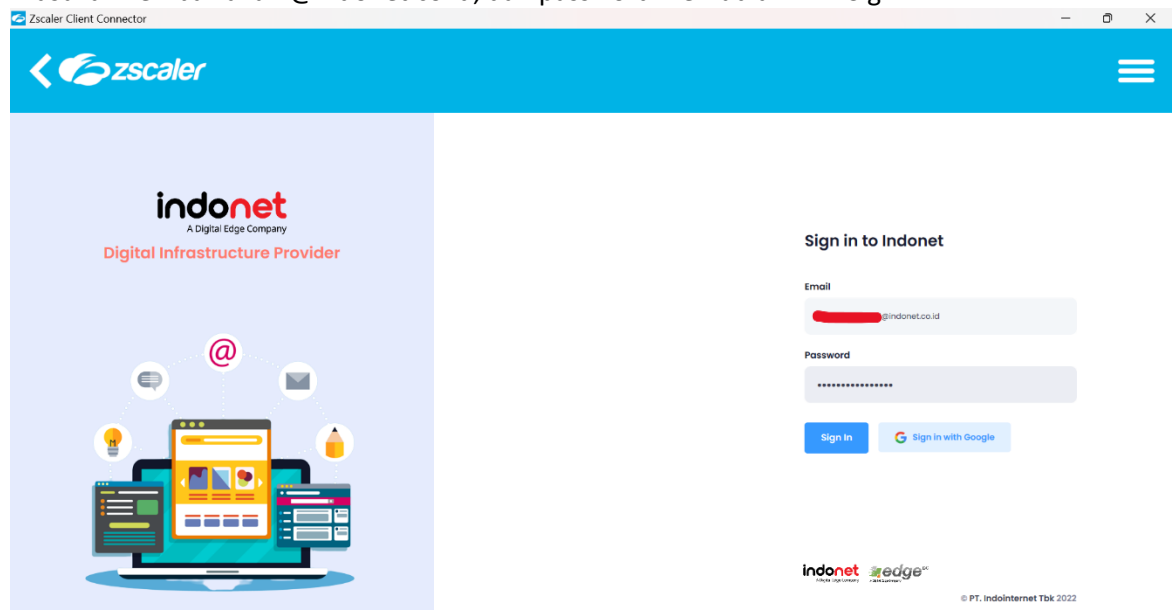
3. Masukkan akun @indonet.co.id, kemudian klik "Login"



Klik "Accept"





Masukan kembali akun @indonet.co.id, dan password. Kemudian klik 'Sign In'




Masukan kode autentikasi OTP

Zscaler Client Connector

indonet
A Digital Edge Company
Digital Infrastructure Provider






Input OTP Indonet


OTP


Pastikan "Service Status" Zscaler dalam kondisi "ON". Jika ada kendala koneksi/restart koneksi, klik "TURN OFF" kemudian klik "Continue"

Zscaler Client Connector



 

 Private Access

 Notifications

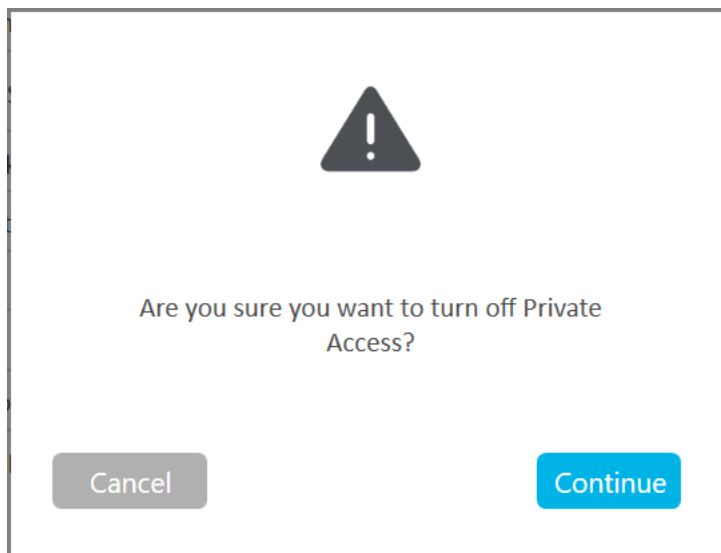
 More

Connectivity



Username	 @indonet.co.id
Service Status	ON  TURN OFF
Network Type	Off-Trusted Network
Authentication Status	Authenticated
Broker	167.103.94.233
Client	10.9.0.57
Time Connected	Mon, Oct 7 2024 01:49:58 PM
Protocol	TLS


Statistics

Total Packets Sent	0 bytes
Total Packets Received	0 bytes




Klik "TURN ON" untuk mengaktifkan kembali koneksi Zscaler






Private Access




Notifications



More


Connectivity


Username	[REDACTED]@indonet.co.id
Service Status	OFF  TURN ON
Network Type	Off-Trusted Network
Authentication Status	...
Broker	...
Client	...
Time Connected	...
Protocol	...


Statistics


Total Packets Sent	...
Total Packets Received	...


Selalu memperbaharui aplikasi Zscaler dengan klik “Update App” dan “Update Policy”






Private Access


Notifications


More

Settings

Show notifications in system tray

☒

Show Private Access reauthentication notifications

☒

[Advanced Settings](#)

Troubleshoot

[Start Packet Capture](#)

[Export Logs](#)

[Restart Service](#)

[Repair App](#)

[Clear Logs](#)

Log Mode

Debug

About

App Version: 4.0.0.80

[Update App](#)

App Policy: Default

[Update Policy](#)

[License Agreement](#)