

# HR ANALYTICS DASHBOARD

Human Resources

Research &  
Development

Sales

Count of Employee

1470

Attrition

237

Attrition Rate

16.1%

Avg Age

37

Avg Salary

6.5K

Avg Years

7.0

Attrition by Gender

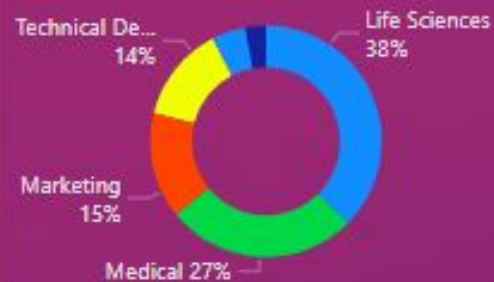
Male

140

Female

79

Attrition by Education



Attrition by Age



JobRole

	1	2	3	4	Total
Sales Representative	7	10	9	7	33
Sales Executive	16	9	18	14	57
Research Scientist	13	10	15	9	47
Research Director	0	1	1	0	2
Manufacturing Director	2	2	4	2	10
Manager	1	2	1	1	5
Laboratory Technician	20	8	21	13	62
Human Resources	5	2	3	2	12
Healthcare Representative	2	2	1	4	9
Total	66	46	73	52	237

Attrition by Salary Slab



Attrition by Years at Company



Attrition by Job Role



# HR ANALYTICS DASHBOARD

Human Resources

Research & Development

Sales

Count of Employee

63

Attrition

12

Attrition Rate

19.0%

Avg Age

38

Avg Salary

6.7K

Avg Years

7.2

Attrition by Gender

Female

6

Male

5

Attrition by Education




Attrition by Age



JobRole	1	2	3	4	Total
Manager	0	0	0	0	0
Human Resources	5	2	3	2	12
Total	5	2	3	2	12

Attrition by Salary Slab



Attrition by Years at Company



Attrition by Job Role



# HR ANALYTICS DASHBOARD

Human Resources

Research & Development

Sales

Count of Employee

961

Attrition

133

Attrition Rate

13.8%

Avg Age

37

Avg Salary

6.3K

Avg Years

6.9

Attrition by Gender

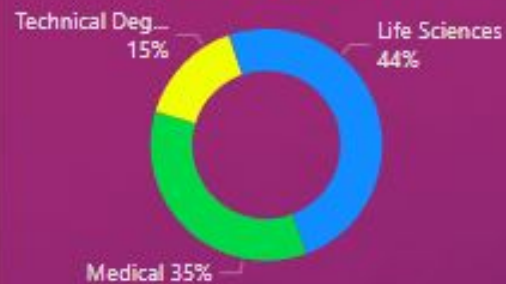
Male

88

Female

38

Attrition by Education



Attrition by Age



JobRole	1	2	3	4	Total
Research Scientist	13	10	15	9	47
Research Director	0	1	1	0	2
Manufacturing Director	2	2	4	2	10
Manager	1	1	1	0	3
Laboratory Technician	20	8	21	13	62
Healthcare Representative	2	2	1	4	9
Total	38	24	43	28	133

Attrition by Salary Slab



Attrition by Years at Company



Attrition by Job Role





# HR ANALYTICS DASHBOARD

Human Resources

Research & Development

Sales

Count of Employee

446

Attrition

92

Attrition Rate

20.6%

Avg Age

37

Avg Salary

7.0K

Avg Years

7.3

Attrition by Gender

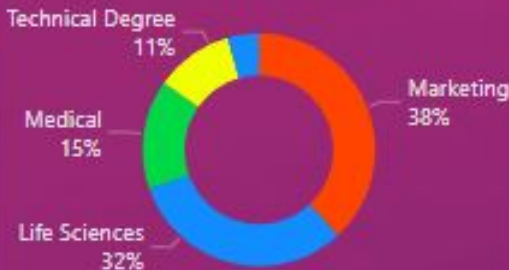
Male

47

Female

35

Attrition by Education



Attrition by Age



JobRole

	1	2	3	4	Total
Sales Representative	7	10	9	7	33
Sales Executive	16	9	18	14	57
Manager	0	1	0	1	2
Total	23	20	27	22	92

Attrition by Salary Slab



Attrition by Years at Company



Attrition by Job Role

