



MANUAL APPLICATION USER GUIDE

Introduction

Culinary Cravings is an app that offers food articles from our selected countries, known for their popular cuisines worldwide. Below are the features users can access:

- Today's Most Viewed Article; refresh daily.
- Popular categories; categorized according to countries
- Collection of Most Liked Articles; variety of articles to choose from.
- Article list
- Donation; provide more content and support us
- User Page

Compatibility

Culinary Cravings is a user-friendly app and is an app that is compatible with all mobile devices. Below is a brief list of compatible devices.

- Android phones
- Android tablets
- iPhone
- iPad

Help

For any enquiries, concerns, or issues regarding the app, you may resolve it by contacting the Culinary Cravings's support team.

- supportteam.culinarycravings@email.com
- 603-123-456

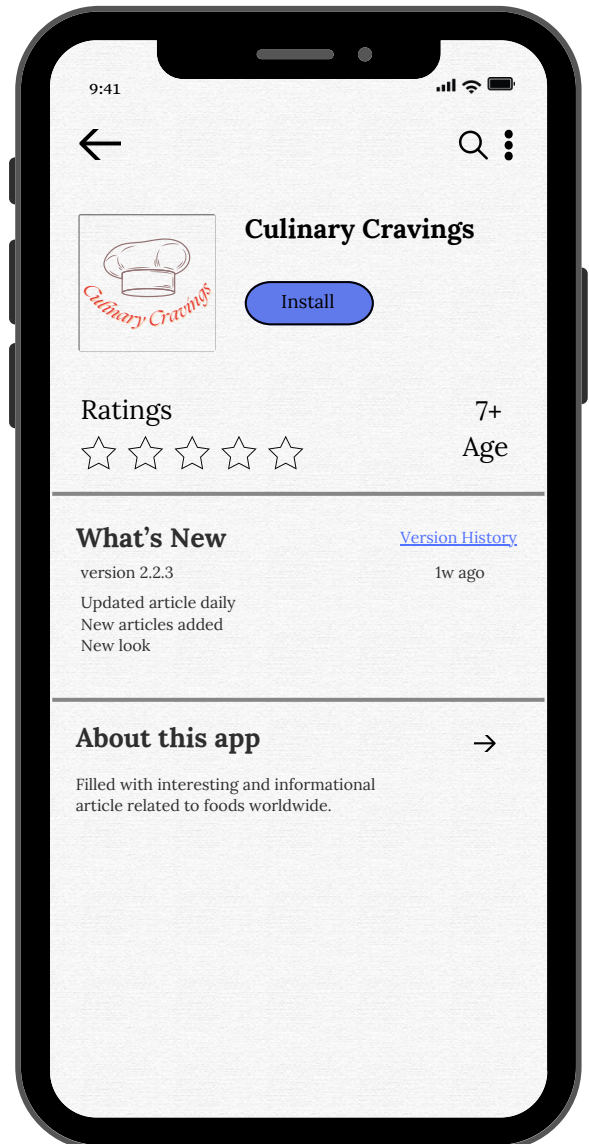
Installation

For Apple devices:

Go to App Store. Search Culinary Cravings. Install the application.

For Android devices:

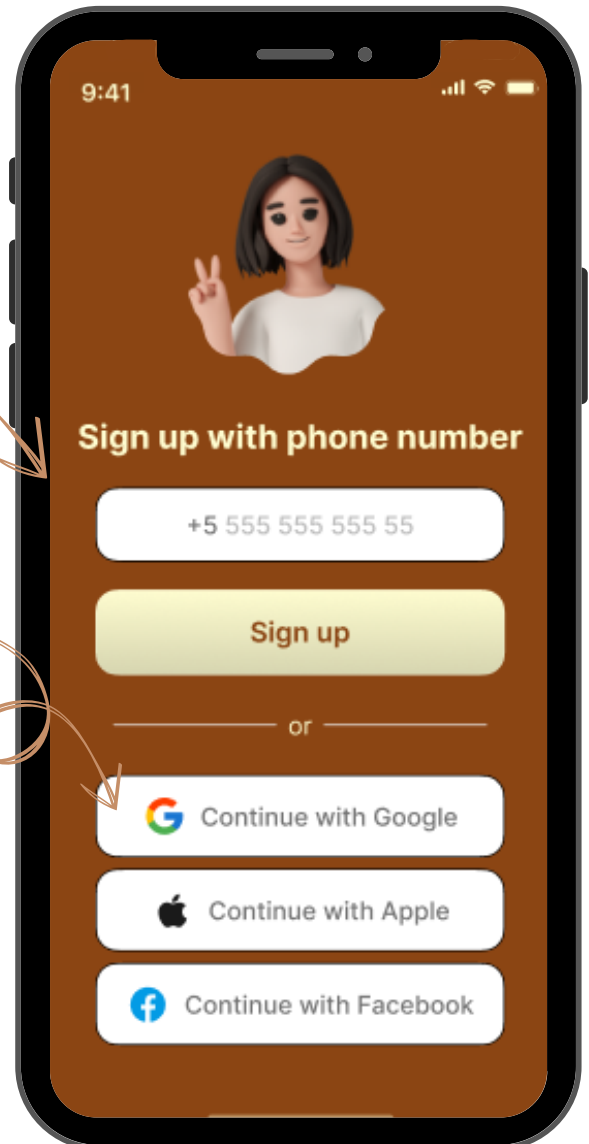
Go to Google Play Store. Search Culinary Cravings. Install the application.



Signing Up

You can sign up using your phone number.

You can also choose to sign up using Google acc, Apple acc, or Facebook acc.





Home Page

A search bar can be found at the very top.



In the “Home Page” screen, there will be the directory (Home Page, Article Categories, Donation, User Page) at the bottom of the screen.

Home Page

The first feature in the “Home Page” screen is the “Today’s Most Viewed Article”. The article will refresh daily so the user can read new article everyday.

Next, there’s article sorted according to countries. Some of the countries are Italy, Japan, and India.

Lastly, there’s the “Most Liked Articles” section where the most viewed and most favourite articles can be found.



If you press “See all”, you will be directed to the “Article Categories” page.



Article Categories

You can also choose the country in the “Article Categories” page where you can see all the choices of country you can choose.



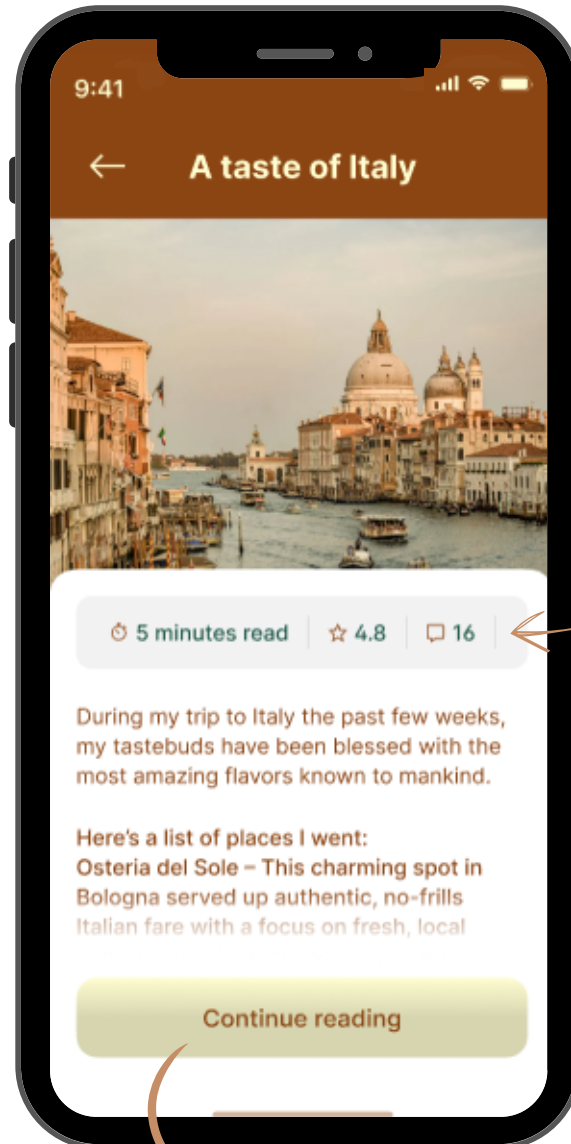


Article List

Articles related to the country chosen from the category; food experience, foods to try, etc..



Article Page



Duration take to read the article, rating, comments.

Press continue reading to read more about the article.

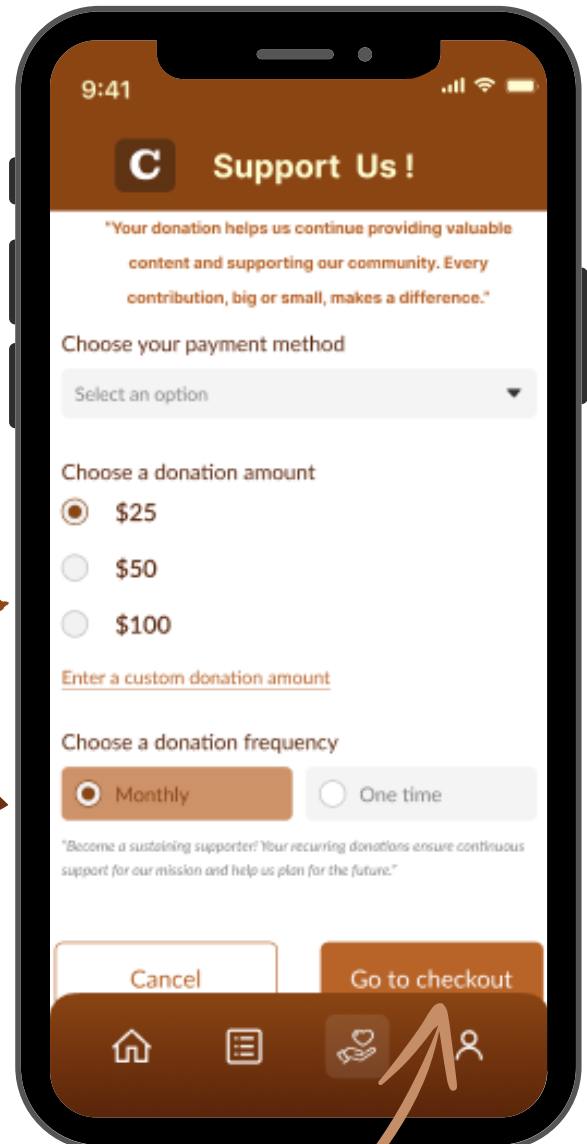


Donation Page

Choose your option of payment method.

Next, choose the amount of donation you would like to donate.

After that, choose how frequent you would like to donate.



Lastly, press checkout to confirm.



User Page

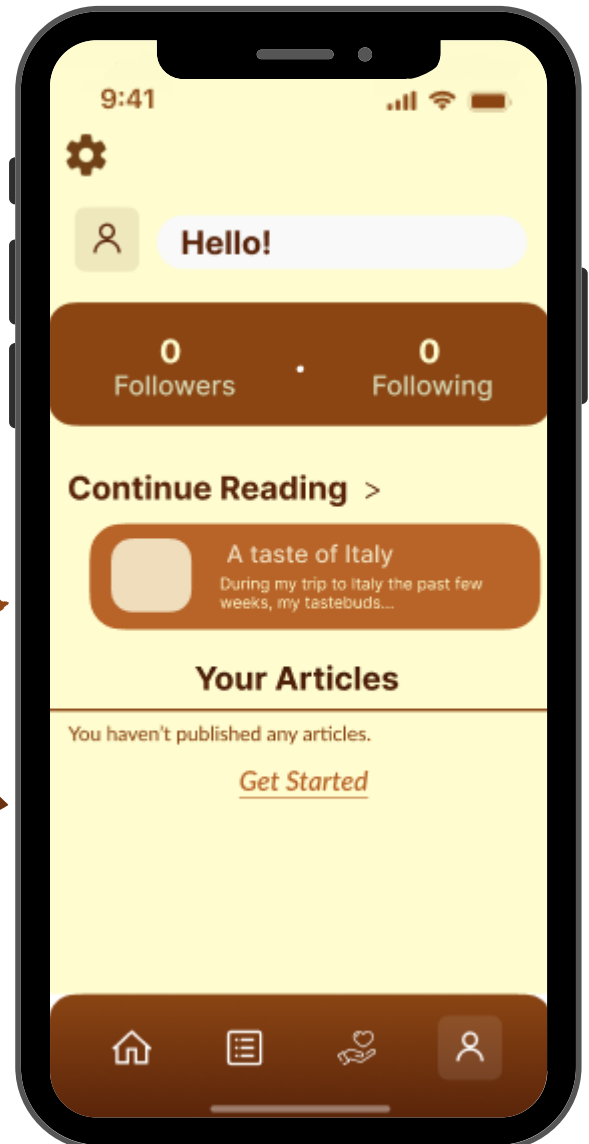
You can track your followers and who you followed.



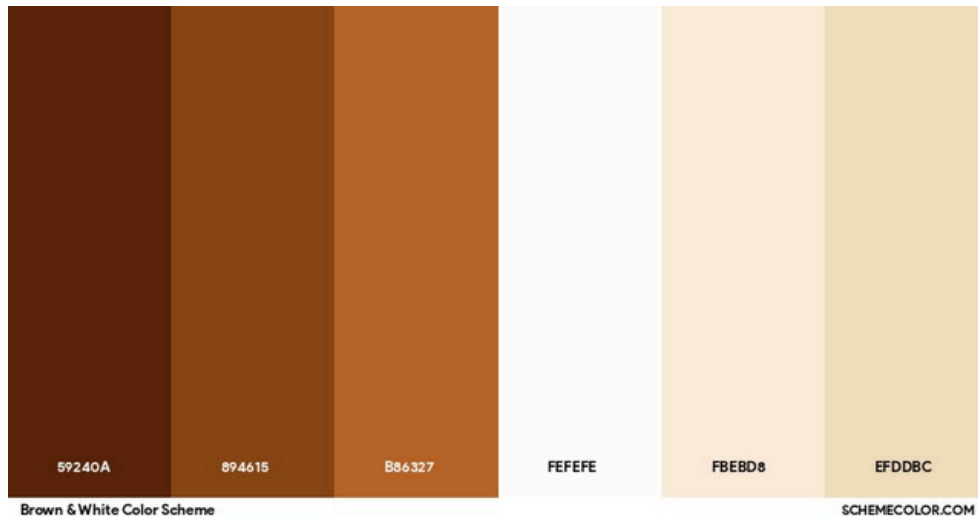
You can find articles you didn't finish reading here.



You can publish your article here. Press "Get Started" to start writing your own article. You can find all your published articles here.



Visual Elements



Colour scheme: combination of warm and neutral tone



Logo: chef hat and curved text