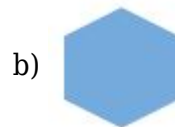


Skill: Visual ::Worksheet Number :34

1 -

The shapes are put one behind the other. Identify the shape in the SECOND position from the front



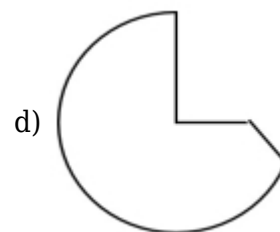
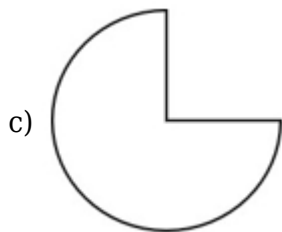
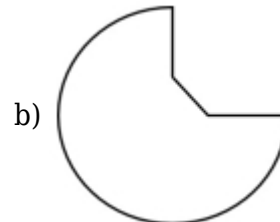
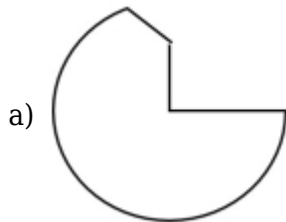
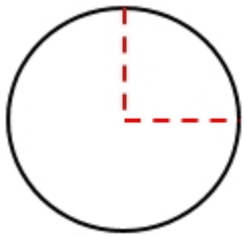
2 - The image given below is part of which English letter?



- a) C
c) D

- b) O
d) Q

3 - Which image will you get when the piece of paper shown is cut along the red dotted line?



4 -

Given below is a figure on the left with a pattern. Which of the four images on the right can be formed by rotating the pattern image given on the left?



1

2

3

4

a)

1

c)

3

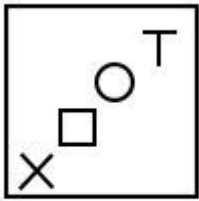
b)

2

d)

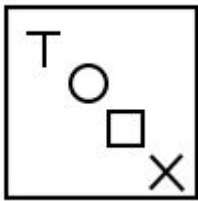
4

5 - Find the image which is similar to given image X

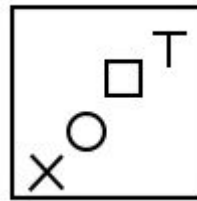


X.

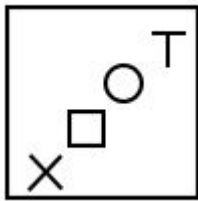
a)



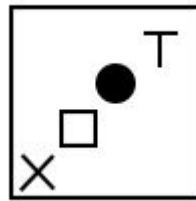
b)



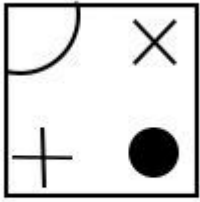
c)



d)

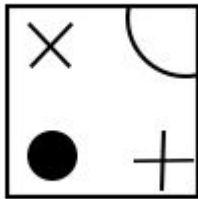


6 - Find the image which is similar to given image X

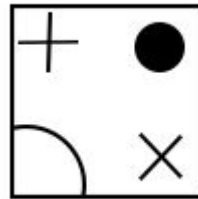


X.

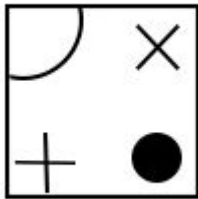
a)



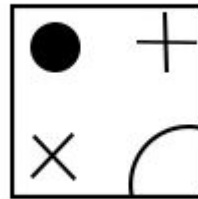
b)



c)



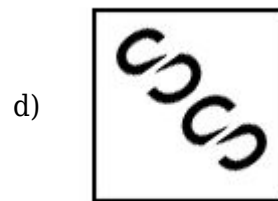
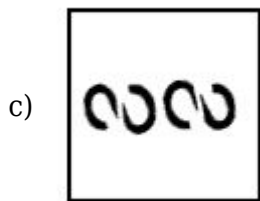
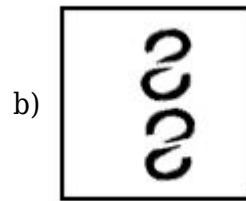

d)



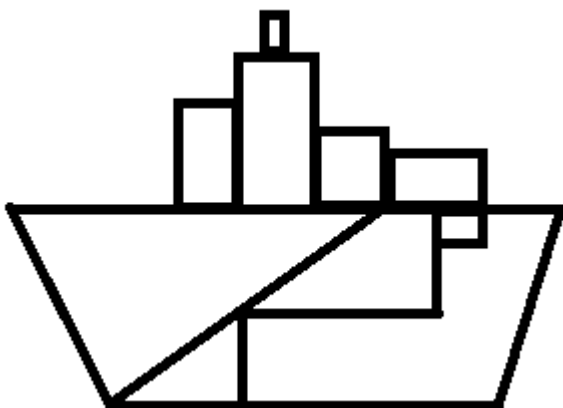
7 - Find the image which is similar to given image X



X.



Directions for Questions from 8 to 8: Based on the figure given below, answer the questions that follow.



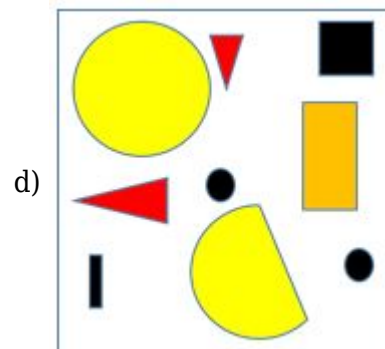
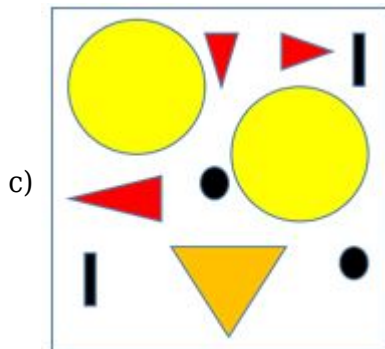
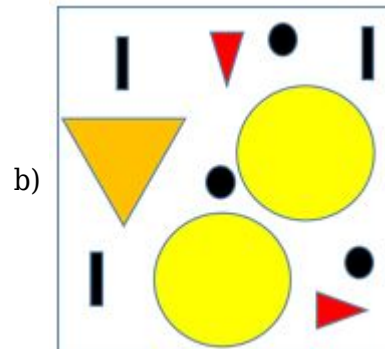
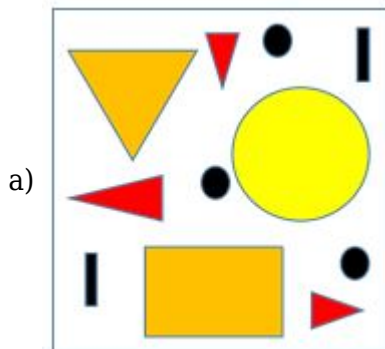

8 - How many rectangles are there in the given figure?

For the purpose of this question please consider all squares also as rectangles

- | | |
|------|------|
| a) 4 | b) 5 |
| c) 6 | d) 7 |

9 -

Which set of shapes should be used to make the IMAGE BELOW?



10 - Each girl has one pizza along with one coke for lunch. How many more pizzas and cokes must they order for lunch?



- a) 2 pizzas, 1 coke
- c) 3 pizza and 1 coke

- b) 2 pizza only
- d) 1 coke