

Crypto Market Overview & Performance comparison Dashboard

3

Total Coins Tracked

31.17bn

Average Daily Volume...

106.87K

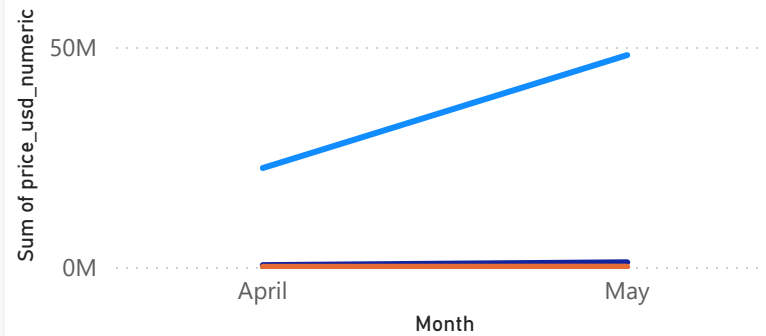
Max Price (30d)

solana

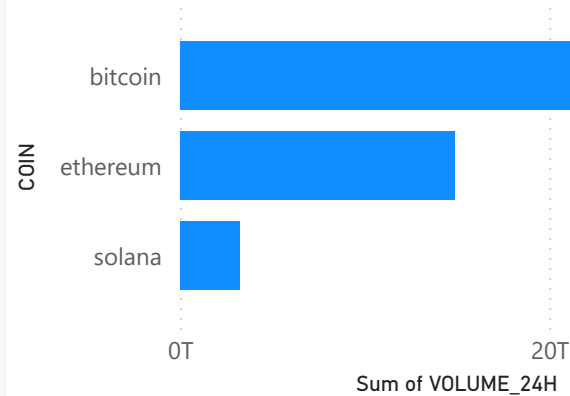
Lowest Market Cap Coin

Total Price Movement by Coin (Monthly)

COIN ● bitcoin ● ethereum ● solana

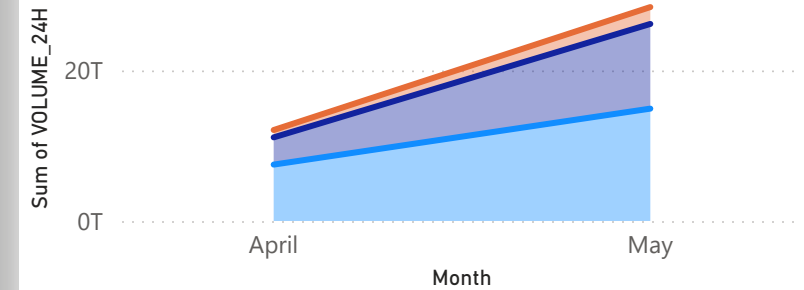


Total 24h Trading Volume by Coin



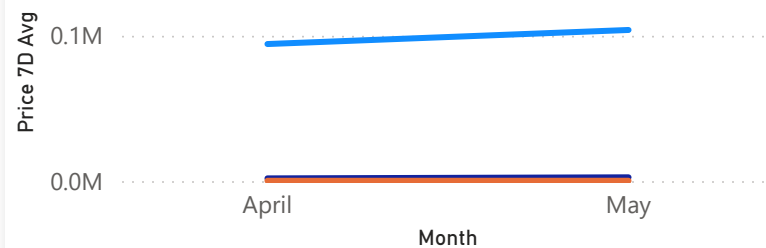
Monthly Entry Count of 24h Volume Records per Coin

COIN ● bitcoin ● ethereum ● solana

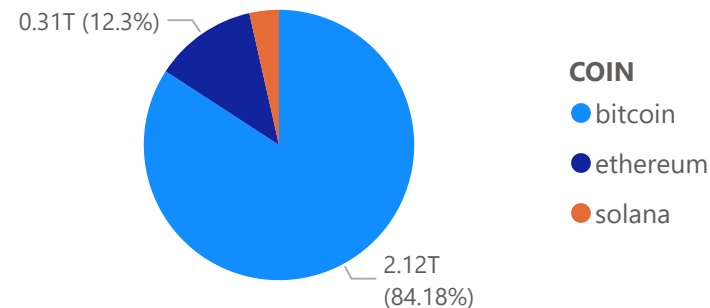


7-Day Average Price Trend by Coin

COIN ● bitcoin ● ethereum ● solana



Current Market Capitalization Distribution



Relative Contribution of Each Coin to Daily Volume Entries by Month

COIN ● bitcoin ● ethereum ● solana

