

Credit Card Transaction Dashboard

Revenue

57M

Total Transaction Amt

46M

Total Interest Paid

8M

Total Transaction Count

667K

Q4

Q3

Q2

Q1

Week_Start_Date

All

Gold

Silver

Blue

Platinum

F

M

Low

Med...

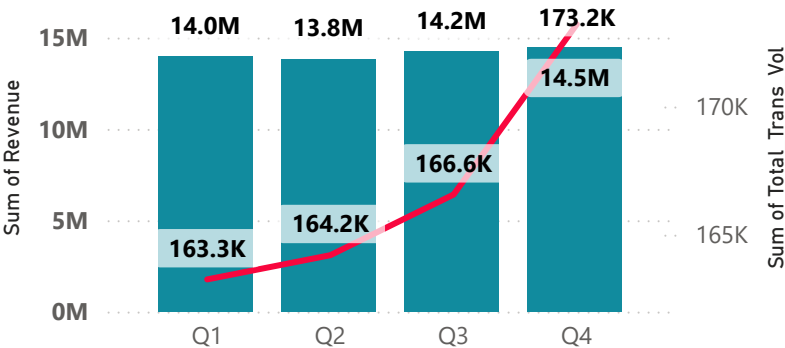
High

AgeGroup

All

QTR Revenue & Trans Count

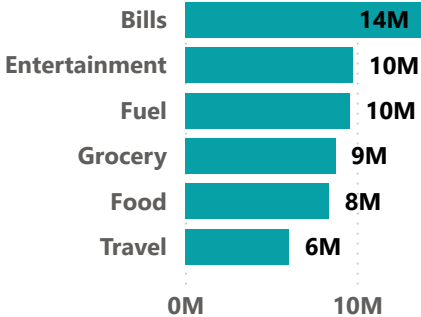
Sum of Revenue Sum of Total_Trans_Vol



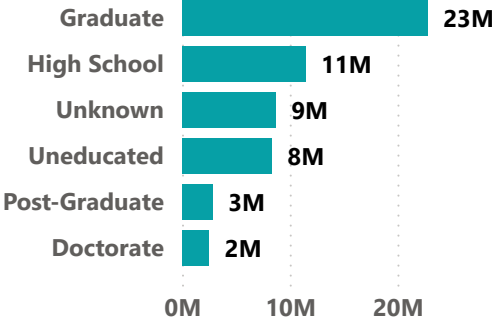
Card_Category Sum of Revenue Sum of Total_Trans_Amt Sum of Interest_Earned

Platinum	1135608	953314	161629
Gold	2533682	2091362	384755
Silver	5659109	4647596	821923
Blue	47188612	37840749	6614173
Total	56517011	45533021	7982480

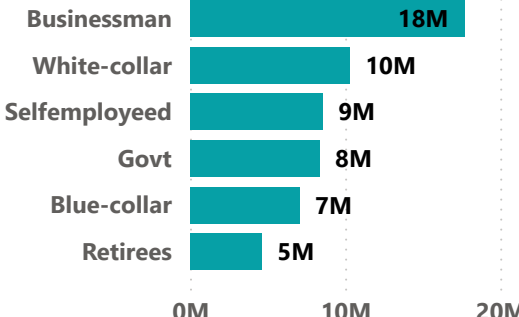
Revenue by Exp Type



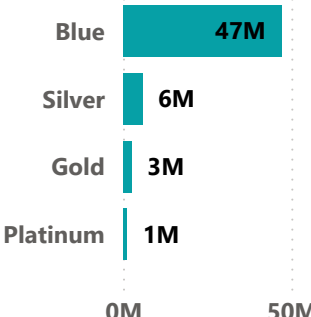
Revenue by Education



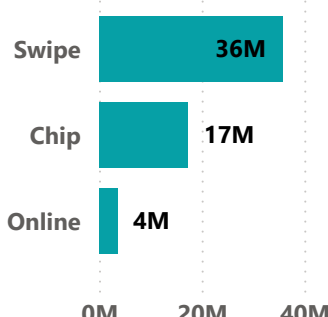
Revenue by Job



Revenue by Job



Revenue by Job



Credit Card Customer Dashboard

Revenue

57M

Total Transaction Amt

46M

Income

588M

CSS

3.19

Q4

Q3

Q2

Q1

Week_Start_Date

All

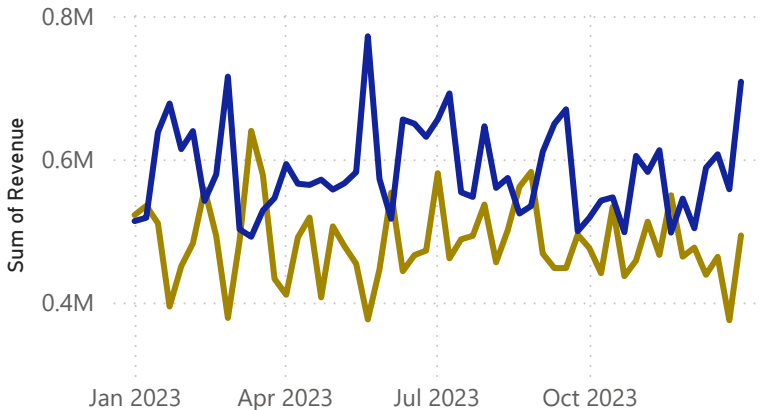
Gold

Silver

Blue

Platinum

Revenue Month on Month by Gender



Customer_Job	Sum of Revenue	Sum of Interest_Earned	Sum of Income
Businessman	17697472	2584604	190350431
White-collar	10283124	1464691	105618475
Govt	8335534	1182231	90834727
Selfemployed	8542826	1141510	77659931
Blue-collar	7040606	967751	73516911
Retirees	4617448	641692	49619308
Total	56517011	7982480	587599783

M

31M

F

26M

Swipe

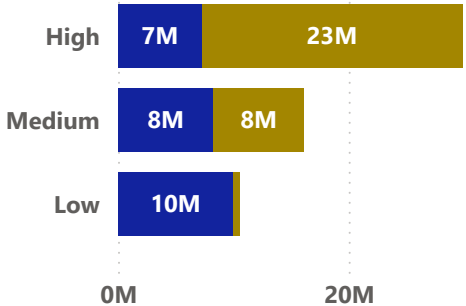
Online

Chip

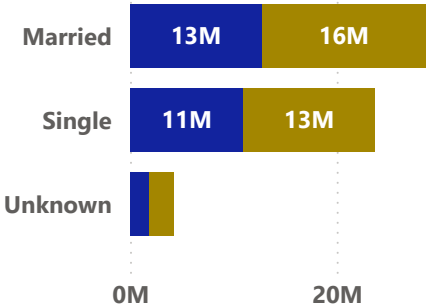
AgeGroup

All

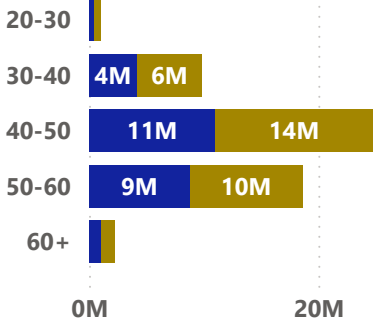
Revenue by Income



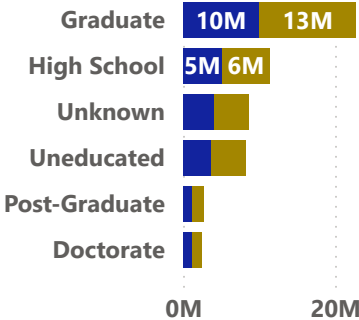
Revenue by Marital Status



Reve by Age Group with Gender



Revenue by Education



Revenue by Top 5 States

