



Overall



Vehicle Type



Revenue



Cancellation



Ratings

Date

7/1/2024



7/30/2024



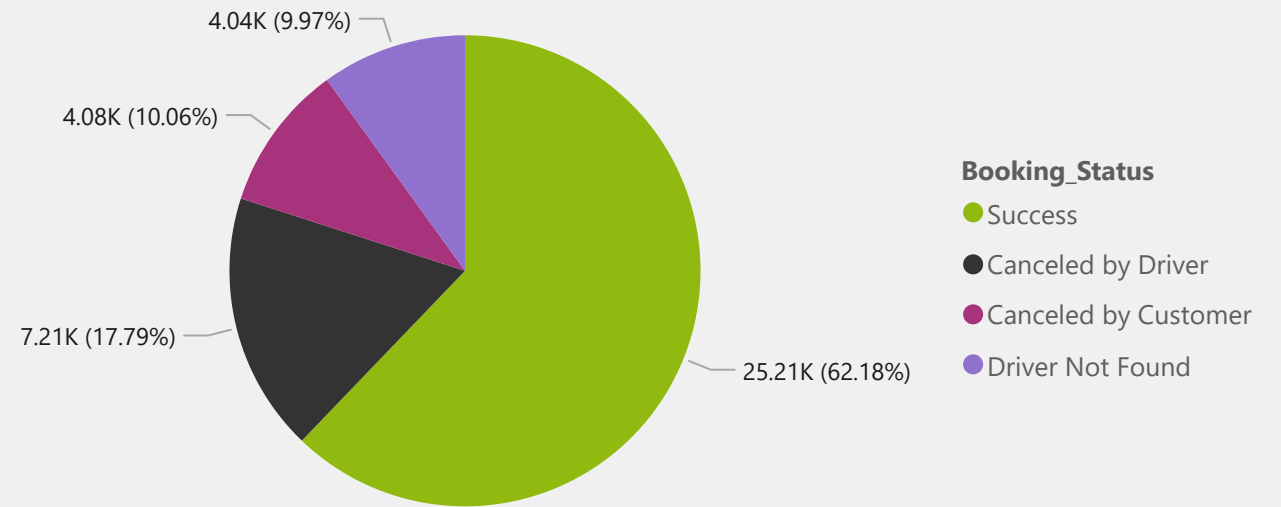
Total Bookings

40539

Total Bookings Value

14M

Booking Status Breakdown



Ride Volume Over Time





Overall



Vehicle Type



Revenue



Cancellation



Ratings

7/1/2024



7/30/2024



Vehicle Type	Total Booking Value	Success Booking Value	Avg. Distance Travelled	Total Distance Travelled
 Prime Sedan	3.28M	2.05M	24.77	91.00K
 Prime SUV	3.17M	1.95M	25.04	89.69K
 Prime Plus	3.11M	1.91M	24.90	86.44K
 Mini	3.08M	1.91M	24.94	87.42K
 Auto	3.13M	1.97M	10.01	35.92K
 Bike	3.20M	2.00M	25.20	93.32K
 E-Bike	3.21M	1.97M	25.12	92.58K



Overall



Vehicle Type



Revenue

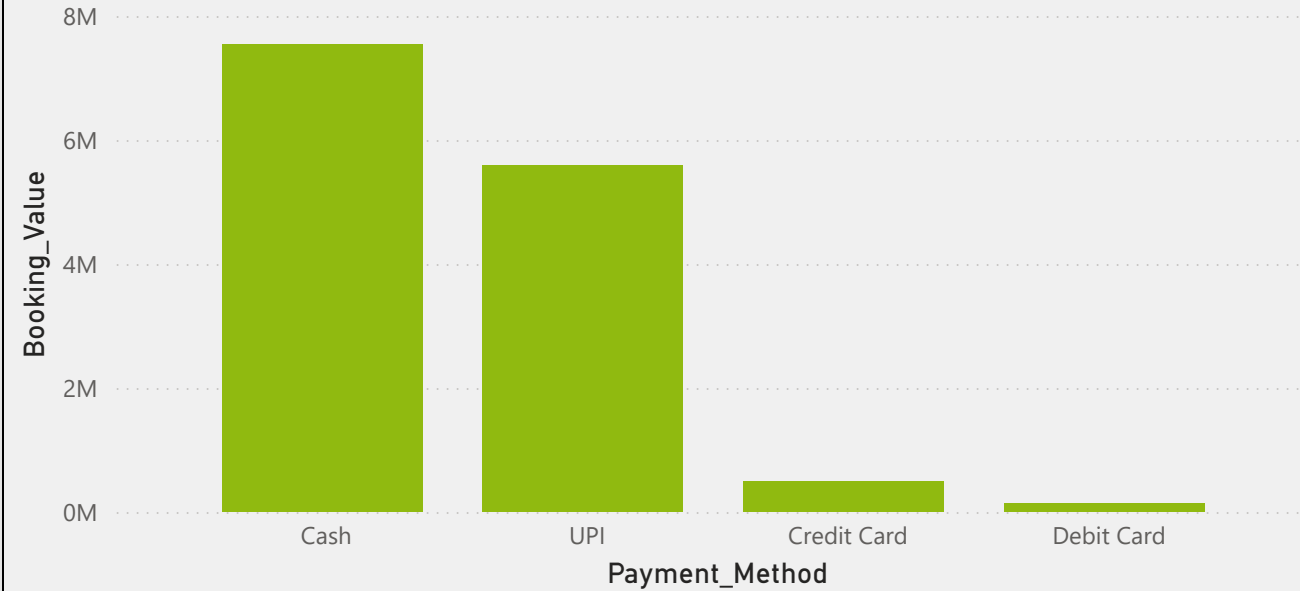


Cancellation



Ratings

Revenue by Payment_Method



Date

7/1/2024



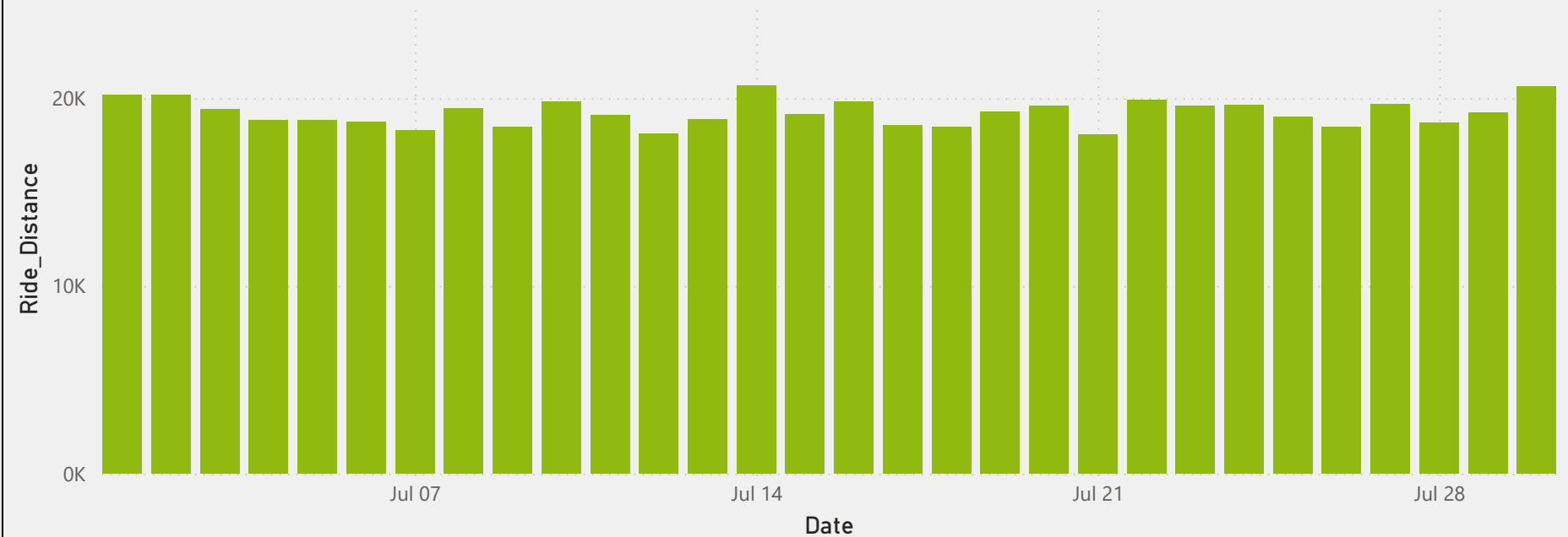
7/30/2024



Top 5 Customers

Customer_ID	Sum of Booking_Value
CID159493	3748
CID219102	3783
CID688426	3760
CID792698	4457
CID836942	3757
Total	19505

Revenue by Payment_Method





Overall



Vehicle Type



Revenue



Cancellation



Ratings

Date

7/1/2024



7/30/2024



Total Bookings

40539

Success Bookings

25207

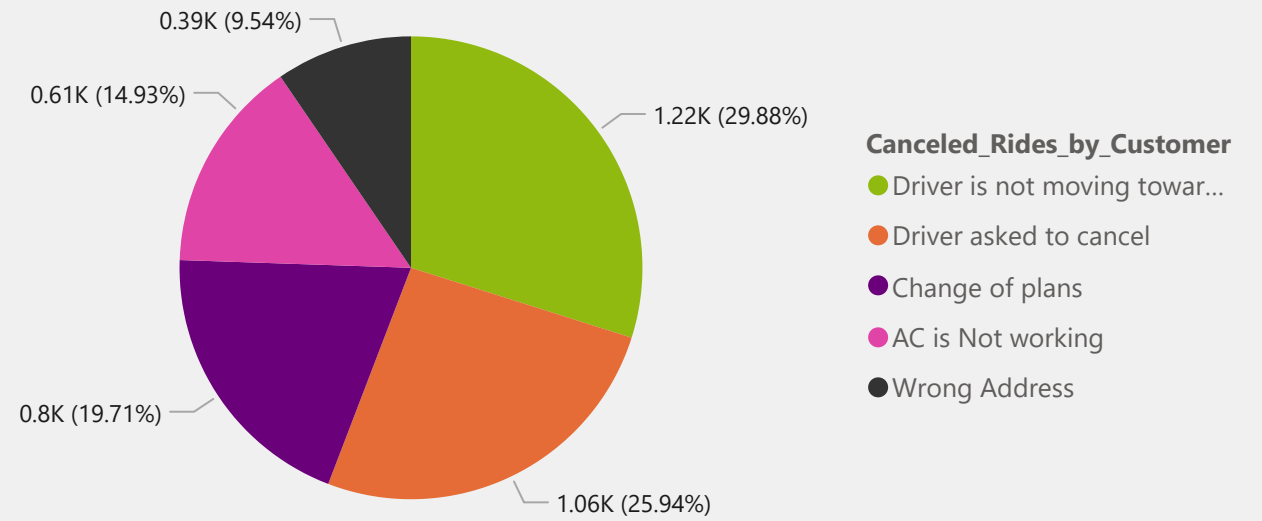
Cancelled Bookings

11291

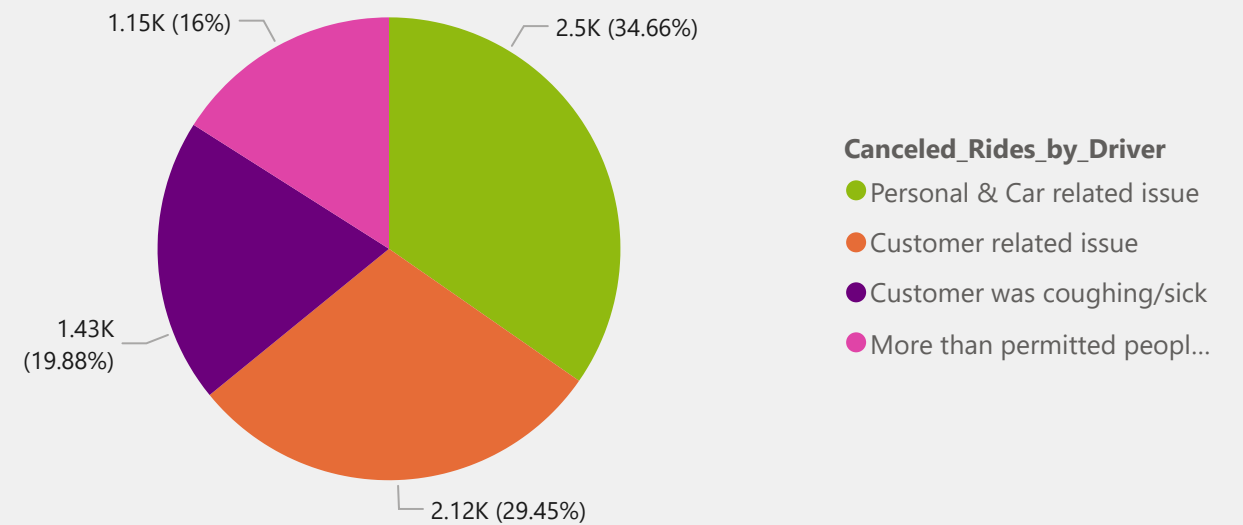
Cancellation Rate

28%

Cancelled Rides by Customers



Cancelled Rides by Drivers





Overall



Vehicle Type



Revenue



Cancellation



Ratings

Driver Ratings

Prime Sedan	Prime SUV	Prime Plus	Mini	Auto	Bike	E-Bike
3.99	4.01	4.01	3.98	3.98	3.98	4.02

Customer Ratings

Prime Sedan	Prime SUV	Prime Plus	Mini	Auto	Bike	E-Bike
3.99	3.99	4.00	4.01	4.00	3.97	3.99