

HR Analytics Dashboard

Count of Employee

1470

Avg Age

37

Avg Salary

6.50K

Avg Working Year

7

Count of Attrition

237

Attrition Rate

16%

Filter By Gender

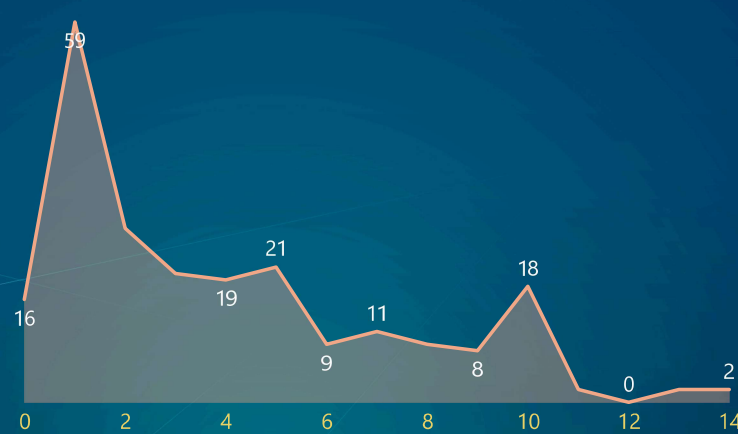
Gender

- ☐ Female
- ☐ Male

Attrition By Job Role

JobRole	1	2	3	4	Total
Healthcare Representative	2	2	1	4	9
Human Resources	5	2	3	2	12
Laboratory Technician	20	8	21	13	62
Manager	1	2	1	1	5
Manufacturing Director	2	2	4	2	10
Research Director	0	1	1	0	2
Research Scientist	13	10	15	9	47
Sales Executive	16	9	18	14	57
Sales Representative	7	10	9	7	33
Total	66	46	73	52	237

Attrition By YearsAtCompany

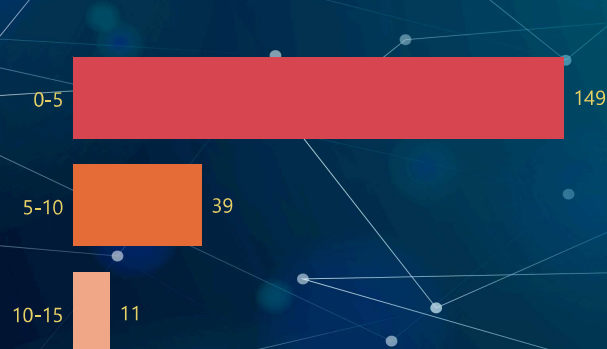


Filter By EducationField

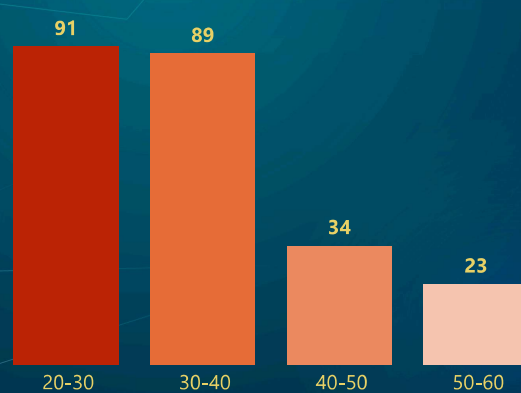
EducationField, JobRole

- ☐ Select all
- ✓ ☐ Human Resources
- ✓ ☐ Life Sciences
- ✓ ☐ Marketing
- ✓ ☐ Medical
- ✓ ☐ Other
- ✓ ☐ Technical Degree

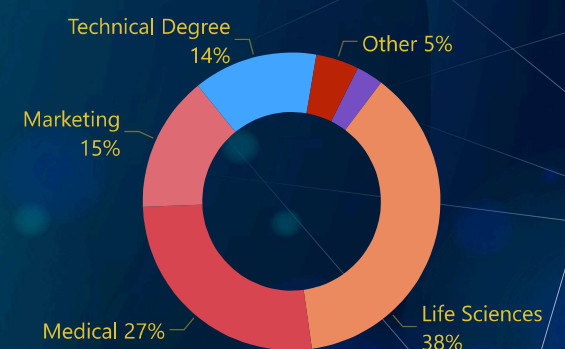
Attrition By Salary



Attrition By Age Group



Attrition By Education



Choose File

HR Analytics...hboard.pbix