

Credit Card Transaction Report

Revenue

55M

Trans_Amt

44.52M

Amount

8M

Count

655.65K

Card_Category	Sum of Revenue	Sum of Total_Trans_Amt	Sum of Interest_Earned
Blue	46139398	36957875	6495888
Silver	5586332	4586746	812081
Gold	2454072	2024078	373784
Platinum	1135608	953314	161629
Total	55315410	44522013	7843382

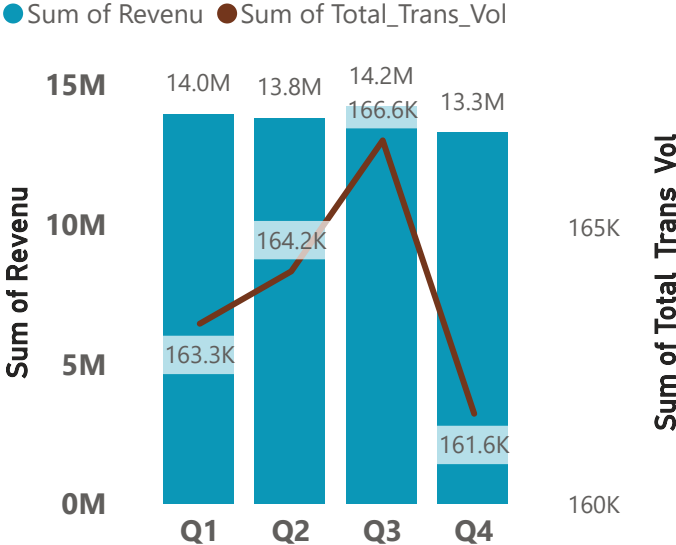
Q4

Q3

Q2

Q1

QTR Revenue and Total Transaction count



Week_Start_Date

All

F

M

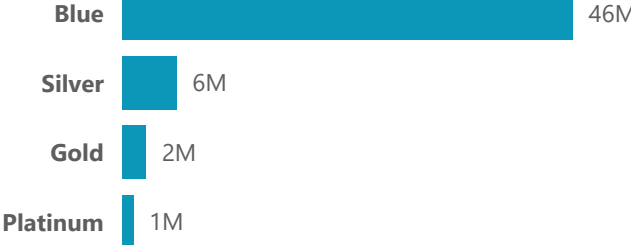
Silver

Blue

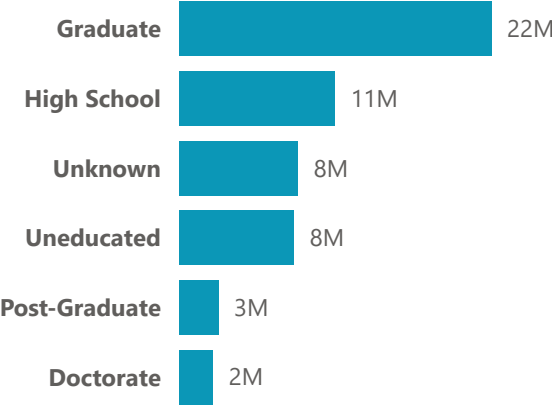
Gold

Platin...

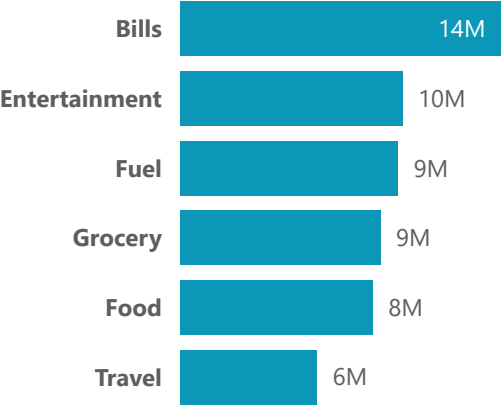
Revenu by Card_Category



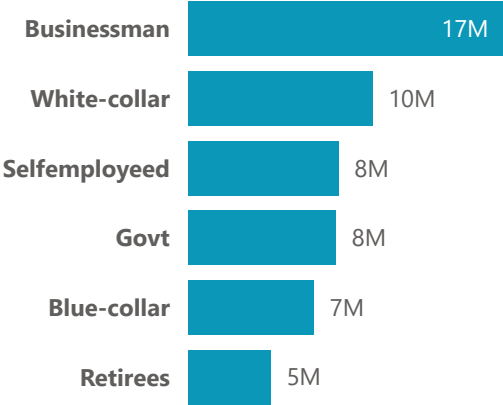
Revenue by Education



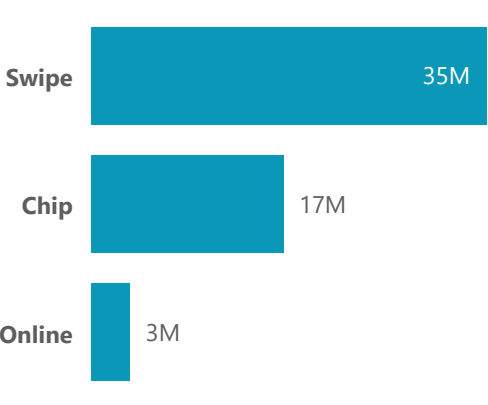
Revenue by Exp_Type



Revenue by Job



Revenu by Use_Chip



Credit Card Customer Report

Q4

Q3

Q2

Q1

Week_Start_Date

All

Revenue

55M

Trans_Amt

44.52M

CSS

3.19

Income

576M

M

30M

F

25M

Swipe

Online

Chip

Silver

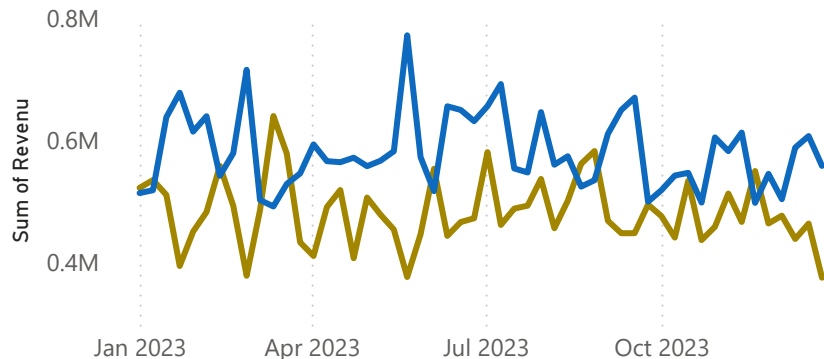
Blue

Gold

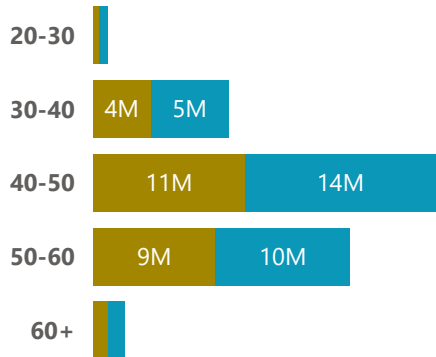
Platinum

Revenu by week

Gender ● F ● M

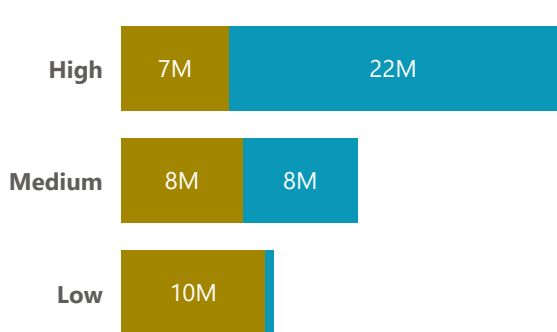


Revenue by Age

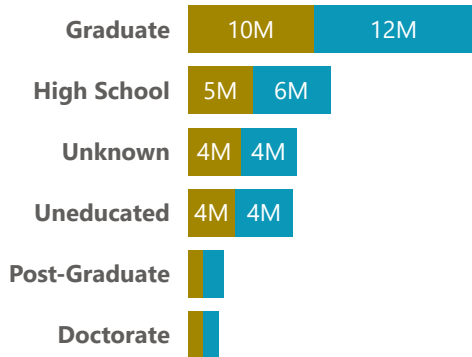


Customer_Job	Sum of Income	Sum of Interest_Earned	Sum of Revenue
Businessman	186959919	2539390	17387832
White-collar	103930055	1441074	10114656
Govt	88773989	1160016	8111701
Selfemployeed	75313288	1119742	8261758
Blue-collar	72262158	952801	6904279
Retirees	48675030	630359	4535184
Total	575914439	7843382	55315410

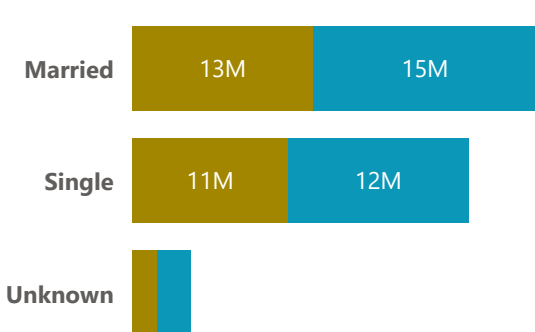
Revenue by Income



Revenue by education



Revenue by Marital Status



Revenue by state

