

HR ANALYTICS DASHBOARD

Human Resources

Research & Development

Sales

COUNT OF EMPLOYEE

1413

ATTRITION

229

ATTRITION RATE

16.2%

AVG. AGE

37

AVG. SALARY

6.5K

AVG. WORKING YEARS

7.0

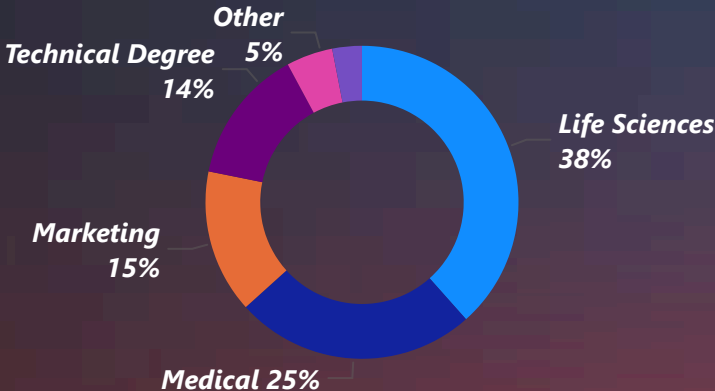
Male

135

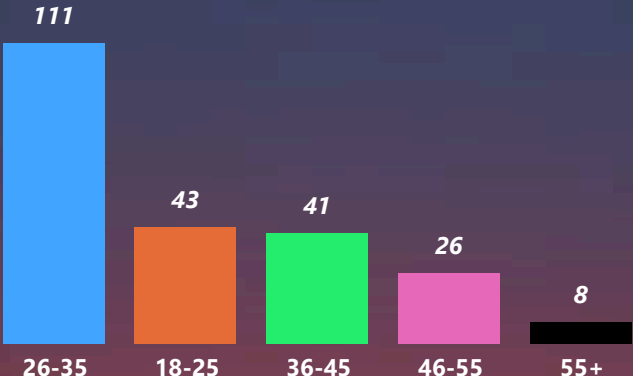
Female

75

Attrition By Education



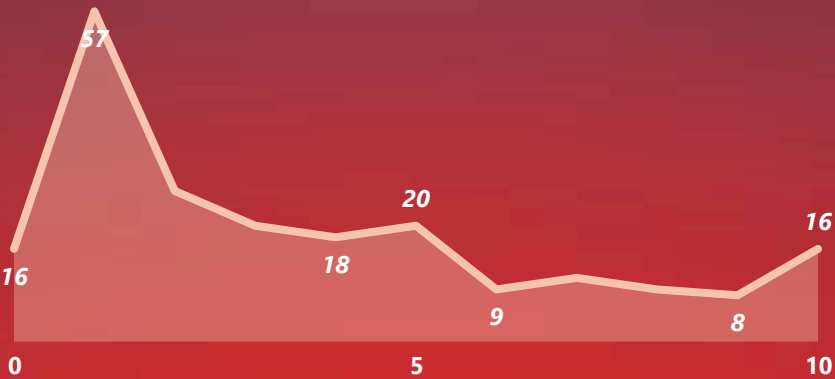
Attrition By Age



Attrition By Salary Slab



Attrition By Working Years At Company



Attrition By Job Role



JobRole	1	2	3	4	Total
Sales Representative	7	10	9	7	33
Sales Executive	16	9	18	12	55
Research Scientist	11	10	14	9	44
Research Director	0	1	1	0	2
Manufacturing Director	2	2	3	2	9
Manager	1	2	1	1	5
Laboratory Technician	18	8	21	13	60
Human Resources	5	2	3	2	12
Healthcare Representative	2	2	1	4	9
Total	62	46	71	50	229