



Overall



Vehicle
Type



Revenue



Cancellation



Ratings

DATE

05-07-2024



23-07-2024



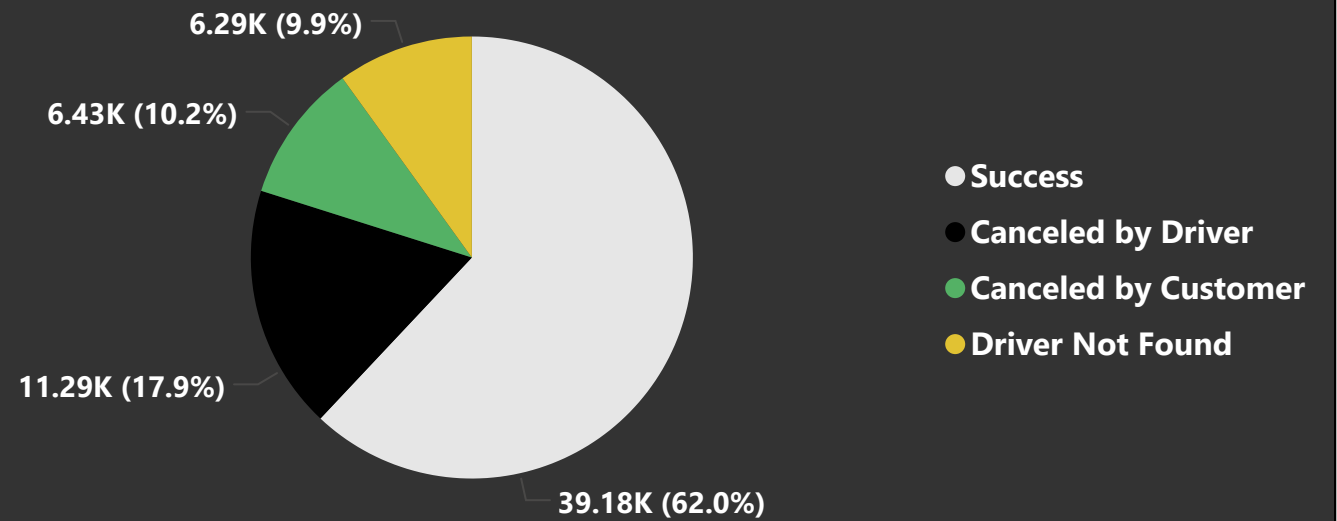
Total Booking

63186

Total Booking Value

21M

Booking Status Breakdown



Ride Volume Over Time





Overall



Vehicle
Type



Revenue



Cancellation



Ratings

DATE

01
July...

02
July...

03
July...

04
July...

05
July...

06
July...

07
July...

08
July...

09
July...

10
July...

11
July...

12
July...

13
July...

14
July...

15
July...



Vehicle Type	Total Booking Value	Success Booking Value	Avg. Distance Travelled	Total Distance Travelled
 Prime Sedan	8.30M	5.22M	25.01	235K
 Prime SUV	7.93M	4.88M	24.88	224K
 Prime Plus	8.05M	5.02M	25.03	227K
 Mini	7.99M	4.89M	24.98	226K
 Auto	8.09M	5.05M	10.04	92K
 Bike	7.99M	4.97M	24.93	228K
 E-Bike	8.18M	5.05M	25.15	231K



Overall



Vehicle
Type



Revenue

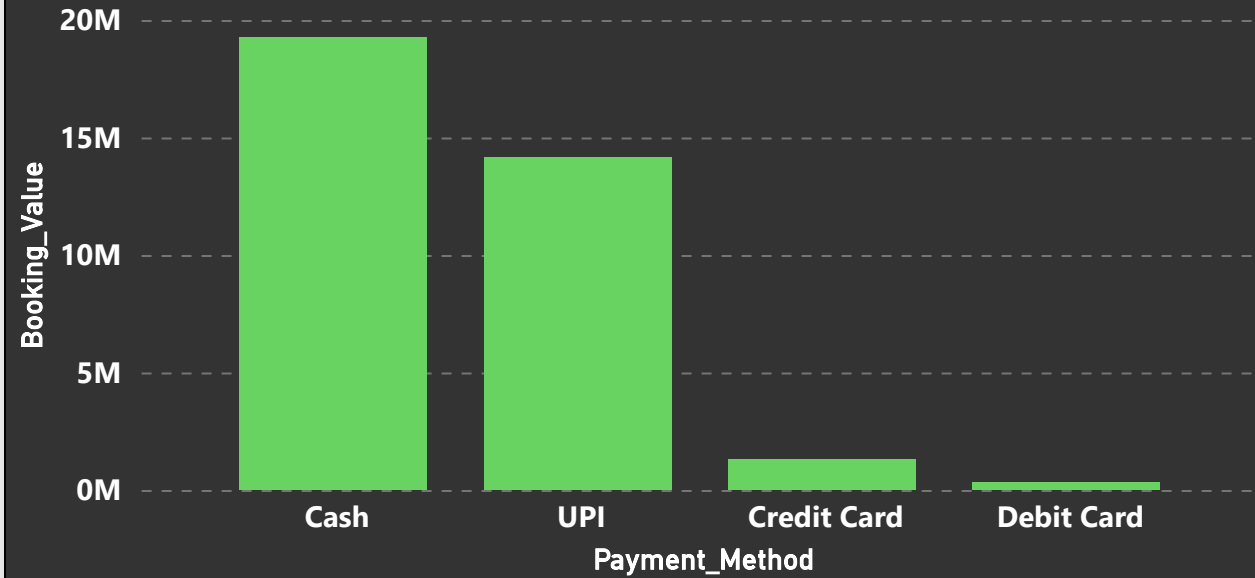


Cancellation



Ratings

Revenue by Payment Method



DATE

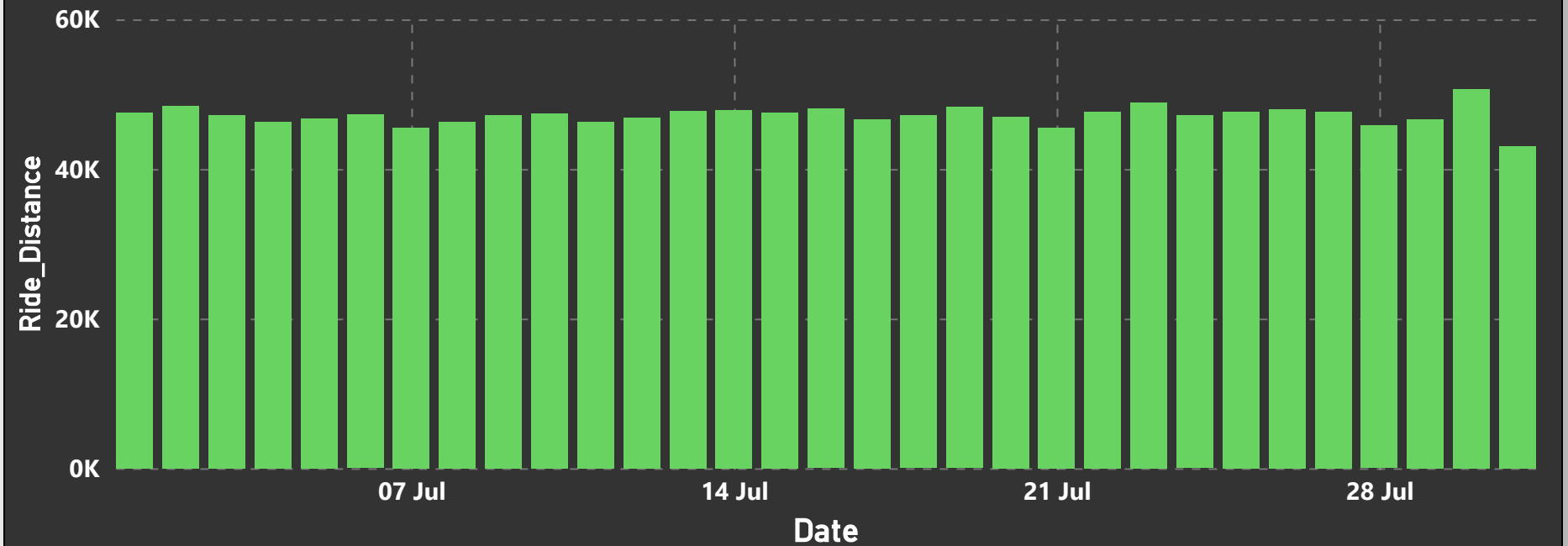
01-07-2024

31-07-2024

TOP 5 CUSTOMERS

Customer_ID	Sum of Booking_Value
CID308763	6281
CID353074	6110
CID734557	6177
CID785112	8025
CID836942	6019
Total	32612

Revenue by Payment Method





Overall



Vehicle
Type



Revenue



Cancellation



Ratings

DATE

01-07-2024



31-07-2024



Total Booking

103024

Succeeding Booking

63967

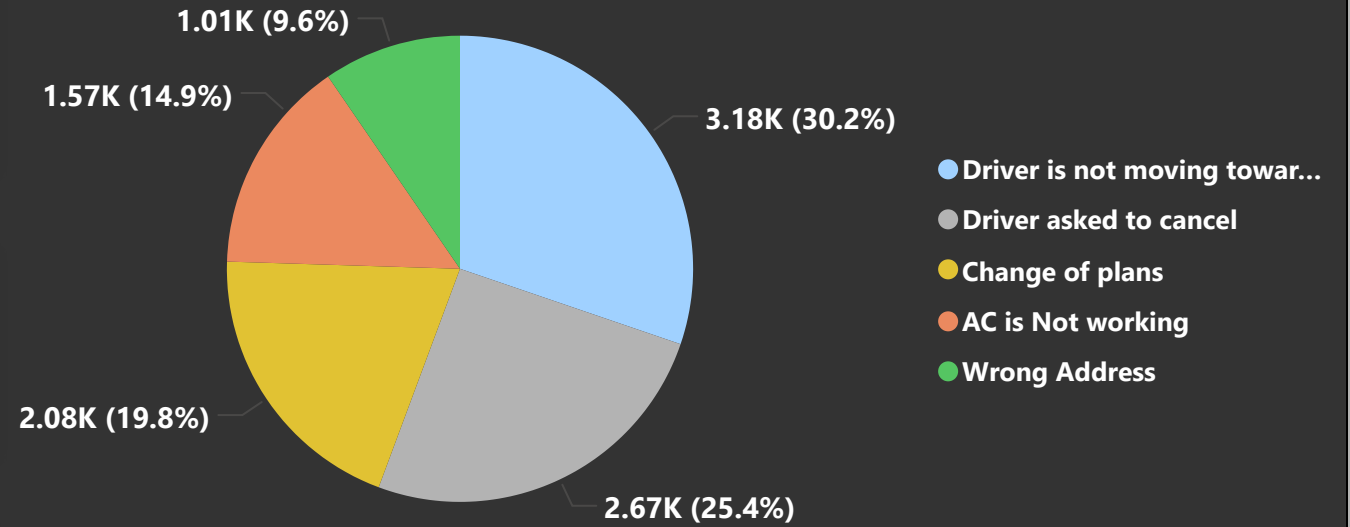
Cancelled Booking

28933

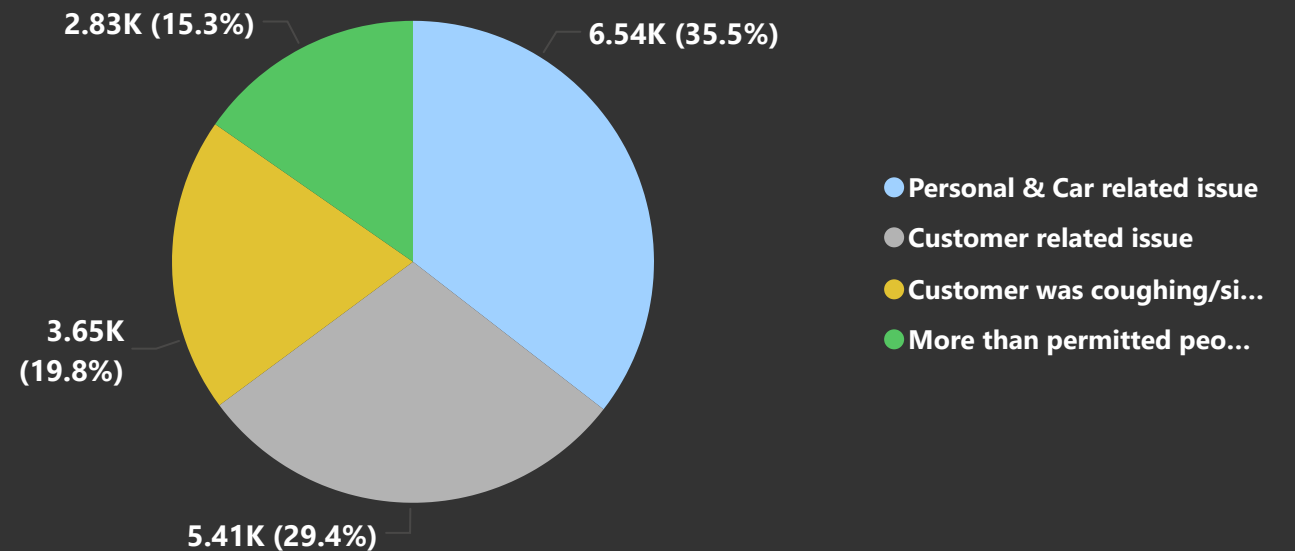
Cancellation Rate

28.08

Cancel Rides By Customer



Cancel Rides By Driver





Overall



Vehicle
Type



Revenue



Cancellation



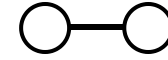
Ratings

DATE

01-07-2024



09-07-2024



Driver Rating

Prime Sedan	Prime SUV	Prime Plus	Mini	Auto	Bike	E-Bike
3.98	4.00	4.00	3.99	4.01	3.98	4.00

Customer Rating

Prime Sedan	Prime SUV	Prime Plus	Mini	Auto	Bike	E-Bike
3.99	4.01	4.03	4.00	4.00	3.98	3.99