

₹

984.87...

Revenue

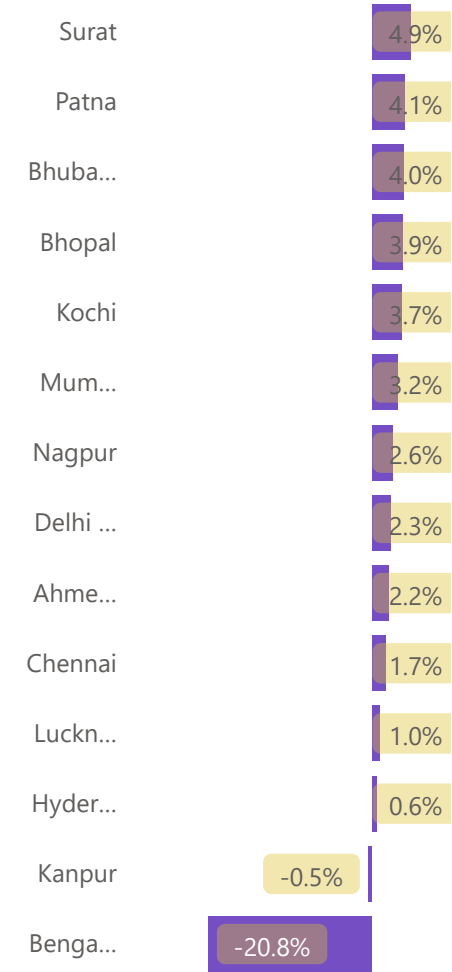
₹

24.66M

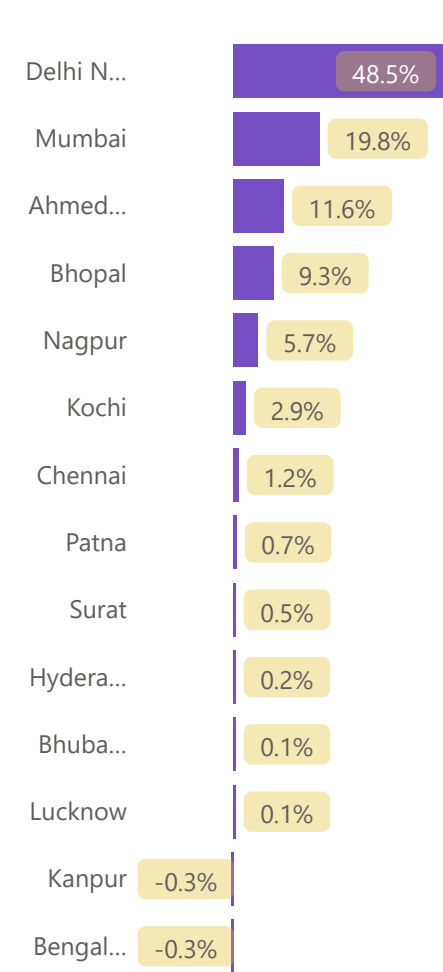
Total Profit Margin

2017	2018	2019	2020	Jun 17	Jul 17	Aug 17	Sep 17	Oct 17	Nov 17	Dec 17	>
------	------	------	------	--------	--------	--------	--------	--------	--------	--------	---

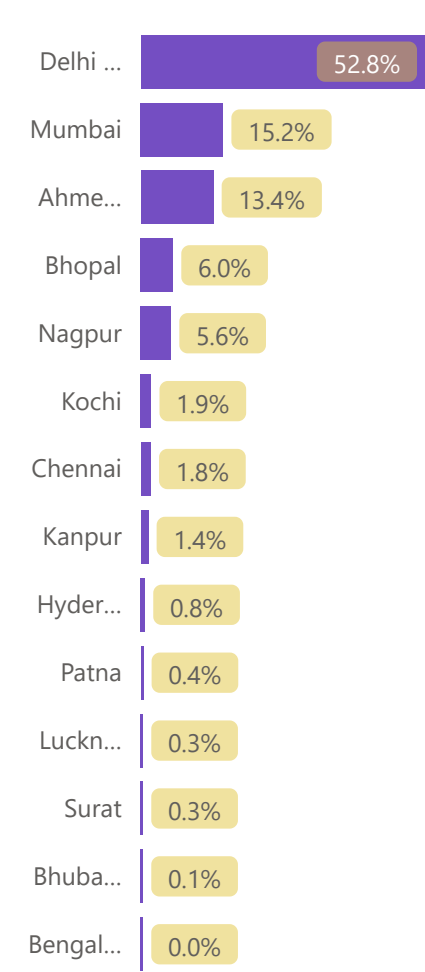
Profit % by market



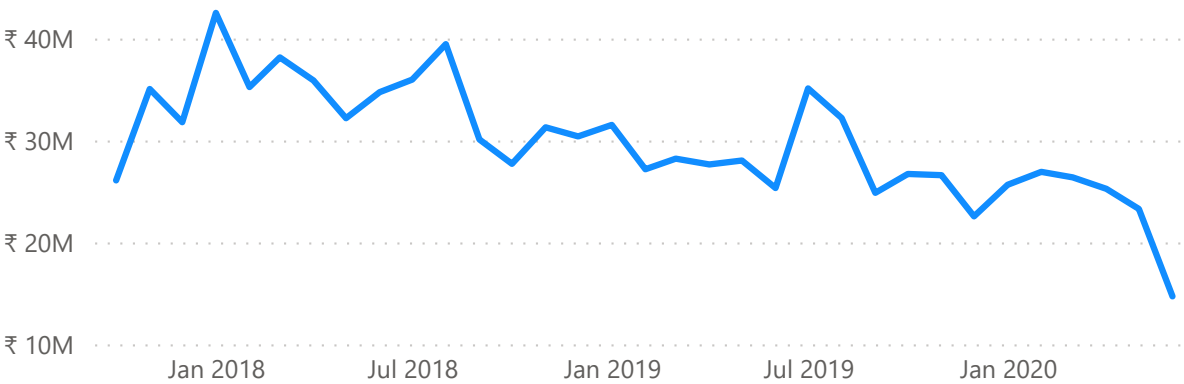
Profit Contribution % by markets



Revenue Contribution % by markets



Revenue by cy_date



custmer_name	Revenue	Total Revenue Contribution %	Profit Margin Contribution %	Profit Margin %
Zone	₹ 5,067,349.00	0.5%	0.2%	1.2%
Unity Stores	₹ 12,589,257.00	1.3%	0.9%	1.8%
Synthetic	₹ 6,173,068.00	0.6%	0.4%	1.4%
Surge Stores	₹ 28,648,916.00	2.9%	2.7%	2.3%
Surface Stores	₹ 15,242,562.00	1.5%	2.0%	3.2%
Sound	₹ 4,966,707.00	0.5%	0.8%	4.0%
Sage	₹ 2,252,506.00	0.2%	0.1%	1.5%
Relief	₹ 5,230,158.00	0.5%	0.7%	3.3%
Propel	₹ 4,183,862.00	0.4%	0.6%	3.3%
Premium Stores	₹ 44,962,166.00	4.6%	4.3%	2.3%
Total	₹ 984,868,963.00	100.0%	100.0%	2.5%