



SNEAKERS AND STREETWEARS SALES REPORT



130.62K

Sum of Sales (\$)

172

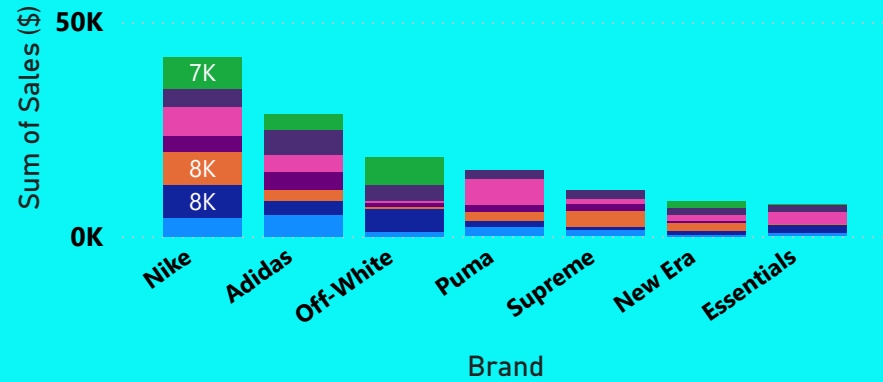
Avg of Unit Price (\$)

756

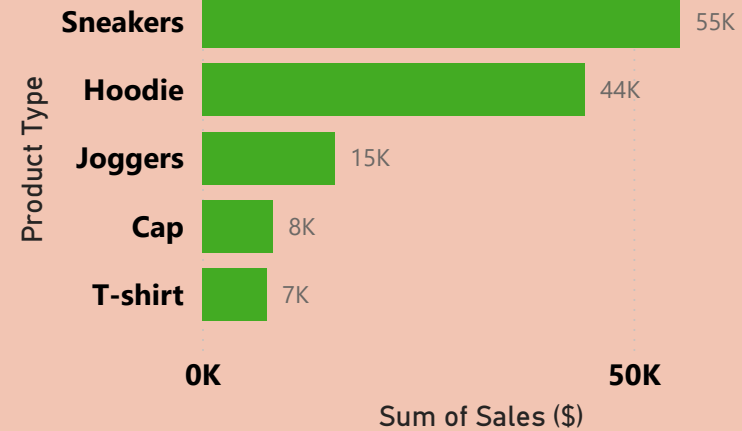
Sum of Quantity

Sum of Sales (\$) by Brand and Country

Country ● Australia ● Canada ● Germany ● India ● Japan ● UK ● USA



Sum of Sales (\$) by Product Type

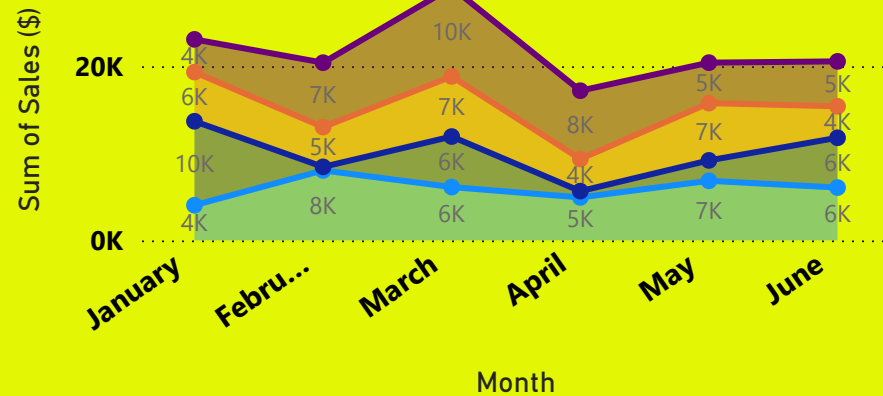


01-01-2022

25-06-2022

Sum of Sales (\$) by Month and Category

Category ● Casual ● Limited Edition ● Sportswear ● Streetwear

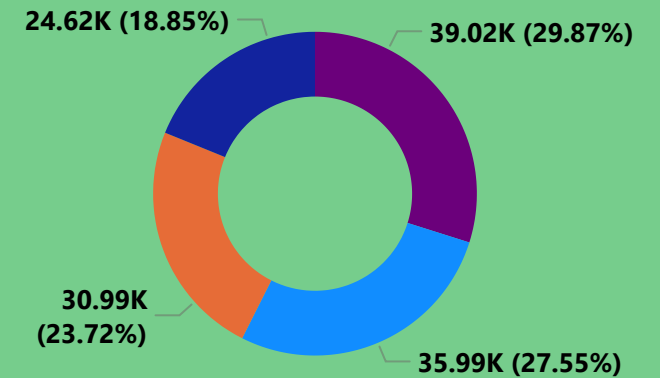


Product Name Sum of Quantity

Yeezy Boost 350	90
Supreme Hoodie	67
Puma Joggers	82
Off-White Hoodie	108
Nike Tech Fleece	97
Nike Dunk Low	61
Total	756

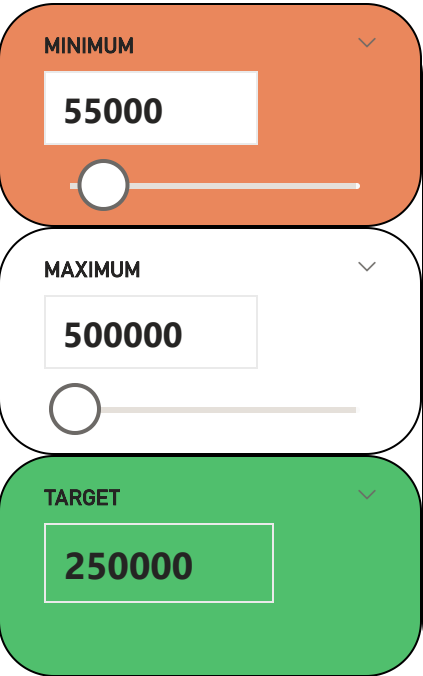
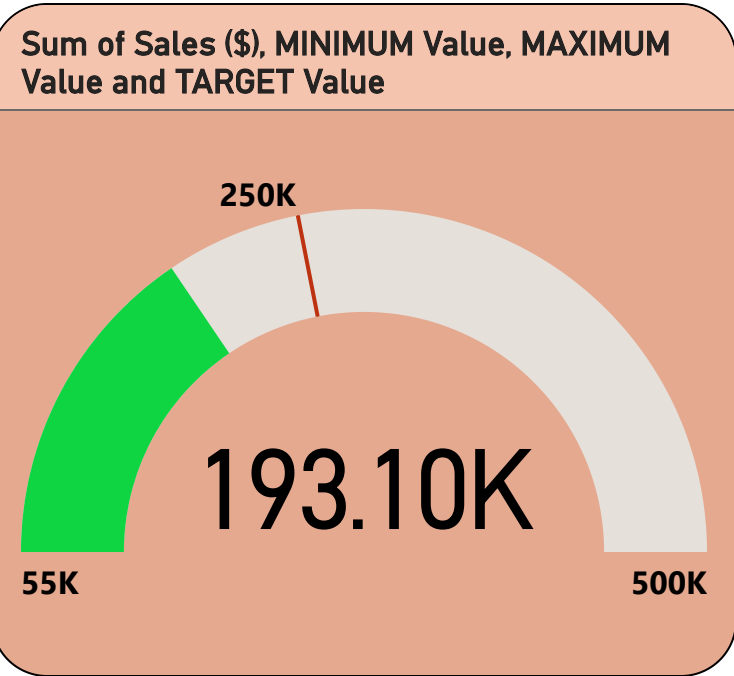
Sum of Sales (\$) by Category

Category ● Streetwear ● Casual ● Sportswear



Country	Cap	Hoodie	Joggers	Sneakers	T-shirt	Total
Australia	1.60K	6.37K	3.54K	11.68K	0.90K	24.09K
Canada	2.85K	12.03K	2.82K	10.32K	2.83K	30.85K
Germany	2.10K	12.78K	2.24K	12.03K	0.68K	29.82K
India	1.17K	5.20K	1.49K	11.21K	1.84K	20.91K
Japan	2.11K	4.71K	8.87K	12.97K	2.93K	31.59K
UK	2.66K	9.94K	2.04K	11.45K	3.66K	29.74K
USA	1.42K	12.08K	0.35K	11.94K	0.31K	26.10K
Total	13.92K	63.11K	21.34K	81.59K	13.15K	193.10K

Sum of Sales (\$) by Country



Sum of Sales (\$) by Gender

Gender ● Women ● Men ● Unisex

