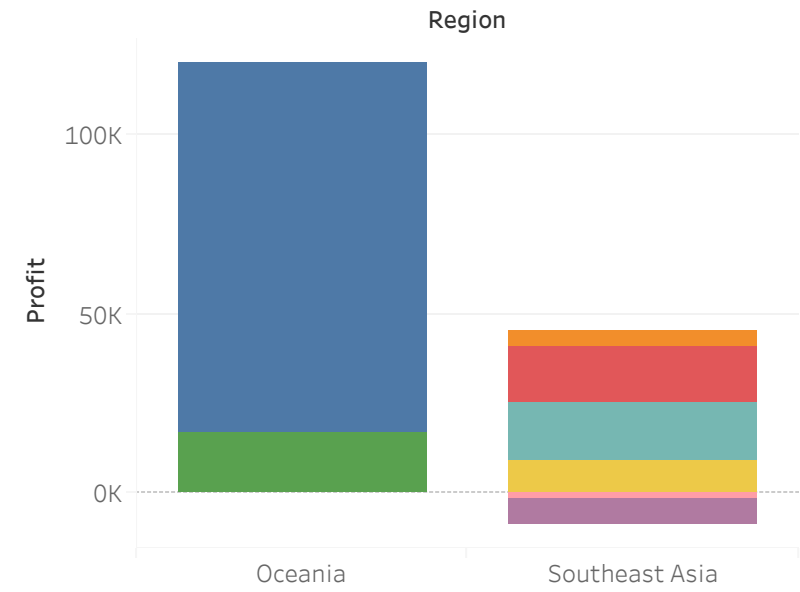


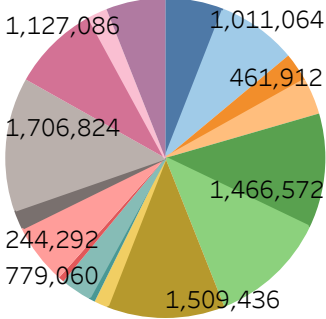
Sheet 1

Category	Ship Date				
	2011	2012	2013	2014	2015
Furniture	17.72%	20.95%	27.59%	33.11%	0.64%
Office Supp..	17.22%	21.32%	26.99%	33.91%	0.56%
Technology	17.17%	21.99%	26.26%	34.04%	0.55%

Sheet 3



Sheet 2

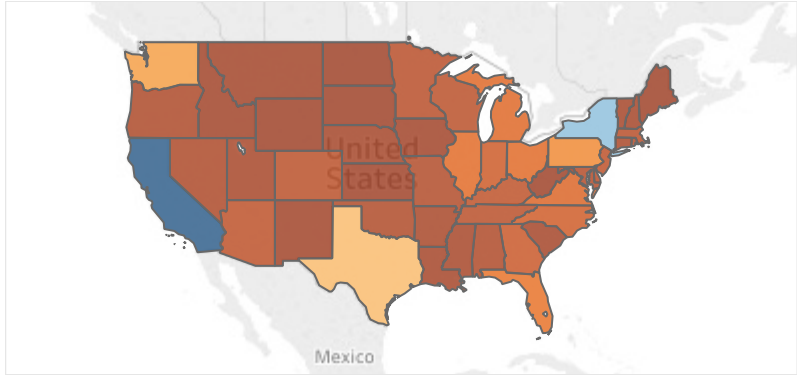


Sub-Catego... Accessories

Sales

- Country
- Australia
 - Cambodia
 - Indonesia
 - Malaysia
 - New Zealand
 - Singapore

Sheet 4



Country

- Afghanistan
- Albania
- Algeria
- Angola
- Argentina
- Armenia
- Australia

% of Total Sales

0.04% 19.92%

Category ☒ Furniture

Category Furniture

Highlight C.. No items highl..

Sheet 5

