

Filter by city

All

Filter by Room type

All

mmm yy

May, 2022

June, 2022

July, 2022

week no

W 19

W 20

W 21

W 22

W 23

W 24

W 25

W 26

W 27

W 28

W 29

W 30

Revenue

1.69bn



RevPar

7.34K

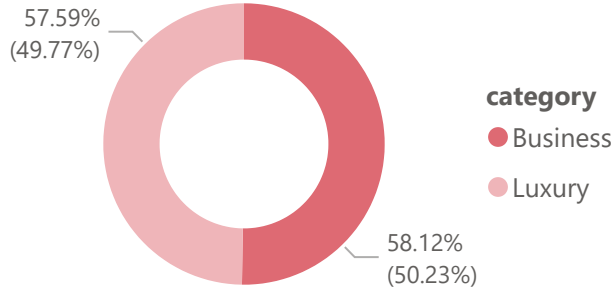


DSRN

2.53K



Revenue by Category



Occupancy

57.79%



ADR

12.70K

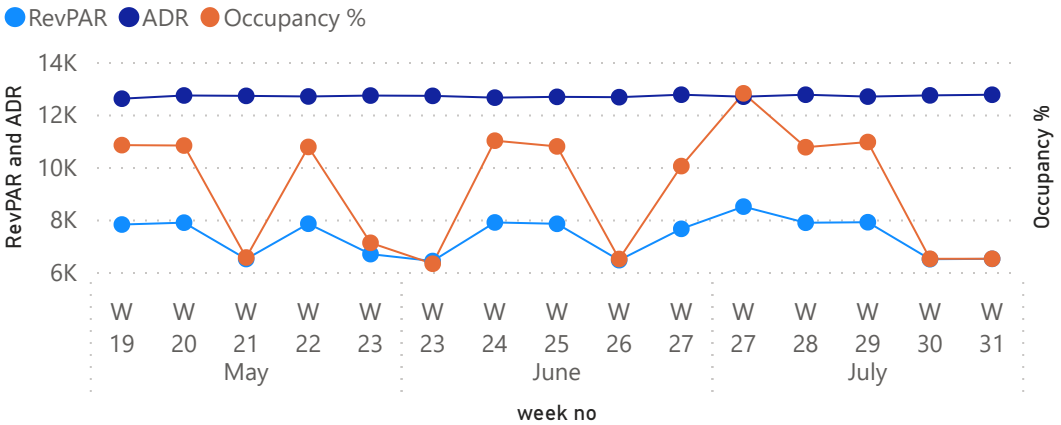


Realisation

70.14%

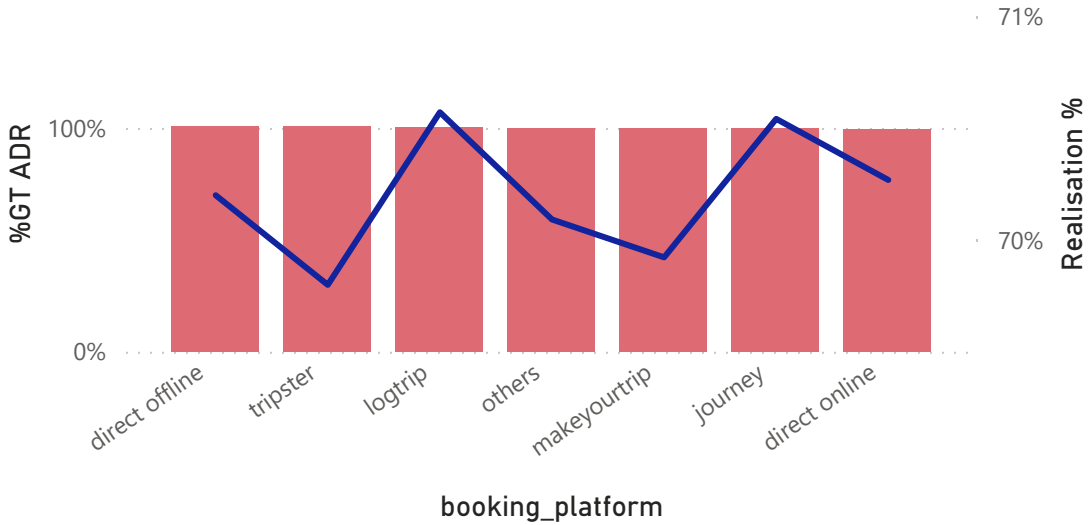


Trend by Key metrics



%GT ADR and Realisation % by booking\_platform

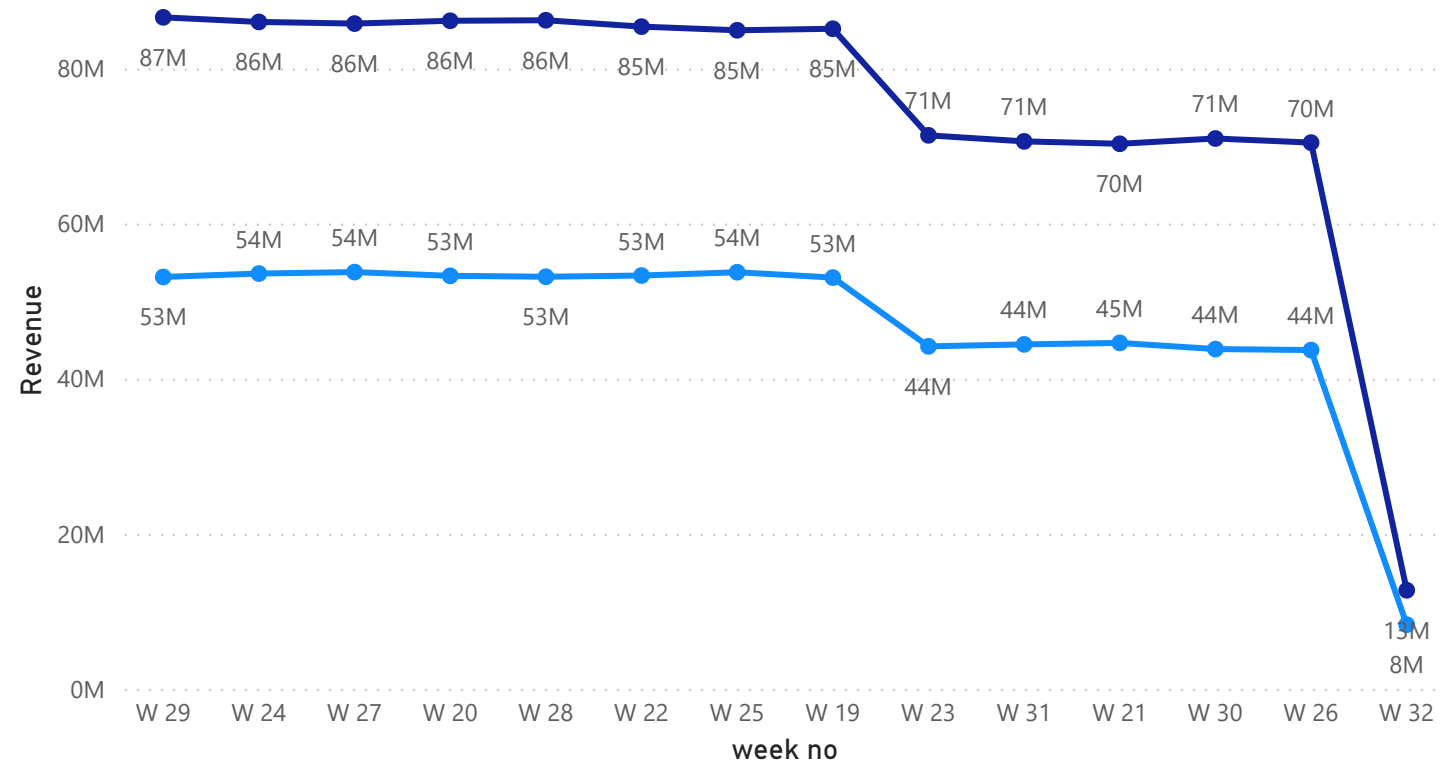
● %GT ADR ● Realisation %



property_id	property_name	city	Revenue	RevPAR	Occupancy %	ADR	DSRN	DBRN	DURN
16558	Atliq Grands	Delhi	36M	7,525	65.81%	11,436	52	34	24
16559	Atliq Exotica	Mumbai	117M	10,629	65.85%	16,141	121	80	56
16560	Atliq City	Delhi	54M	6,281	53.61%	11,714	95	51	36
16561	Atliq Blu	Delhi	57M	8,612	65.66%	13,115	73	48	33
16562	Atliq Bay	Delhi	56M	6,254	53.40%	11,712	98	52	36
16563	Atliq Palace	Delhi	88M	8,269	66.25%	12,480	117	78	54
17558	Atliq Grands	Mumbai	74M	7,953	53.60%	14,839	102	55	38
17559	Atliq Exotica	Mumbai	93M	10,107	66.09%	15,293	101	67	47
17560	Atliq City	Mumbai	87M	7,763	53.07%	14,629	123	65	45
17561	Atliq Blu	Mumbai	73M	9,447	66.19%	14,271	85	56	39
17562	Atliq Bay	Mumbai	51M	6,803	44.86%	15,167	83	37	26
17563	Atliq Palace	Mumbai	100M	10,592	66.13%	16,016	104	69	49
17564	Atliq Seasons	Mumbai	65M	7,397	44.57%	16,597	97	43	31
Total			1688M	7,337	57.79%	12,696	2,528	1,461	1,025

Revenue by week no and category

category ● Business ● Luxury



# AtliQ Hospitality Dashboard

room\_class

All

city

All

property\_name

All

booking\_status

All

month

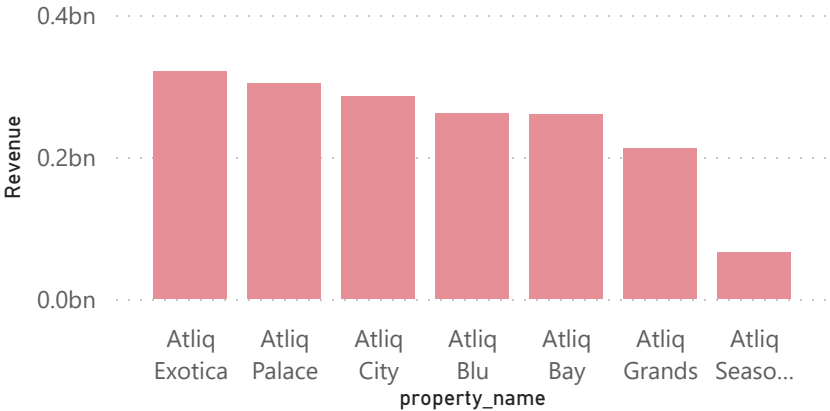
All

property_id	property_name	Average Rating	Occupancy %	Cancellation %	Revenue
16558	Atliq Grands	4.25	65.91%	25.06%	1
16559	Atliq Exotica	4.32	65.92%	24.61%	1
16560	Atliq City	3.01	53.70%	24.12%	1
16561	Atliq Blu	4.28	65.78%	25.51%	1
16562	Atliq Bay	3.07	53.46%	25.27%	1
16563	Atliq Palace	4.27	66.40%	25.26%	1
17558	Atliq Grands	3.05	53.67%	25.66%	1
17559	Atliq Exotica	4.32	66.10%	24.01%	1
17560	Atliq City	3.04	53.14%	25.06%	1
17561	Atliq Blu	4.30	66.28%	24.52%	1
17562	Atliq Bay	2.36	44.84%	25.44%	1
17563	Atliq Palace	4.29	66.23%	24.38%	1
17564	Atliq Seasons	2.29	44.62%	24.79%	1
18558	Atliq Grands	3.07	53.45%	24.98%	1
18559	Atliq Exotica	2.33	44.63%	24.35%	1
18560	Atliq City	4.26	66.19%	24.03%	1
18561	Atliq Blu	4.25	65.60%	24.17%	1
18562	Atliq Bay	4.30	65.87%	24.70%	1
18563	Atliq Palace	3.07	52.98%	25.95%	1
19558	Atliq Grands	2.36	44.40%	24.55%	1
19559	Atliq Exotica	3.05	53.83%	24.48%	1
Total		3.62	57.87%	24.83%	170

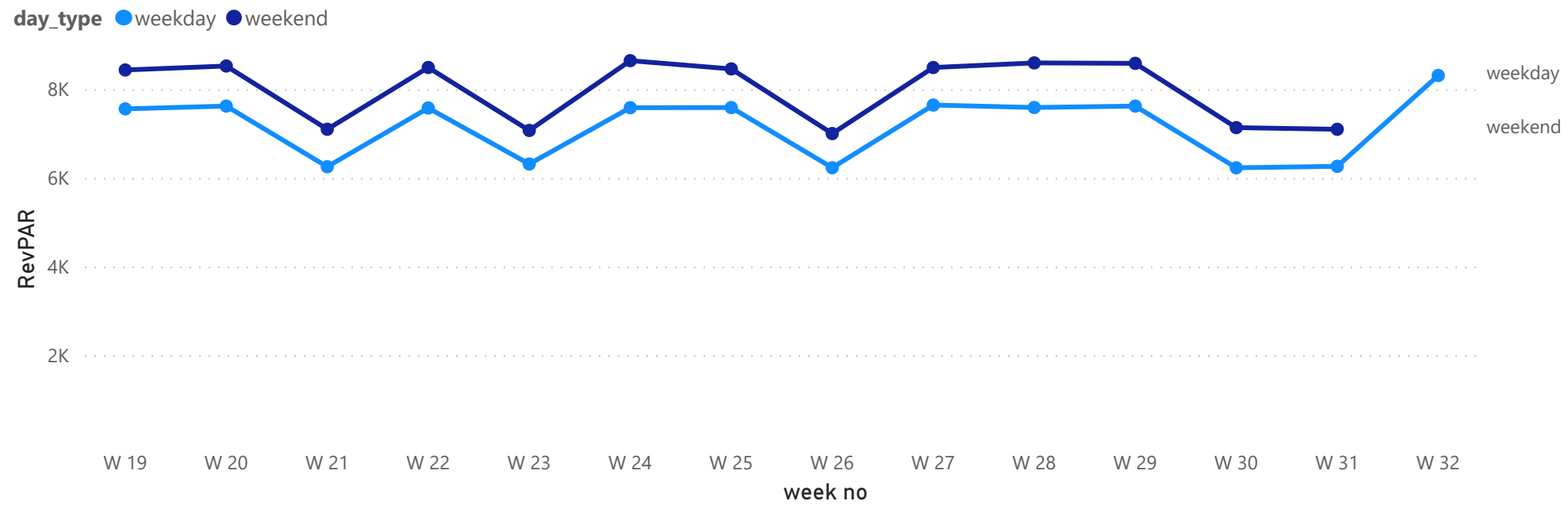
"Booking % by Room class



Revenue by property\_name



RevPAR by week no and day\_type



Occupancy % by week no and day\_type

day\_type ●weekday ●weekend

