



Summary

Overview

Results

Grade

All

Purpose

All

State

All

BANK LOAN MONITORING REPORT | SUMMARY

Total Loan Applications

39K

MTD

4314

MoM

6.9%

Total Funded Amount

\$436M

MTD

54M

MoM

13.0%

Total Amount Received

\$473M

MTD

58M

MoM

15.8%

AVG Interest Rate

12.05%

MTD

12.36%

MoM

3.5%

AVG DTI

13.33%

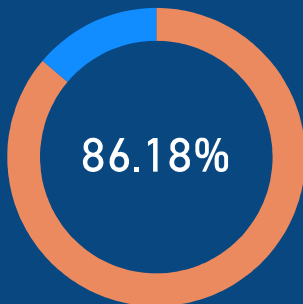
MTD

13.67%

MoM

2.7%

Good Loan Issued



Good Loan Funded Amount

370M

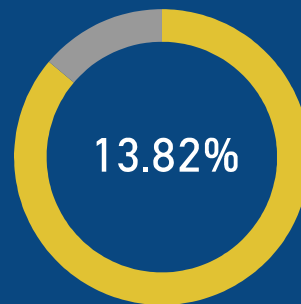
Good Loan Applicants

\$33.24K

Good Loan Received Amount

\$435.8M

Bad Loan Issued



Bad Loan Funded Amount

65.5M

Bad Loan Applicants

5.3K

Bad Loan Received Amount

\$37.3M

LOAN STATUS

Loan Status	Total Loan Applicants	Total Funded Amount	Total Received Amount	MTD Funded Amount	MTD Recieved Amount	MTD AVG Int Rate	MTD AVG DTI
Fully Paid	32145	\$35,13,58,350	\$41,15,86,256	\$4,13,02,025	\$4,78,15,851	11.77%	13.37%
Charged Off	5333	\$6,55,32,225	\$3,72,84,763	\$87,32,775	\$53,24,211	14.25%	14.74%
Current	1098	\$1,88,66,500	\$2,41,99,914	\$39,46,625	\$49,34,318	16.07%	15.12%



Summary

Overview

Results

Select Parameter ▾

TOTAL LOAN APPLI... ▾

Grade ▾

All ▾

Good VS Bad Loan ▾

All ▾

State ▾

All ▾

BANK LOAN MONITORING REPORT | OVERVIEW

Total Loan Applications

39K

MTD

4314

MoM

6.9%

Total Funded Amount

\$435.76M

MTD

\$54M

MoM

13.0%

Total Amount Received

\$473M

MTD

\$58M

MoM

15.8%

AVG Interest Rate

12.0%

MTD

12.4%

MoM

3.5%

AVG DTI

13.3%

MTD

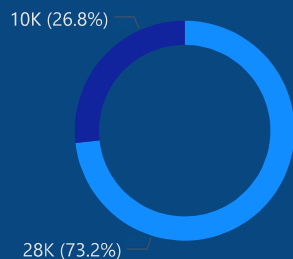
13.7%

MoM

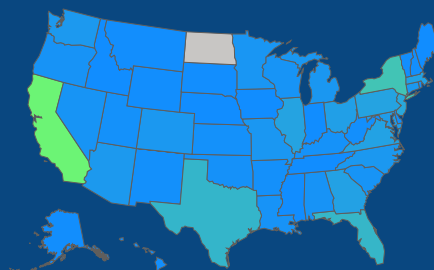
2.7%

Total Loan Applications by Term

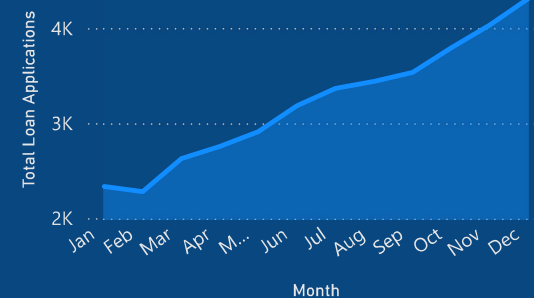
Term ● 36 months ● 60 months



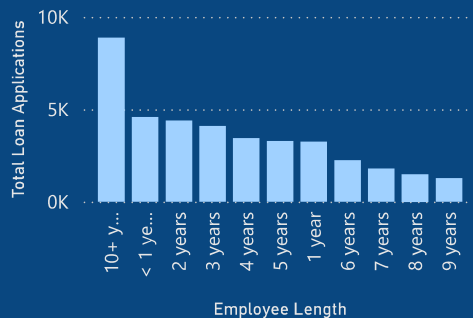
Total Loan Applications by State



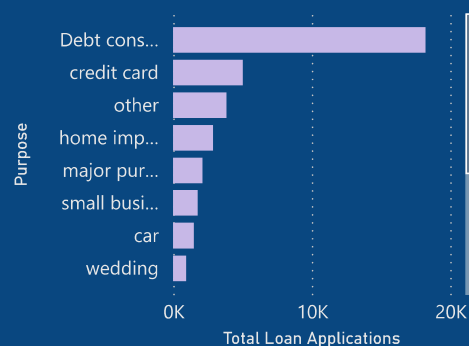
Total Loan Applications by Month



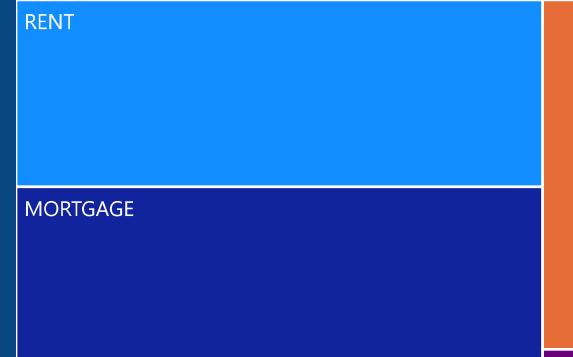
Total Loan Applications by Employee Length




Total Loan Applications by Purpose



Total Loan Applications by Home Ownership





Summary

Overview

Results

Grade

All

Purpose

All

State

All

BANK LOAN MONITORING REPORT | RESULTS

Total Loan Applications

39K

MTD

4314

MoM

6.9%

Total Funded Amount

\$435.76M

MTD

\$54M

MoM

13.04%

Total Amount Received

\$473M

MTD

\$58.1M

MoM

15.8%

AVG Interest Rate

12.05%

MTD

12.4%

MoM

3.5%

AVG DTI

13.33%

MTD

13.7%

MoM

2.7%

Loan Status

id	Purpose	Sub Grade	Grade	Home Ownership	Issue Date	Funded Amount	Sum of Installment	Int Rate	Amount Collection
779386	other	G5	G	MORTGAGE	11 June 2021	25000	556.03	0.25	32724
774690	renewable_energy	G4	G	RENT	11 June 2021	12000	348.01	0.24	4778
976164	Debt consolidation	G5	G	RENT	11 October 2021	21250	612.68	0.24	10259
1045885	credit card	G5	G	MORTGAGE	11 December 2021	25000	720.80	0.24	31602
1047612	credit card	G5	G	MORTGAGE	11 December 2021	24250	699.18	0.24	35627
882097	home improvement	G4	G	MORTGAGE	11 September 2021	18000	516.89	0.24	28347
968447	Debt consolidation	G4	G	MORTGAGE	11 October 2021	29700	852.86	0.24	37473
977981	other	G4	G	MORTGAGE	11 October 2021	17625	506.12	0.24	20896
987992	Debt consolidation	G4	G	MORTGAGE	11 October 2021	20000	574.32	0.24	23086
998792	Debt consolidation	G4	G	MORTGAGE	11 November 2021	20000	574.32	0.24	31530
1003497	Debt consolidation	G4	G	RENT	11 November 2021	25000	717.90	0.24	41470
1034059	Debt consolidation	G4	G	RENT	11 December 2021	35000	1,005.06	0.24	26028
1040822	Debt consolidation	G4	G	RENT	11 December 2021	21575	619.55	0.24	26083
1055225	Debt consolidation	G4	G	RENT	11 December 2021	29100	835.63	0.24	40059
1060644	Debt consolidation	G4	G	MORTGAGE	11 December 2021	24250	519.76	0.24	22207
1060753	credit card	G4	G	RENT	11 December 2021	24925	715.75	0.24	37823
747449	major purchase	G5	G	OWN	11 May 2021	16000	456.49	0.24	20665
763262	Debt consolidation	G5	G	RENT	11 June 2021	35000	851.64	0.24	46829
831341	wedding	G5	G	MORTGAGE	11 August 2021	14500	413.70	0.24	19662
842083	Debt consolidation	G5	G	RENT	11 August 2021	13650	389.45	0.24	15463
882281	Debt consolidation	G3	G	MORTGAGE	11 September 2021	32000	911.69	0.24	50106
896003	Debt consolidation	G3	G	RENT	11 December 2021	30000	854.71	0.24	7626
995895	Debt consolidation	G3	G	MORTGAGE	11 October 2021	12800	364.68	0.24	20345