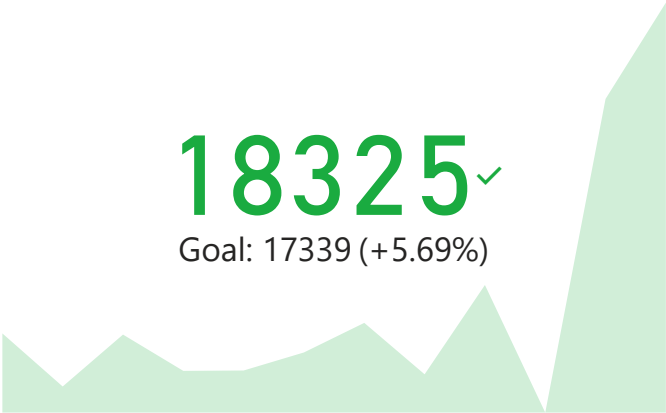


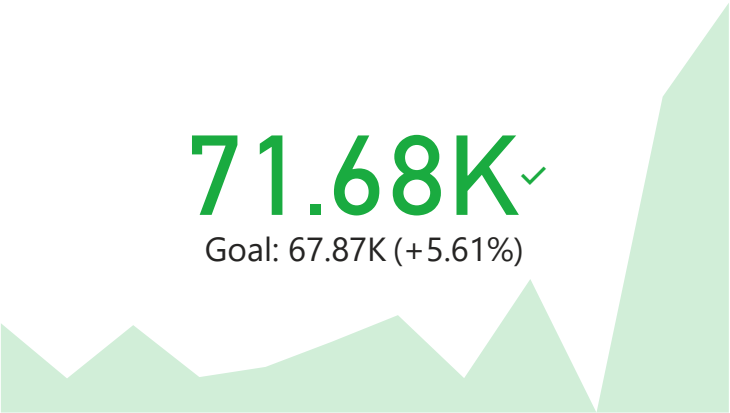


product_brand	Total Transactions	Total Profit	Profit Margin	Return Rate
Hermanos	5342	21,753.14	58.64%	0.95%
Ebony	5238	20,353.79	59.81%	0.96%
Tell Tale	5112	19,982.03	58.05%	0.99%
Tri-State	5099	19,979.82	58.91%	1.10%
High Top	4940	19,810.42	60.42%	1.01%
Nationeel	4408	18,616.82	60.44%	1.18%
Best Choice	4218	18,354.53	60.64%	0.81%
Horatio	4195	17,736.81	58.42%	1.26%
Fort West	4108	15,834.21	59.80%	0.97%
Fast	4097	16,468.76	61.03%	1.07%
Sunset	3953	14,018.03	60.45%	1.03%
Carrington	3891	14,882.97	59.52%	0.78%
Red Wing	3870	15,869.53	59.36%	1.06%
Big Time	3816	15,560.09	60.20%	1.05%
Cormorant	3744	15,749.36	61.60%	0.87%
Imagine	3634	15,102.46	61.40%	1.06%
Super	3618	13,868.07	60.59%	0.96%
Denny	3584	16,015.19	58.02%	0.99%
High Quality	3577	16,138.93	59.98%	1.13%
Golden	3550	13,255.62	58.72%	0.88%
BBB Best	3514	12,991.34	62.12%	0.80%
PigTail	3467	11,617.25	60.68%	1.04%
Plato	3352	12,748.37	63.55%	1.06%
Landslide	3270	10,646.93	58.65%	0.98%
CDR	3078	12,062.13	58.98%	1.11%
Better	2823	9,179.32	61.15%	1.07%
Carlson	2564	10,533.97	61.20%	0.97%
Pleasant	2564	10,186.88	60.18%	0.92%
Just Right	2558	9,283.25	59.54%	0.83%
Bravo	2484	11,026.63	59.15%	0.82%
Total	113668	4,49,626.65	59.94%	1.00%



Current Month Transactions



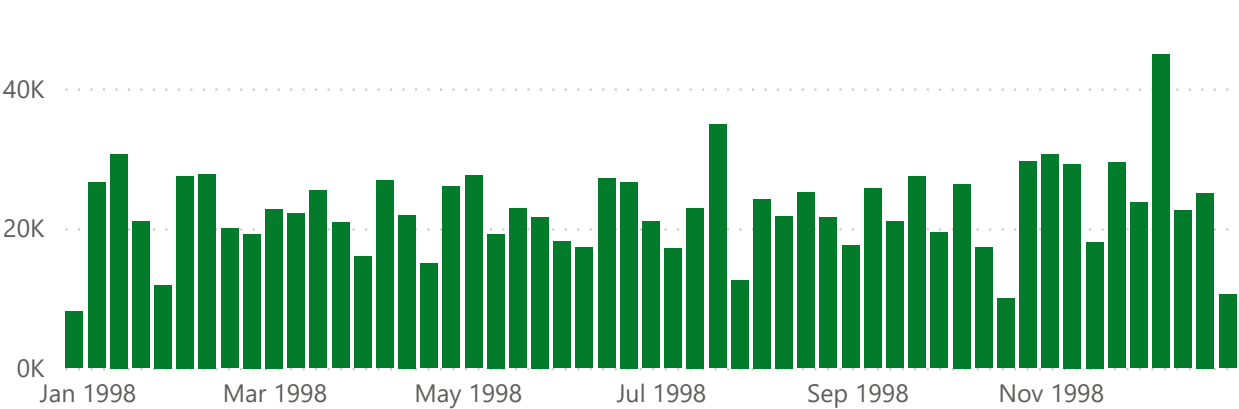
Current Month Profit



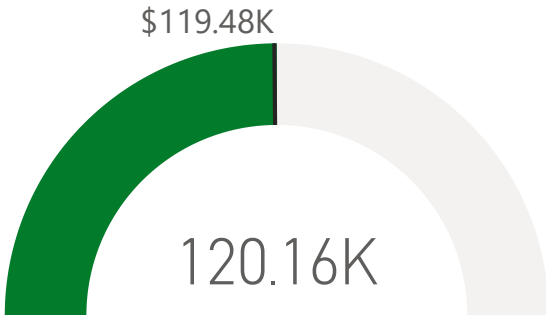
Current Month Returns



Weekly Revenue Trending



Revenue Vs. Target



# PERFORMANCE NOTES

- *"Jalisco's Revenue surpasses the Target by \$210."*
- *"Portland hits 1000 sales in December."*
- *"Plato products drove the strongest overall profit margin (63.55%) in 1998."*