

Filters

Filter by pro... ▾

All ▾

Filter by City ▾

All ▾

Filter by Sta... ▾

All ▾

Filter by Mo... ▾

All ▾



[See details](#)

Fix this



[See details](#)

Fix this

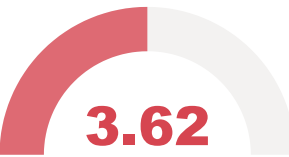
Revenue

1.69bn

Occupancy %

57.8%

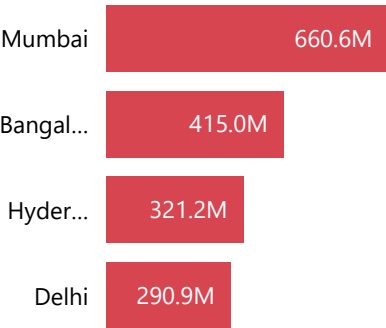
Average Rating



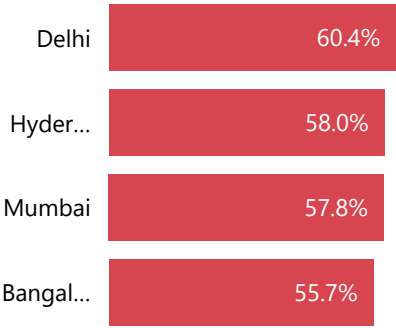
AtliQ Hospitality Dashboard



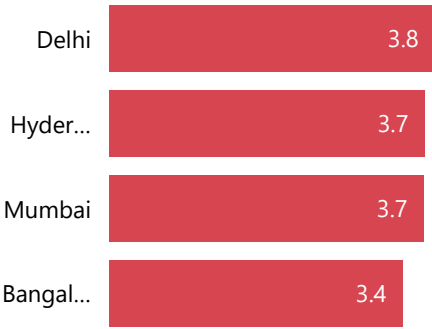
Revenue by city



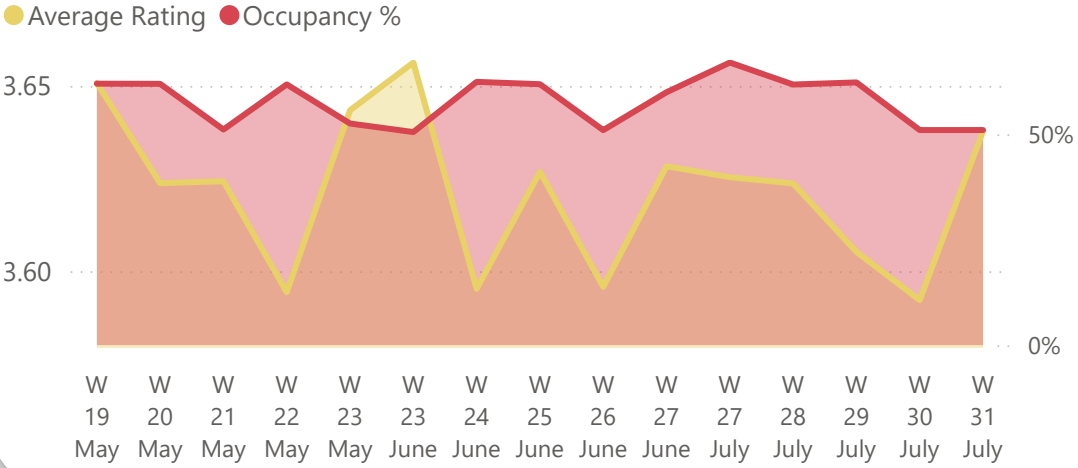
Occupancy % by city



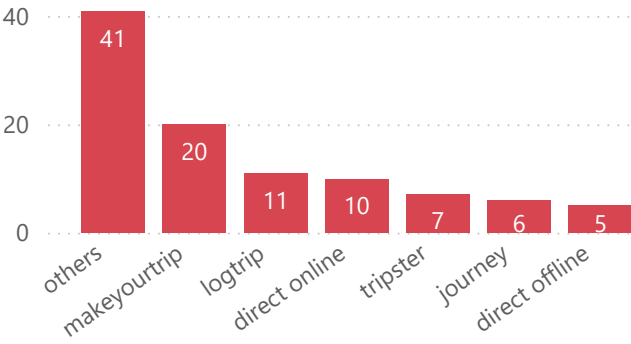
Average Rating by city



Average Rating and Occupancy % by week no and Month



Booking % by Platform



Something's wrong with one or more fields. [See details](#)



Fix this



[See details](#)

Fix this



[See details](#)

Fix this

Something's wrong with one or more fields. [See details](#)



Fix this

Filters

Filter by pro... ▾

All ▾

Filter by City ▾

All ▾

Filter by Sta... ▾

All ▾

Filter by Pla... ▾

All ▾

Filter by Mo... ▾

All ▾

Filter by We... ▾

All ▾

Property by Key Metrics

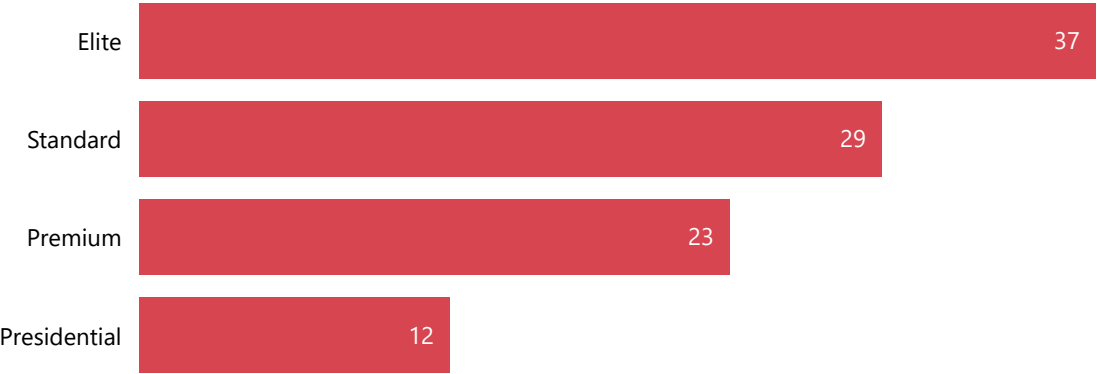
property_id	property_name	city	Average Rating	Occupancy %	Cancellation %	Revenue
16559	Atliq Exotica	Mumbai	4.32	65.9%	24.6%	11
17563	Atliq Palace	Mumbai	4.29	66.1%	24.4%	10
17559	Atliq Exotica	Mumbai	4.32	66.1%	24.0%	9
16563	Atliq Palace	Delhi	4.27	66.3%	25.2%	8
17560	Atliq City	Mumbai	3.04	53.1%	25.1%	8
19562	Atliq Bay	Bangalore	4.28	65.7%	24.3%	8
19560	Atliq City	Bangalore	4.28	65.5%	26.5%	8
17558	Atliq Grands	Mumbai	3.05	53.6%	25.7%	7
17561	Atliq Blu	Mumbai	4.30	66.2%	24.4%	7
19561	Atliq Blu	Bangalore	3.08	53.2%	24.6%	7
18562	Atliq Bay	Hyderabad	4.31	65.8%	24.7%	6
19563	Atliq Palace	Bangalore	3.02	53.4%	25.4%	6
17564	Atliq Seasons	Mumbai	2.30	44.6%	24.8%	6
18560	Atliq City	Hyderabad	4.26	66.1%	24.1%	6
19559	Atliq Exotica	Bangalore	3.04	53.7%	24.5%	5
16561	Atliq Blu	Delhi	4.28	65.7%	25.6%	5
16562	Atliq Bay	Delhi	3.07	53.4%	25.2%	5
18561	Atliq Blu	Hyderabad	4.25	65.5%	24.3%	5
16560	Atliq City	Delhi	3.01	53.6%	24.0%	5
19558	Atliq Grands	Bangalore	2.37	44.3%	24.5%	5
17562	Atliq Bay	Mumbai	2.37	44.9%	25.4%	5
18559	Atliq Exotica	Hyderabad	2.33	44.6%	24.3%	4
18558	Atliq Grands	Hyderabad	3.06	53.4%	25.1%	4
18563	Atliq Palace	Hyderabad	3.07	52.9%	26.0%	4



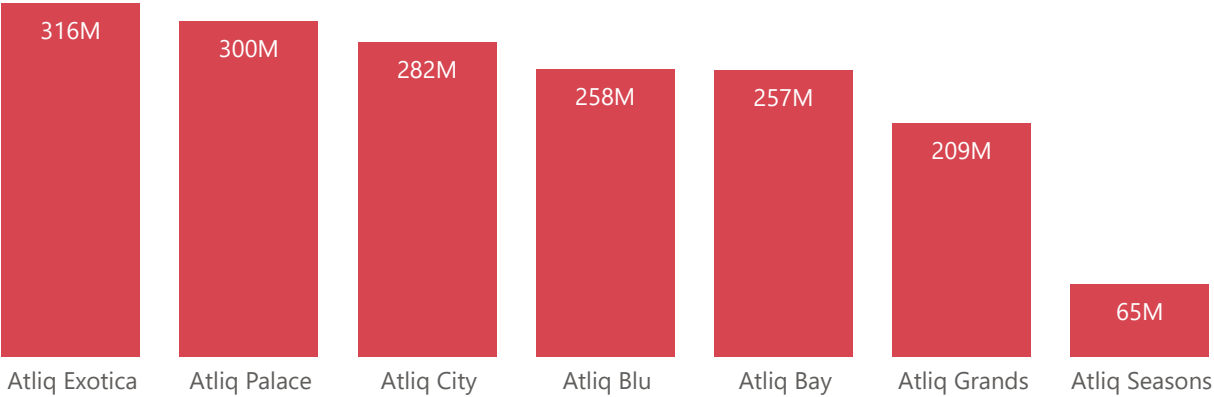
AtliQ Hospitality Dashboard



Booking % by Room class



Revenue by property name



Filter by City

All

Filter by room class

All

Filter by room class

All

May 22

Jun 22

Jul 22

W 19

W 20

W 21

W 22

W 23

W 24

W 25

W 26

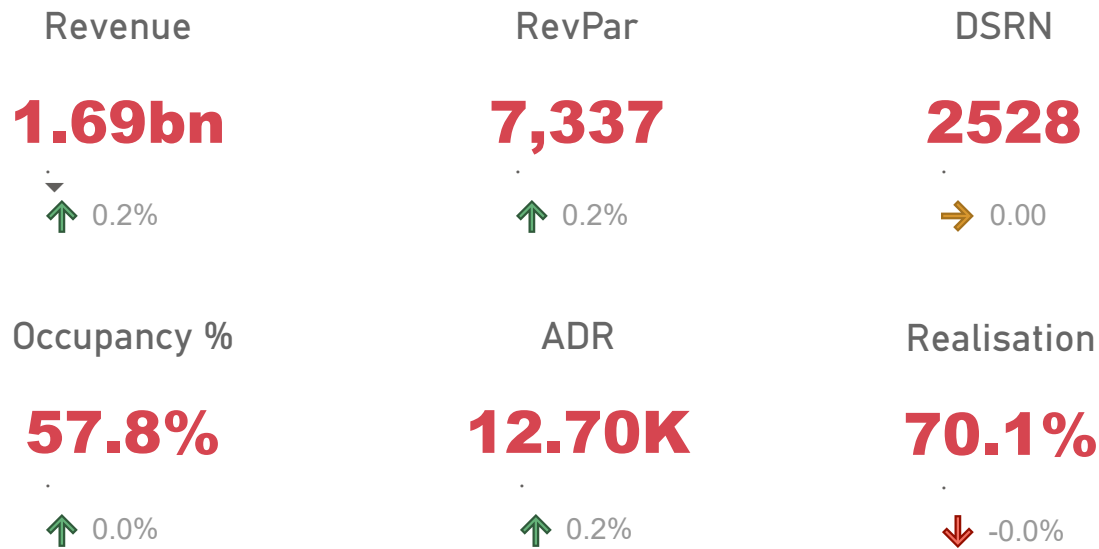
W 27

W 28

W 29

W 30

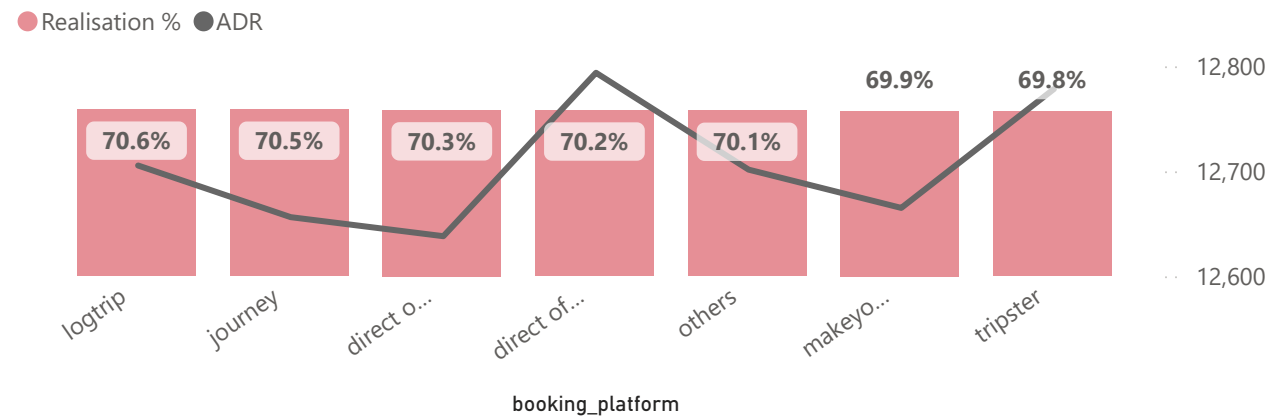
W 31



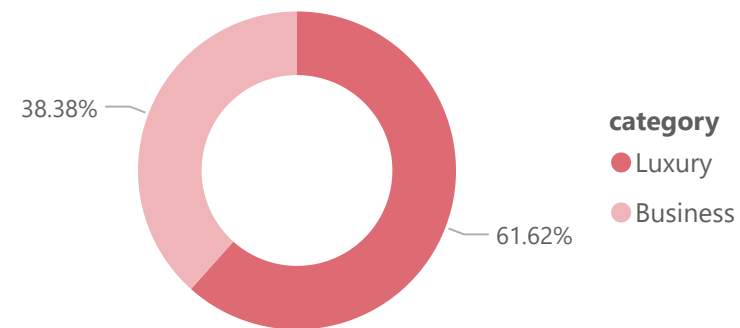
% values in bottom are Week on Week Change

Day Type	RevPAR	Occupancy %	ADR	Realisation %
Weekend	7,972	62.6%	12,725	70.6%
Weekday	7,083	55.8%	12,682	69.9%
Total	7,337	57.8%	12,696	70.1%

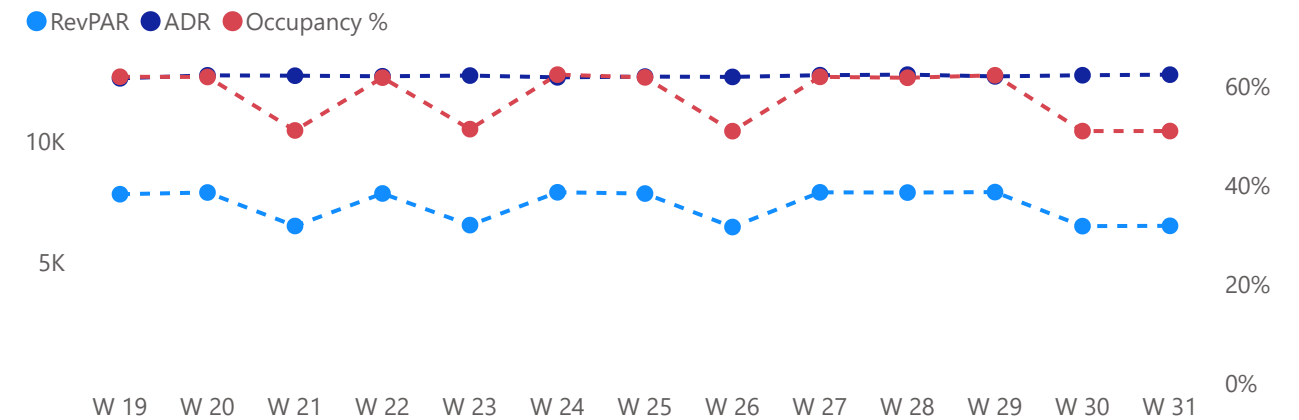
Realisation % and ADR by Platform



% Revenue by category



Trend by Key Metrics



Property by Key Metrics

property_id	property_name	city	Revenue	Total Bookings	RevPAR	Occupancy %	ADR	DSRN	DBRN	DURN	Realisation on %	Cancellation %	Average Rating
19558	Atliq Grands	Bangalore	54M	4316	5,527	44.3%	12,468	107	47	33	70.1%	24.5%	2.37
17564	Atliq Seasons	Mumbai	65M	3934	7,397	44.6%	16,597	97	43	31	70.6%	24.8%	2.30
18559	Atliq Exotica	Hyderabad	47M	5192	4,061	44.6%	9,111	128	57	40	70.6%	24.3%	2.33
17562	Atliq Bay	Mumbai	51M	3388	6,803	44.9%	15,167	83	37	26	69.6%	25.4%	2.37
18563	Atliq Palace	Hyderabad	44M	4669	5,014	52.9%	9,480	97	51	36	69.6%	26.0%	3.07
17560	Atliq City	Mumbai	87M	5940	7,763	53.1%	14,629	123	65	45	69.5%	25.1%	3.04
19561	Atliq Blu	Bangalore	72M	5669	6,774	53.2%	12,722	117	62	43	69.8%	24.6%	3.08
18558	Atliq Grands	Hyderabad	46M	4420	5,514	53.4%	10,331	91	49	34	69.7%	25.1%	3.06
16562	Atliq Bay	Delhi	56M	4762	6,254	53.4%	11,712	98	52	36	69.2%	25.2%	2.97
Total			1688M	132939	7,337	57.8%	12,696	2528	1461	1025	70.1%	24.8%	3.62



RevPAR - Revenue per available room | DSRN - Daily sellable room nights | ADR - Average Daily Rate | DBRN - Daily Booked Room Nights | DURN - Daily Utilized Room Nights

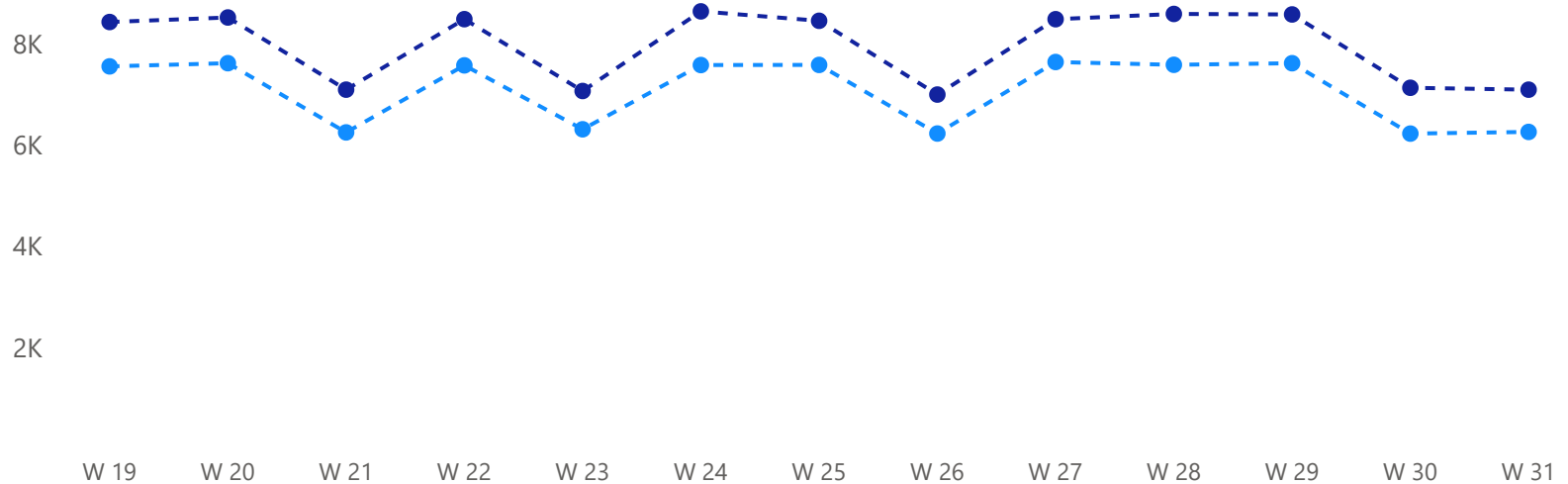
Revenue Trend by Week

day type ● Weekday ● Weekend

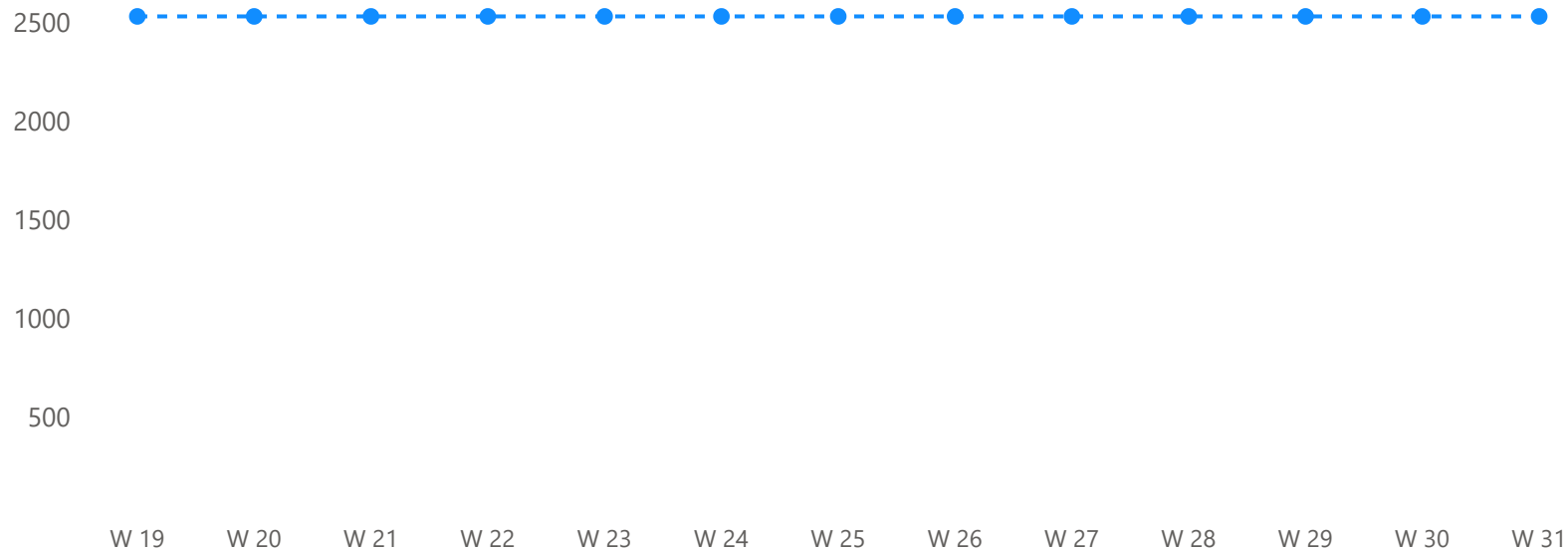


RevPAR by week no and day type

day type ● Weekday ● Weekend

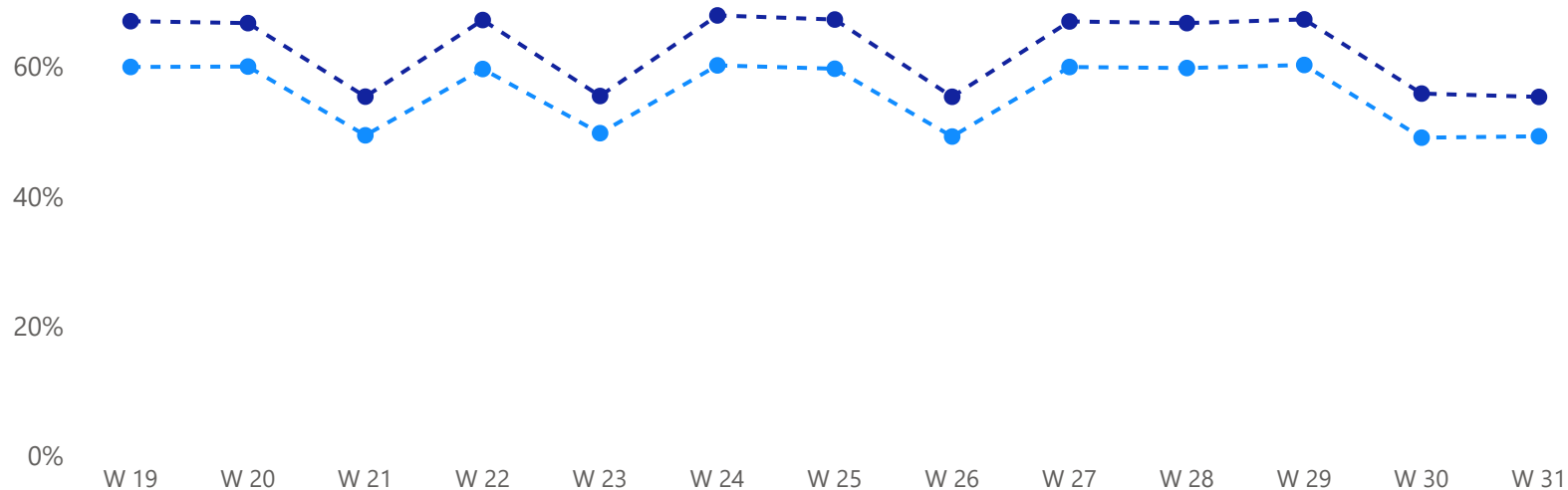


DSRN by week no

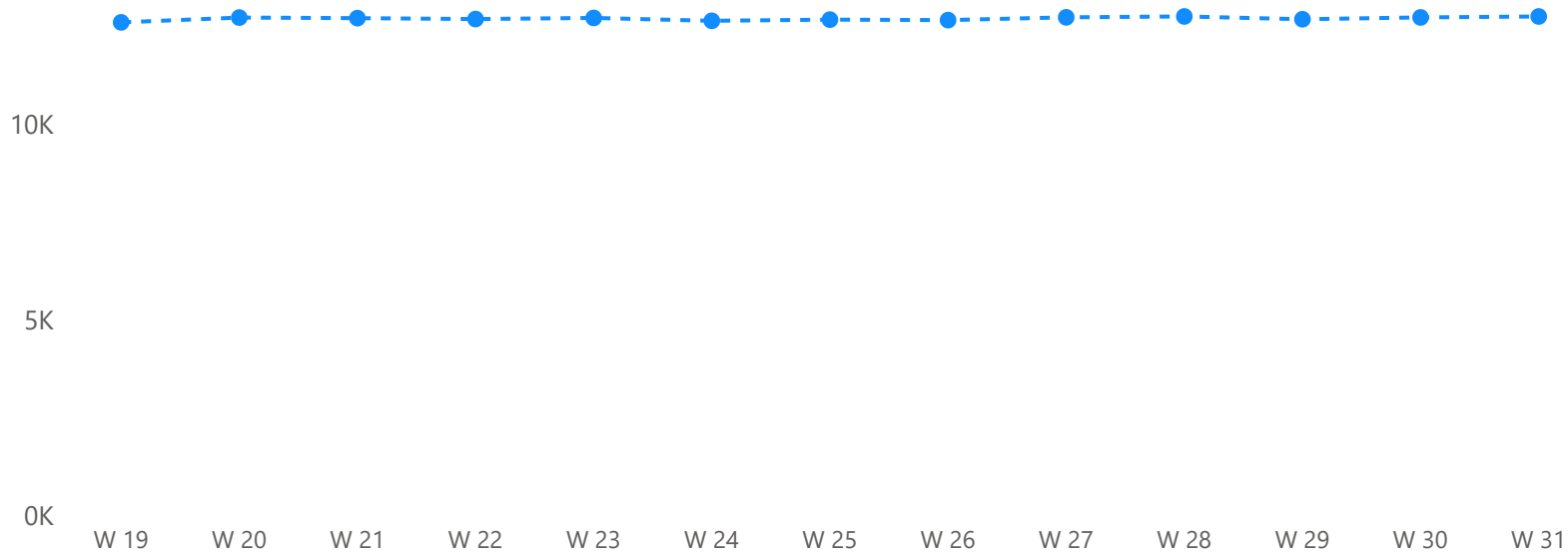


Occupancy % by week no and day type

day type ● Weekday ● Weekend



ADR by week no



Realisation % by week no and day type

day type ● Weekday ● Weekend

