

COVID-19 Dashboard

279K

Total cases

14.70K

Count of Positives cases

260.01K

Count of Negative cases

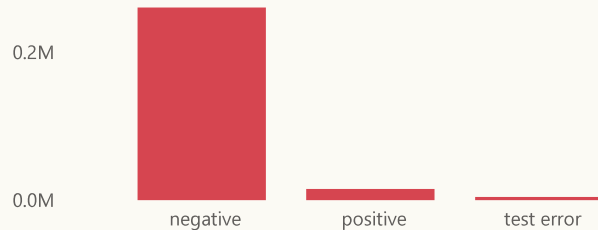
129.01K

Male Count

149.58K

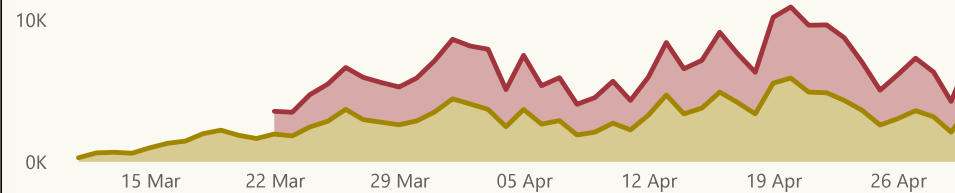
Female Count

Total negative patients are more compared to positive followed by Test error



In year 2020 April 20 quarter 2 we observe highest female and male patients count

Sex ● female ● male



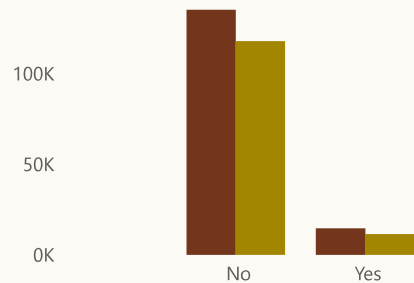
Test_result ▾

- ☐ negative
- ☐ positive
- ☐ test error

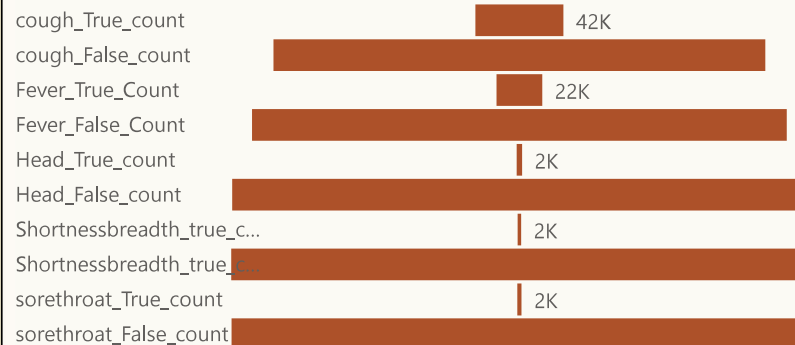
- ☐ female
- ☐ male

here are fewer patients above the age of 60 compared to those below 60.

Sex ● female ● male



Observing these symptoms, it's evident that cough and fever are the primary indicators



Contact with confirmed percentage is high among others

