

blinkit

India's Last Minute App

Outlet Location T...

All

Outlet Size

All

Item Type

All

141

AVG SALES



1.20M

TOTAL SALES



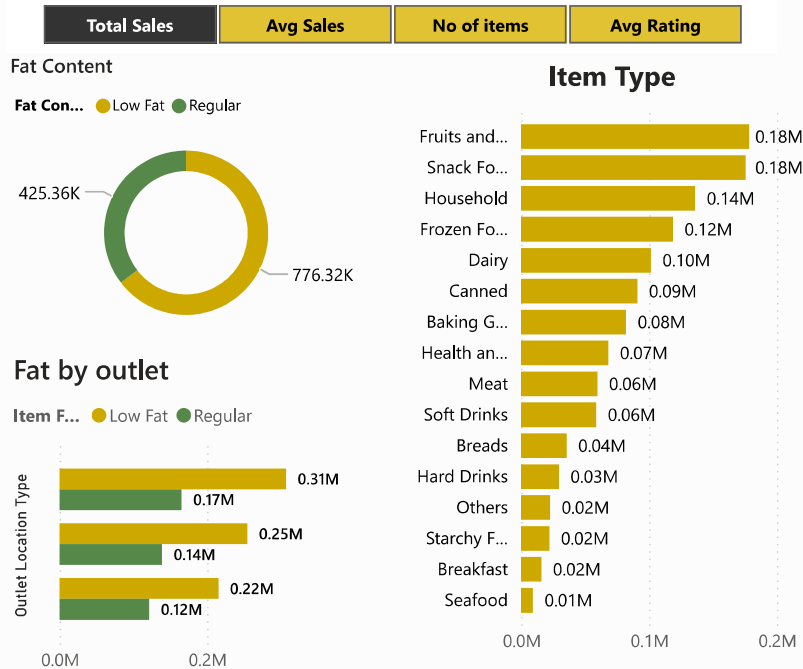
8523

NO OF ITEMS

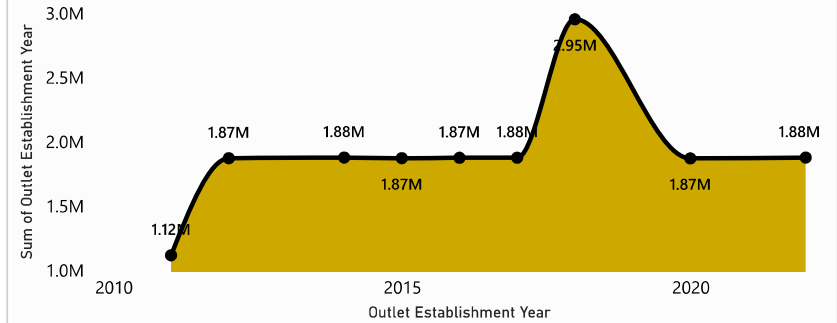


3.92

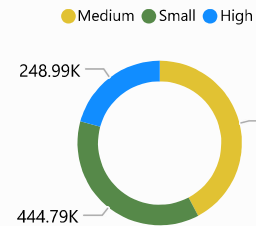
AVG RATING



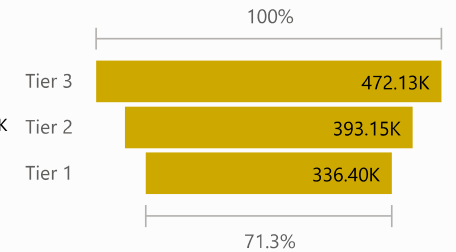
Total Sales By Outlet Establishment Year



Fat Content



Sum of Sales by Outlet Location Type



Outlet Type	Total Sales	No of items	Avg Sales	Avg Rating	Sum of Item Visib
Supermark et Type2	131.48K	928	141.68	3.93	56.62
Supermark et Type3	130.71K	935	139.80	3.91	54.80
Grocery Store	151.94K	1083	140.29	3.93	113.57
Supermark et Type1	787.55K	5577	141.21	3.92	338.65
Total	1,201.68K	8523	140.99	3.92	563.64