

1. START VIRTUAL EXAMINATION PROCESS, PERSONA: Alex

1. Alex does not feel well on a Monday morning and wants to call in sick for work.
2. She needs to provide a sick note and wants to use the app to get examined.
3. She opens the app and clicks on „start virtual examination“.
4. The app tells her to choose a body part. She uses the textual categories to choose her head since she's got a headache.
5. She is asked about the pain level and if it's internal or external pain. Her head doesn't hurt too bad so she picks „light“ ~~for~~ and „internal“ pain levels.
6. In the description prompt, she briefly states that she has a headache and she skips the „provide image/video“ option since there's nothing to see (internal pain).
7. She submits her input and gets a prompt that she will get a notification once her request is finished and reviewed.
8. After 1,5 hours she gets the notification that states if she needs to see a real doctor, get a prescription for light painkillers or just a sick note.
9. She ~~also~~ chooses „sick note“ and receives an email with a signed sick note.
10. The note also appears in her app account.



Alex got headaches
in the morning

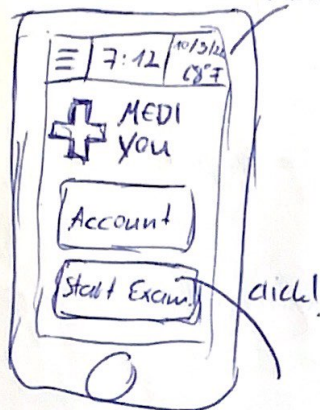


She gets up and
wants to call in
sick for work

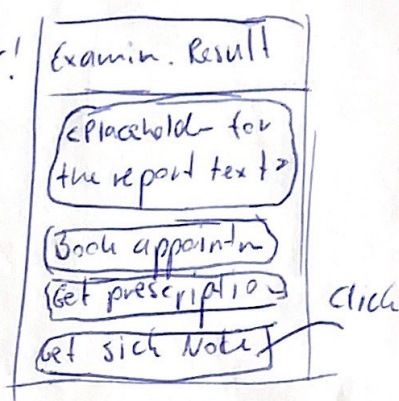
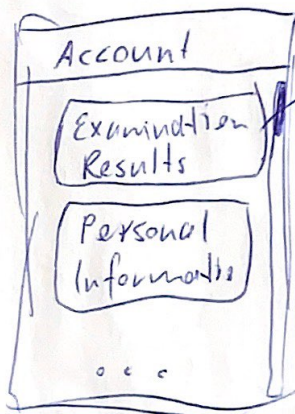

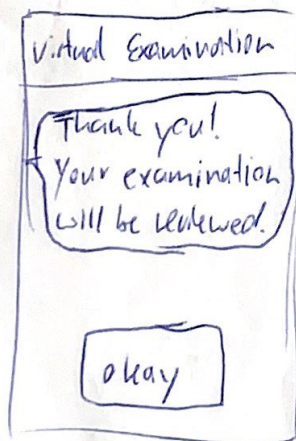

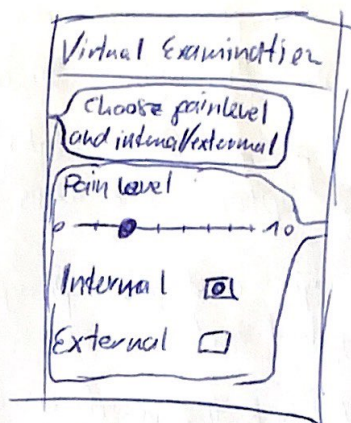
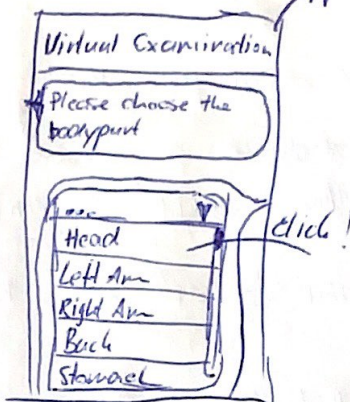


She starts the
virtual examination
from the app

Phone UI



App UI



2. Book a real appointment

Persona: Dorothea

1. After a virtual examination, she needs to book a real appointment because her injury is too severe.
2. She opens her examination in the app and chooses "book appointment"
3. After providing missing personal information and insurance information, she chooses a date and time
4. She reviews the appointment and confirms it.

Examination Result

your injury is too severe. please book a real appointment.

Book appointment

click!

Book appointment

Please provide missing personal information

Name: Dorothea

Lastname: ...

Address: ...

Book appointment

Please provide insurance info

SSN: ...

Company: ...

Book appointment

Please select a date and time

☐ Mo. Dec. 12th 4pm

☒ Th. Dec. 15th 10am

☐ FR. ...

Book Appointment

Dr. Robert Jr.
Blake Street 10
on Thursday
December 15th
10am

Book over

Confirm

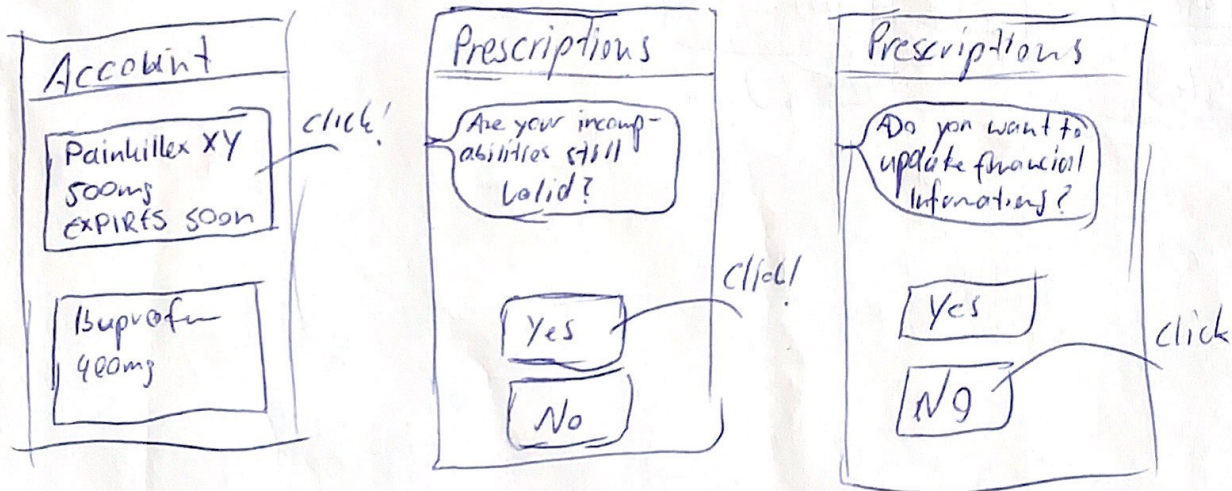
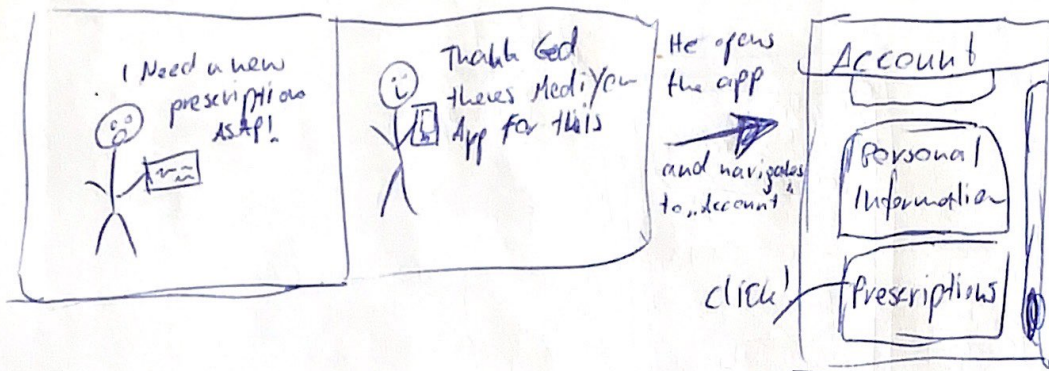
My arm hurts badly!
Can't wait for the
examination
report!

Oh there is the
notification!

she opens the
app and clicks
on the
report

3. Get a prescription issued or renewed. Person: Sam

1. Sam's prescription is about to expire, so he opens the app to renew it.
2. He can skip typing his incompatibilities and financial information since they are still valid.
3. He has a busy week so he decides to get his medication delivered.
4. He recently moved to a new house, so he needs to update the address.



Prescriptions

Do you want your Medication delivered or for pick up?

Pick up

Delivery

click!

Prescriptions

Do you need to update your shipping address?

Yes

No

click

Prescriptions

Please provide your shipping address

Street:

City:

State:

Post code:

Prescriptions

Package X Y for delivery to <address>. Please confirm.

Confirm

Cancel

click

Medi You:

Medication delivery will arrive soon!!

Notification outside of the app