


## HOW TO MAKE IT

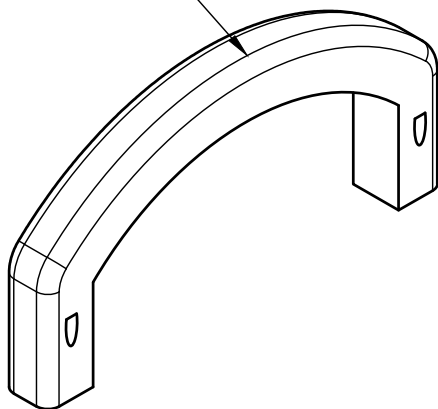
1. CUT OUTWARD FACING EDGE
2. ROUTE EDGE
3. DRILL POCKET SCREWS
4. CUT INNER EDGE
5. SAND
6. PAINT/STAIN

FRONT



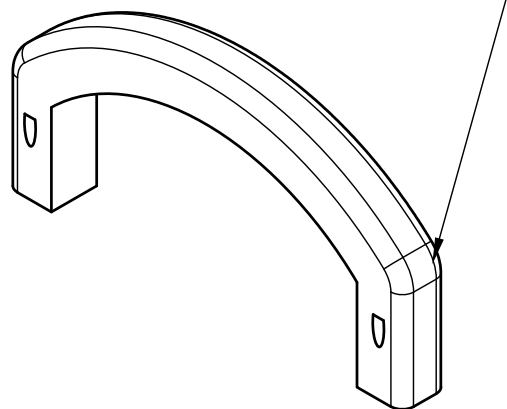
$\frac{1}{2}$ "

ROUND OVER

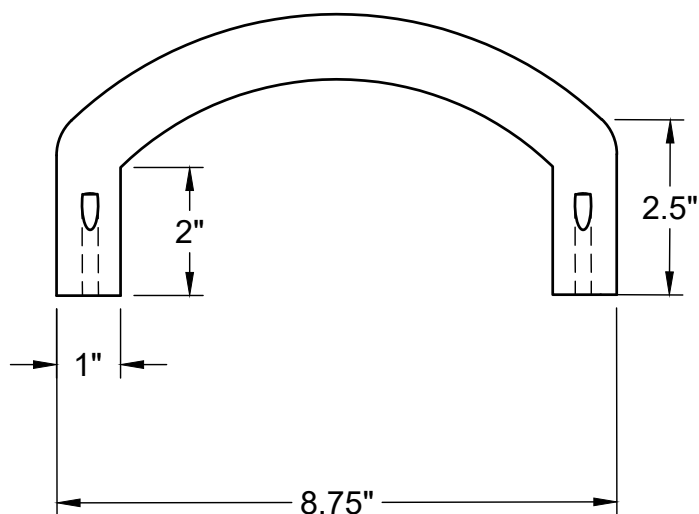


$\frac{3}{4}$ "

ROUND OVER



BOTTOM



"THE ONLY GOOD HAT RACK" PLANS

SUPER SECRET WORKSHOP - 2023