

# BANK LOAN REPORT | Summary

Summary

Overview

Details

Loan Purpose

All

Grade

All

State

All

Total Loan Applications

38.58K

MTD

4.31K

MoM

6.91%

Total Amount Funded

\$435.76M

\$53.98M

13.04%

Total Amount Received

\$473.07M

MTD

\$58.07M

MoM

15.84%

Average Interest Rate

12.05%

MTD

12.36%

MoM

3.47%

Average DTI

13.33%

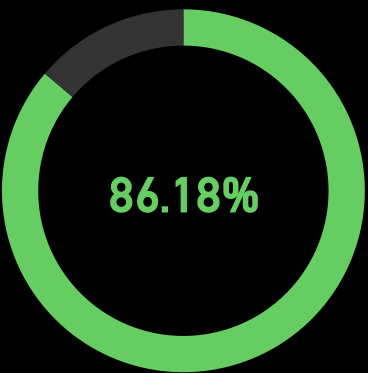
MTD

13.67%

MoM

2.73%

Good Loan Issued



Good Loan Applications

33.24K

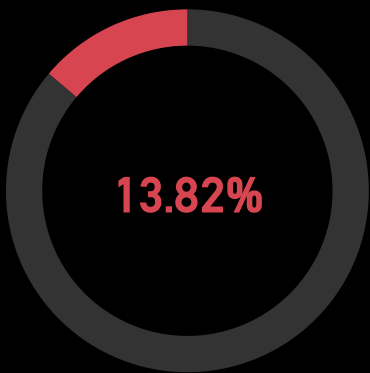
Good Loan Total Funded

\$370.22M

Good Loan Total Received

\$435.79M

Bad Loan Issued



Bad Loan Applications

5333

Bad Loan Total Funded

\$65.53M

Bad Loan Total Received

\$37.28M

Loan Status

Loan Status	Total Application	Total Amount Funded	Total Amount Received	MTD Amount Funded	MTD Amount Received	Avg Interest Rate	Avg DTI
Current	1098	\$1,88,66,500	\$2,41,99,914	\$39,46,625	\$49,34,318	15.10%	14.72%
Charged Off	5333	\$6,55,32,225	\$3,72,84,763	\$87,32,775	\$53,24,211	13.88%	14.00%
Fully Paid	32145	\$35,13,58,350	\$41,15,86,256	\$4,13,02,025	\$4,78,15,851	11.64%	13.17%
Total	38576	\$43,57,57,075	\$47,30,70,933	\$5,39,81,425	\$5,80,74,380	12.05%	13.33%

# BANK LOAN REPORT | Overview

Summary

Overview

Details

Total Loan Applications

38.58K

MTD

4.31K

MoM

6.91%

Total Amount Funded

\$435.76M

\$53.98M

13.04%

Total Amount Received

\$473.07M

MTD

\$58.07M

MoM

15.84%

Average Interest Rate

12.05%

MTD

12.36%

MoM

3.47%

Average DTI

13.33%

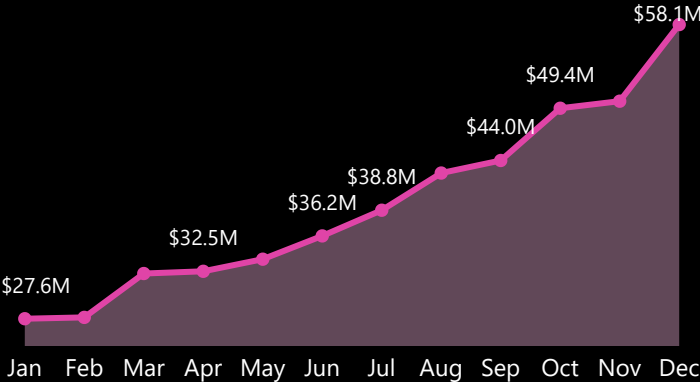
MTD

13.67%

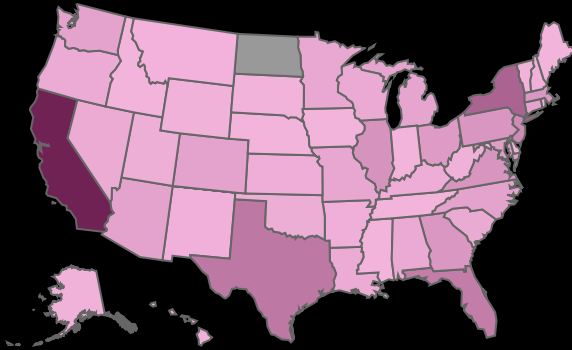
MoM

2.73%

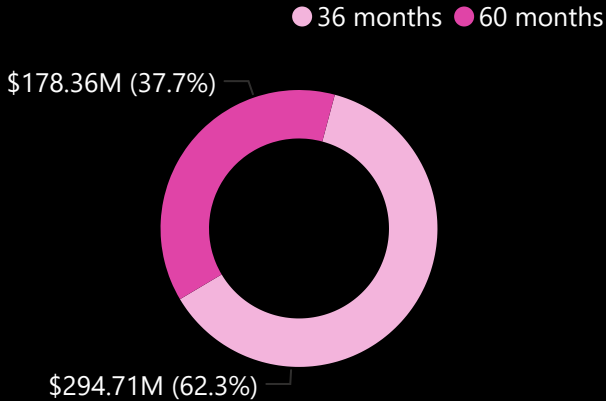
Total Received by Month



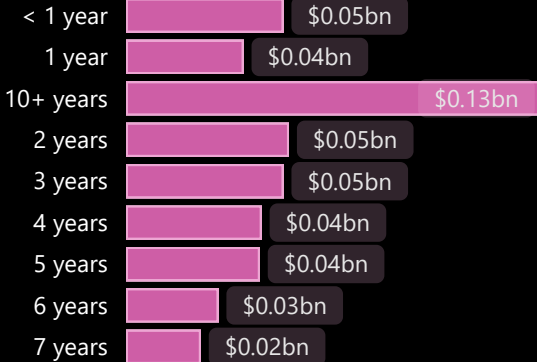
Total Received by State



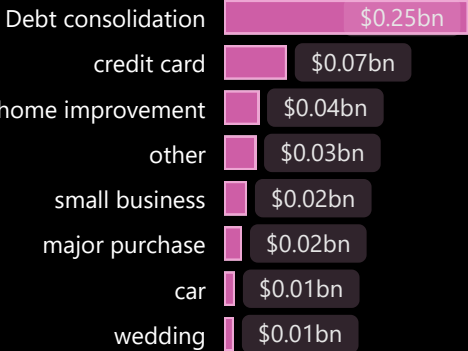
Total Received by Loan Term




Total Received by Employment Length



Total Received by Purpose



Total Received by Home Ownership Status



Select Measure

Total Received

Loan Purpose

All

Good vs Bad Loan

All

State

All

# BANK LOAN REPORT | Details

Summary

Overview

Details

Total Loan Applications

5333

MTD

0.65K

MoM

15.69%

Total Amount Funded

\$65.53M

\$8.73M

16.26%

Total Amount Received

\$37.28M

MTD

\$5.32M

MoM

33.30%

Average Interest Rate

13.88%

MTD

14.25%

MoM

-0.38%

Average DTI

14.00%

MTD

14.74%

MoM

4.25%

Good vs Bad

Bad Loan



State

All



ID	Issue Date	Purpose	Home Ownership Status	Grade	Loan Amount	Interest Rate	Installment Amount	Total Paid Amount	Loan Status
362421	08 November 2021	other	MORTGAGE	G	\$12,500	19.04%	\$458.46	\$14,025	Charged Off
362809	08 November 2021	Debt consolidation	MORTGAGE	G	\$24,000	18.72%	\$876.36	\$2,628	Charged Off
420457	09 June 2021	small business	MORTGAGE	G	\$5,000	19.16%	\$183.69	\$583	Charged Off
421847	09 July 2021	small business	RENT	G	\$16,750	20.11%	\$623.40	\$8,209	Charged Off
429126	09 July 2021	small business	RENT	G	\$16,750	20.11%	\$623.40	\$16,473	Charged Off
430330	09 August 2021	small business	MORTGAGE	G	\$7,750	19.79%	\$287.20	\$8,843	Charged Off
441784	09 September 2021	small business	RENT	G	\$5,000	20.17%	\$186.26	\$3,841	Charged Off
442205	09 September 2021	small business	RENT	G	\$6,200	19.82%	\$229.86	\$5,406	Charged Off
456812	09 November 2021	Debt consolidation	MORTGAGE	G	\$19,750	21.21%	\$746.24	\$8,477	Charged Off
465172	09 December 2021	house	MORTGAGE	G	\$2,500	20.86%	\$94.02	\$2,672	Charged Off
469107	10 January 2021	small business	RENT	G	\$8,000	20.52%	\$299.43	\$2,988	Charged Off
482229	10 February 2021	Debt consolidation	OWN	G	\$20,500	20.90%	\$771.28	\$15,419	Charged Off
490180	10 March 2021	small business	MORTGAGE	G	\$25,000	20.16%	\$931.09	\$18,924	Charged Off
520417	10 June 2021	Debt consolidation	RENT	G	\$8,500	20.53%	\$227.72	\$605	Charged Off
522676	10 June 2021	medical	RENT	G	\$4,200	20.90%	\$113.39	\$3,084	Charged Off
544837	10 August 2021	Debt consolidation	MORTGAGE	G	\$8,000	20.90%	\$215.98	\$3,887	Charged Off
551322	10 August 2021	Debt consolidation	RENT	G	\$24,000	20.90%	\$647.94	\$15,935	Charged Off