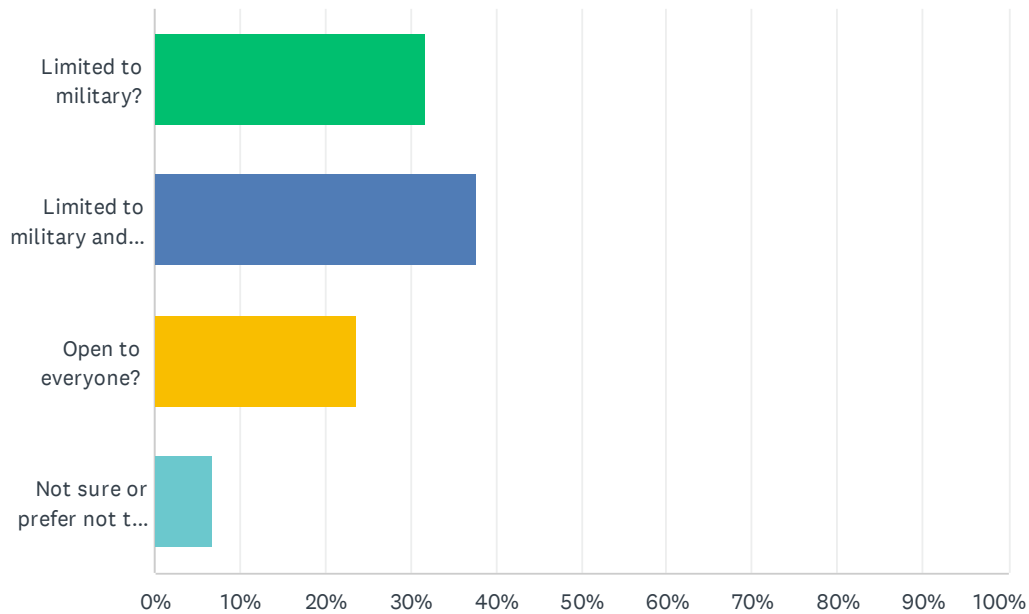


## Q1 On Assault Weapons: Should owning guns that fire quickly be:

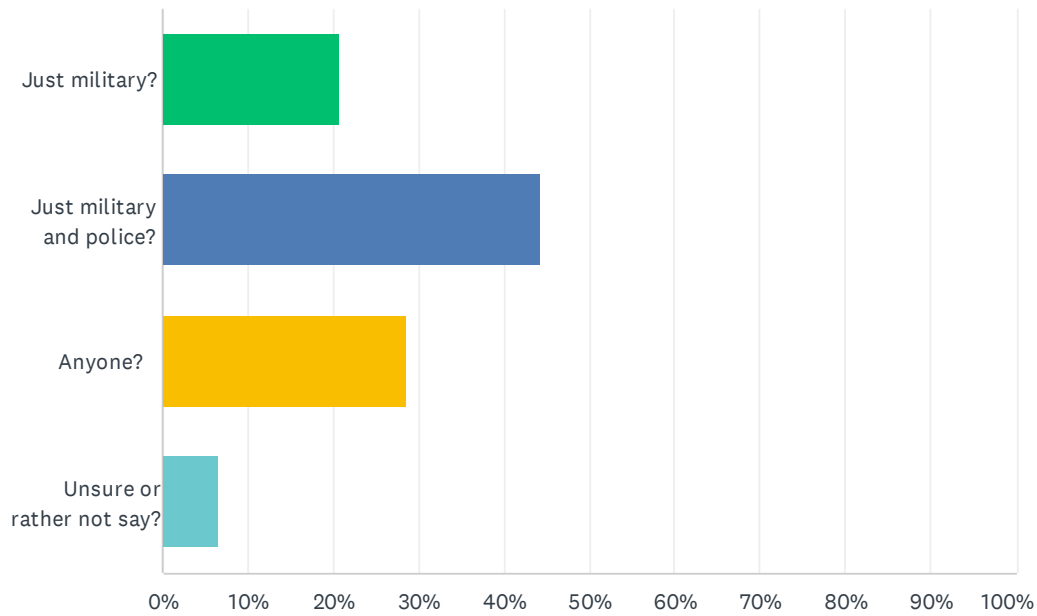
Answered: 565 Skipped: 0



ANSWER CHOICES	RESPONSES	
Limited to military?	31.86%	180
Limited to military and police?	37.70%	213
Open to everyone?	23.72%	134
Not sure or prefer not to say?	6.73%	38
TOTAL		565

## Q2 On Magazines Holding Over Ten Bullets: Who should have them?

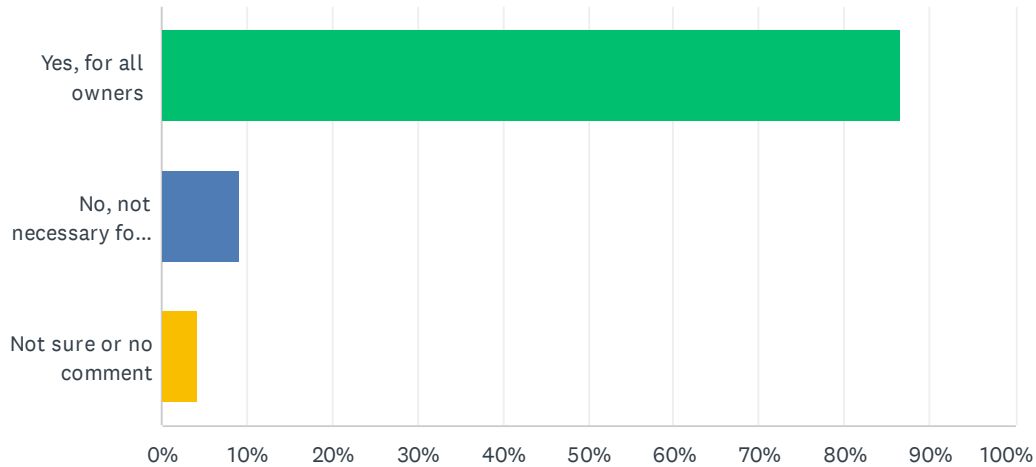
Answered: 565 Skipped: 0



ANSWER CHOICES	RESPONSES	
Just military?	20.71%	117
Just military and police?	44.25%	250
Anyone?	28.50%	161
Unsure or rather not say?	6.55%	37
TOTAL		565

### Q3 On Background Checks for Assault Weapons: Should there be checks to ensure owners are allowed to have them?

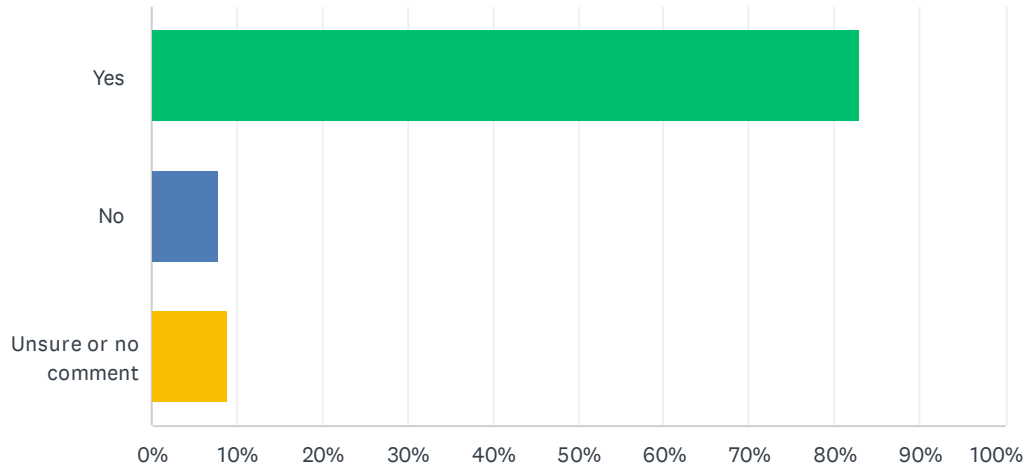
Answered: 565 Skipped: 0



ANSWER CHOICES	RESPONSES	
Yes, for all owners	86.55%	489
No, not necessary for all	9.20%	52
Not sure or no comment	4.25%	24
TOTAL		565

## Q4 On Keeping Assault Weapons Away from Children: Should it be illegal to leave these guns where kids can find them?

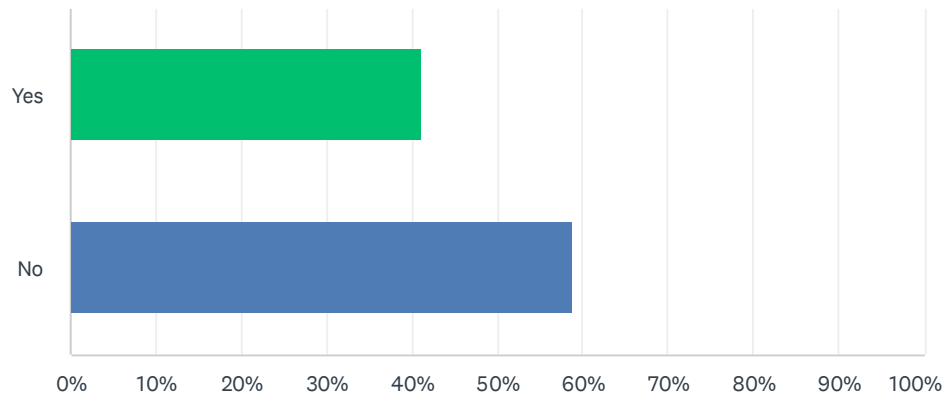
Answered: 565 Skipped: 0



ANSWER CHOICES	RESPONSES	
Yes	83.01%	469
No	7.96%	45
Unsure or no comment	9.03%	51
TOTAL		565

## Q5 Do You Own a Gun? (Excluding paintball, BB, or pellet guns)

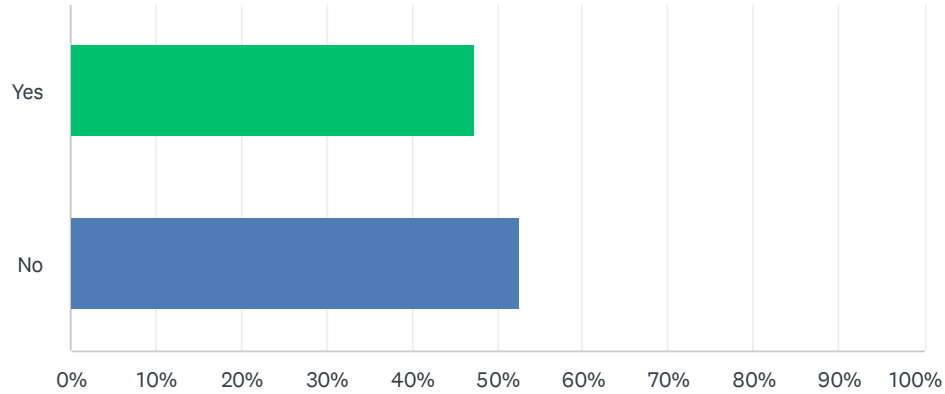
Answered: 565 Skipped: 0



ANSWER CHOICES	RESPONSES	
Yes	41.06%	232
No	58.94%	333
TOTAL		565

## Q6 Does Someone in Your Home Own a Gun? (Excluding paintball, BB, or pellet guns)

Answered: 565 Skipped: 0



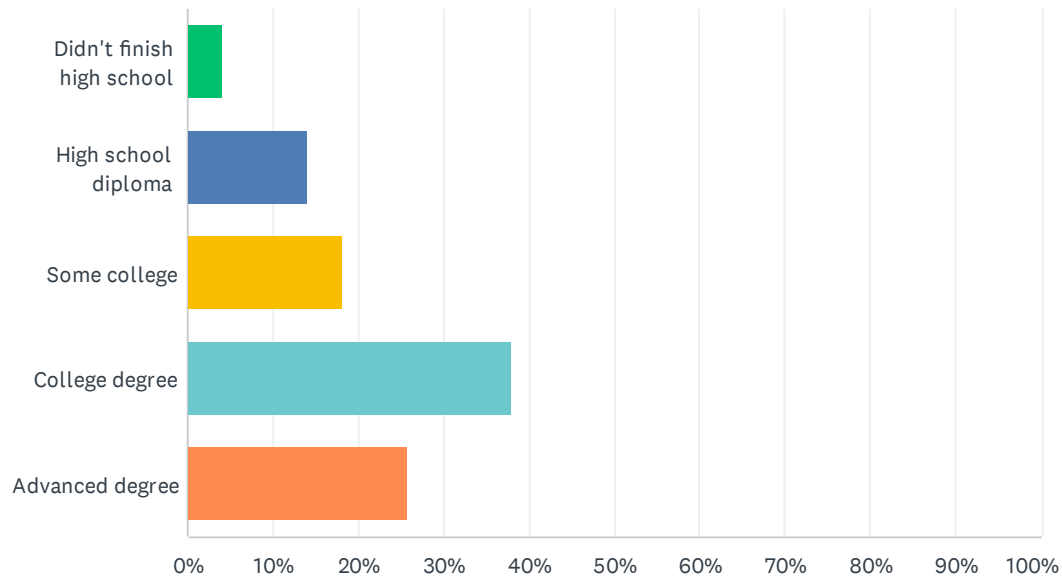
ANSWER CHOICES	RESPONSES	
Yes	47.26%	267
No	52.74%	298
TOTAL		565

## Q7 Your Zip Code: (To understand regional views)

Answered: 511   Skipped: 54

## Q8 Your Education Level: (Just the highest completed)

Answered: 565    Skipped: 0

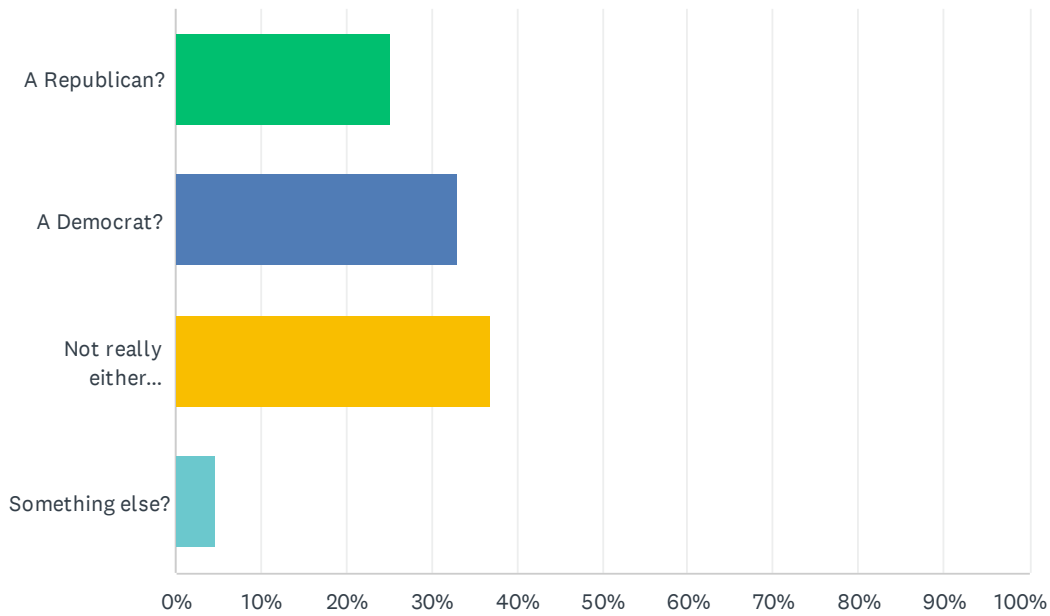


ANSWER CHOICES	RESPONSES	
Didn't finish high school	4.07%	23
High school diploma	13.98%	79
Some college	18.05%	102
College degree	38.05%	215
Advanced degree	25.84%	146
TOTAL		565



## Q9 Do you think of yourself as

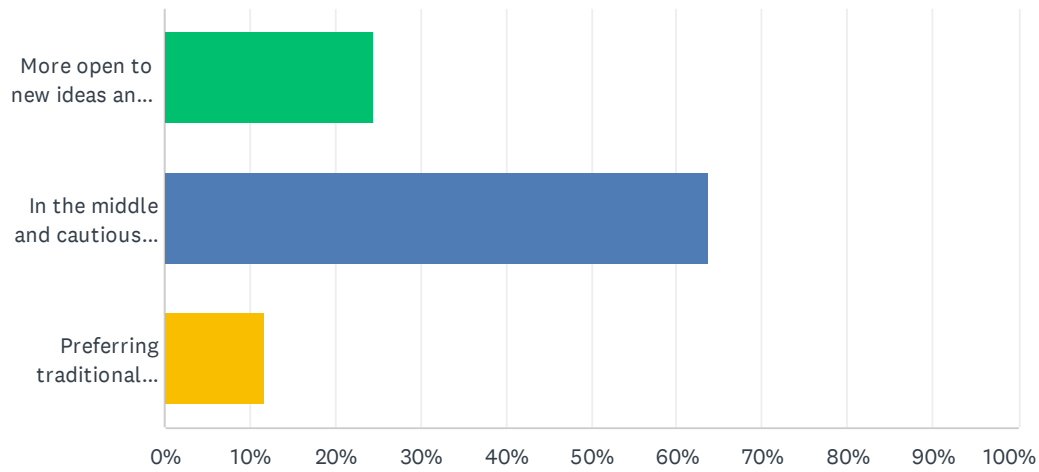
Answered: 565 Skipped: 0



ANSWER CHOICES	RESPONSES	
A Republican?	25.13%	142
A Democrat?	33.10%	187
Not really either (Independent)?	36.99%	209
Something else?	4.78%	27
TOTAL		565

## Q10 Do you see yourself as

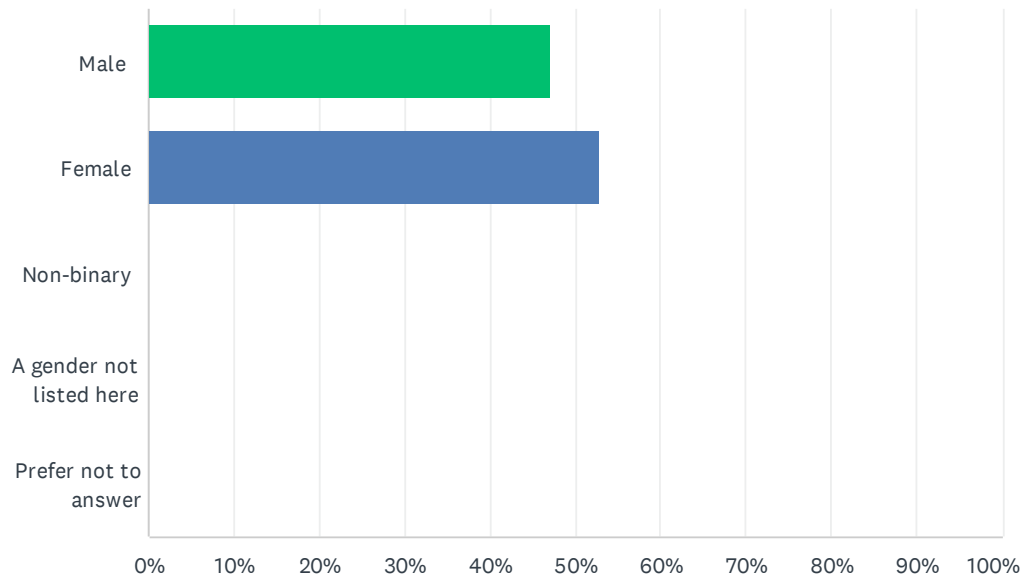
Answered: 232 Skipped: 333



ANSWER CHOICES	RESPONSES	
More open to new ideas and changes (liberal)?	24.57%	57
In the middle and cautious about change (moderate)?	63.79%	148
Preferring traditional ways and less change (conservative)?	11.64%	27
TOTAL		232

## Q1 Gender

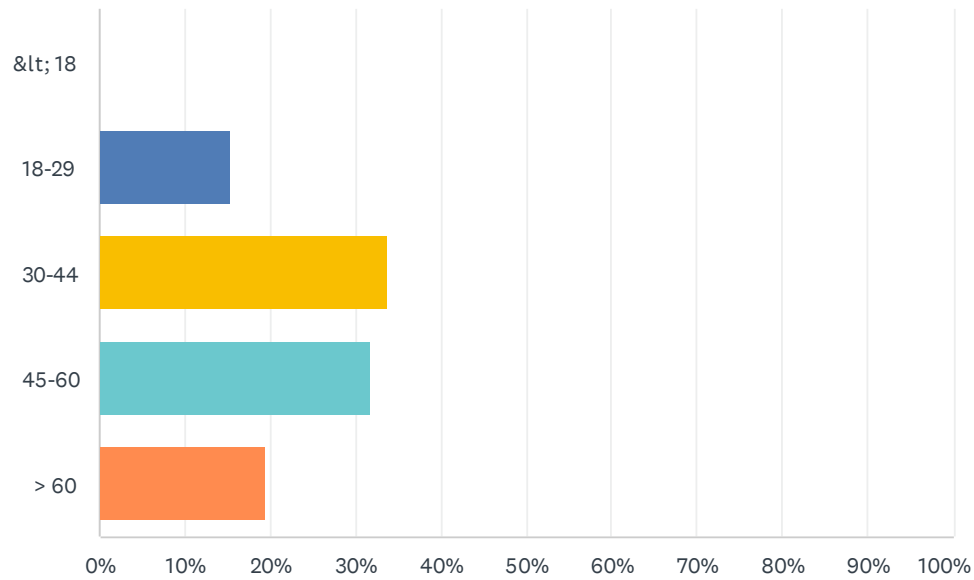
Answered: 559   Skipped: 6



ANSWER CHOICES	RESPONSES	
Male	47.23%	264
Female	52.77%	295
Non-binary	0.00%	0
A gender not listed here	0.00%	0
Prefer not to answer	0.00%	0
TOTAL		559

## Q2 Age

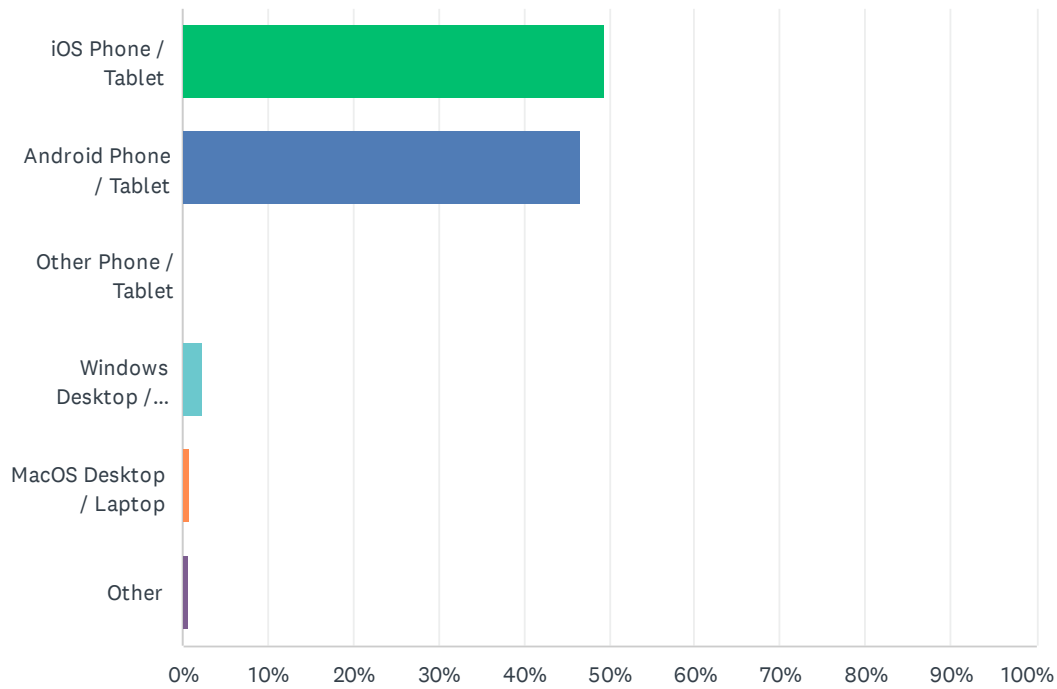
Answered: 559   Skipped: 6



ANSWER CHOICES	RESPONSES	
< 18	0.00%	0
18-29	15.38%	86
30-44	33.63%	188
45-60	31.66%	177
> 60	19.32%	108
TOTAL		559

## Q3 Device Type

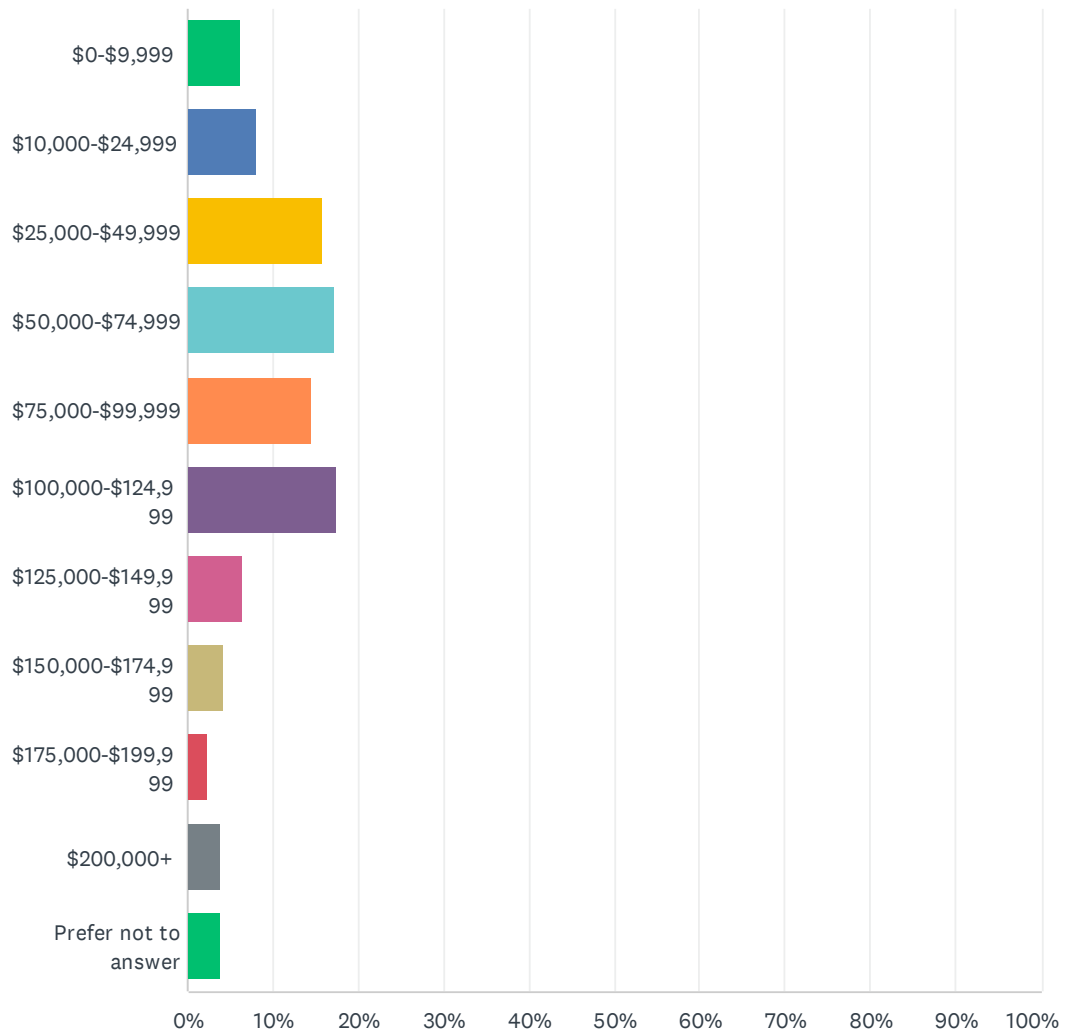
Answered: 559   Skipped: 6



ANSWER CHOICES	RESPONSES	
iOS Phone / Tablet	49.55%	277
Android Phone / Tablet	46.69%	261
Other Phone / Tablet	0.00%	0
Windows Desktop / Laptop	2.33%	13
MacOS Desktop / Laptop	0.89%	5
Other	0.54%	3
TOTAL		559

## Q4 Household Income

Answered: 559   Skipped: 6

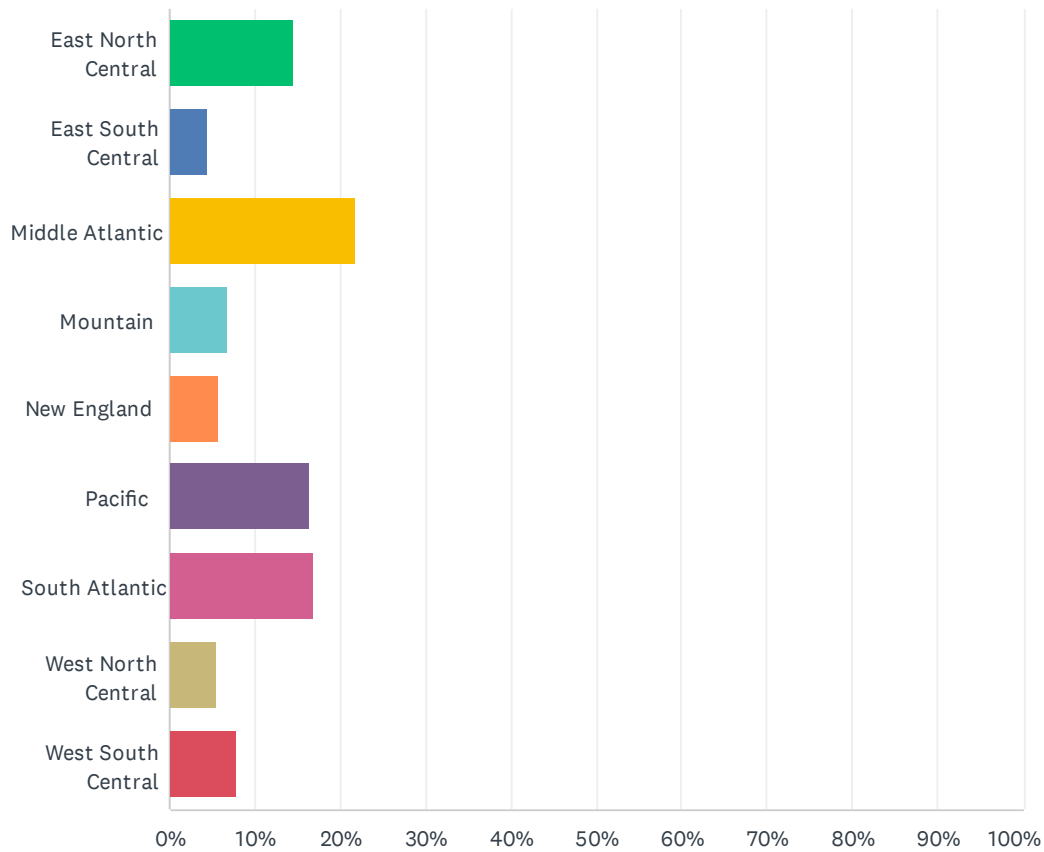


## Gun Policy Survey

ANSWER CHOICES	RESPONSES	
\$0-\$9,999	6.26%	35
\$10,000-\$24,999	8.05%	45
\$25,000-\$49,999	15.74%	88
\$50,000-\$74,999	17.17%	96
\$75,000-\$99,999	14.49%	81
\$100,000-\$124,999	17.53%	98
\$125,000-\$149,999	6.44%	36
\$150,000-\$174,999	4.29%	24
\$175,000-\$199,999	2.33%	13
\$200,000+	3.76%	21
Prefer not to answer	3.94%	22
TOTAL		559

## Q5 Major US Region

Answered: 550   Skipped: 15



ANSWER CHOICES	RESPONSES	
East North Central	14.55%	80
East South Central	4.55%	25
Middle Atlantic	21.82%	120
Mountain	6.73%	37
New England	5.82%	32
Pacific	16.36%	90
South Atlantic	16.91%	93
West North Central	5.45%	30
West South Central	7.82%	43
TOTAL		550