



Select Year

2016 2017 2018

EXECUTIVE DASHBOARD

Summary for 2017

\$3,845,515.02

Revenue

3,099

Total Units

688

Units

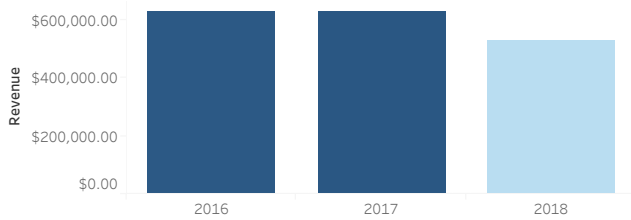
2,070

Customers

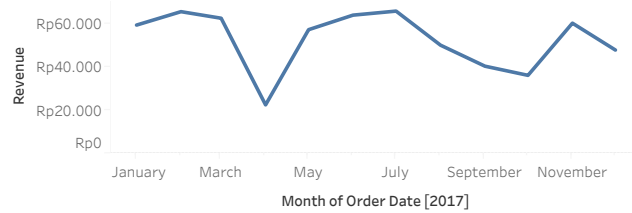
Profitability at a glance for CA Region

State
CA

Revenue/Year




Revenue/Month



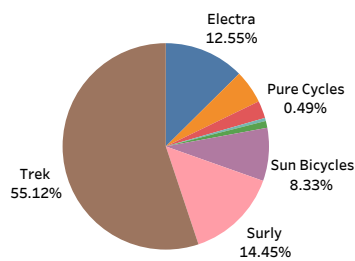
Revenue/State



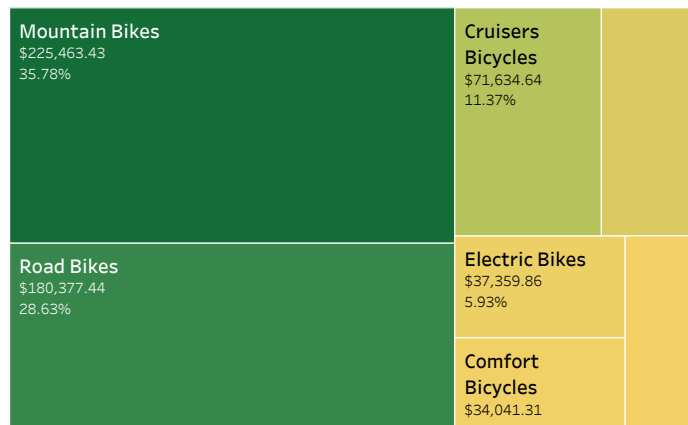
Revenue/Store



Revenue/Brand



Revenue/Category



Top Customers

Revenue Per Sales Rep

