

HR ANALYTIC DASHBOARD

Associates
Degree

Bachelor's
Degree

Doctoral Degree

High School

Master's Degree

Overall Employee

48

Attrirition

5

Attrirition Rate

10.42%

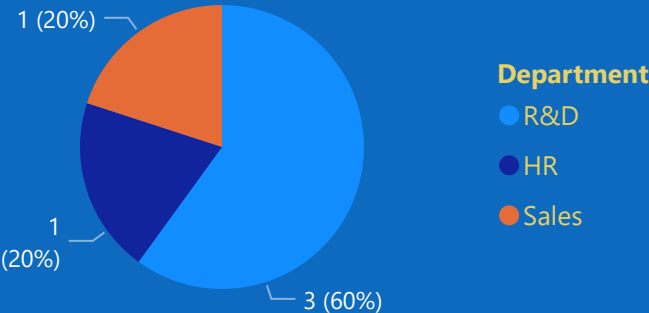
Attrirition Rate

43

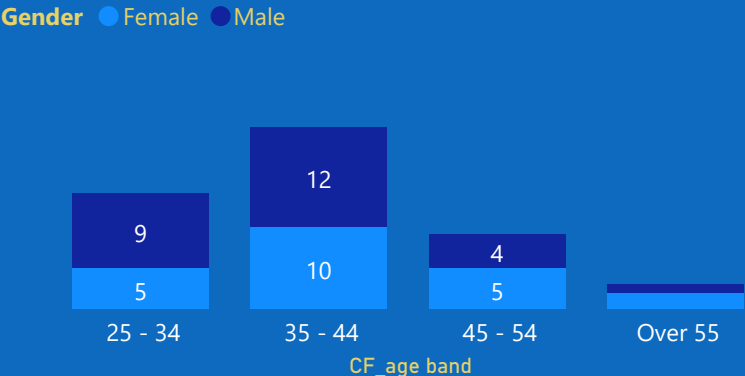
Attrirition Rate

40

Department wise Attrition



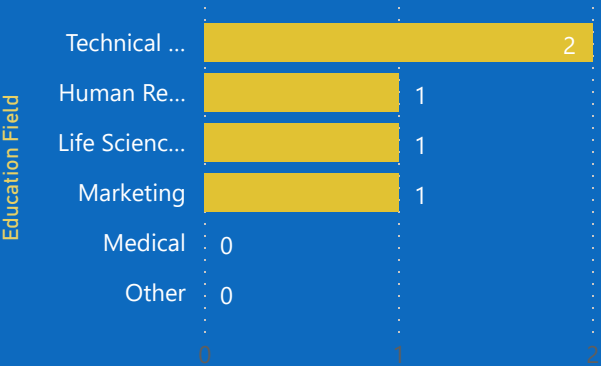
No of Employee by Age Group



Job Satisfaction Rating

Job Role	1	2	3	4	Total
Healthcare Representative		1	2		3
Human Resources	1		1	1	3
Laboratory Technician	2	1	1	1	5
Manager	1	2	1	1	5
Manufacturing Director	2	1		2	5
Research Director		3	3	1	7
Research Scientist		2	5	1	8
Total	10	15	14	9	48

Education Field Wise Attrition



Attrition Rate by Gender for Different Age Grups

