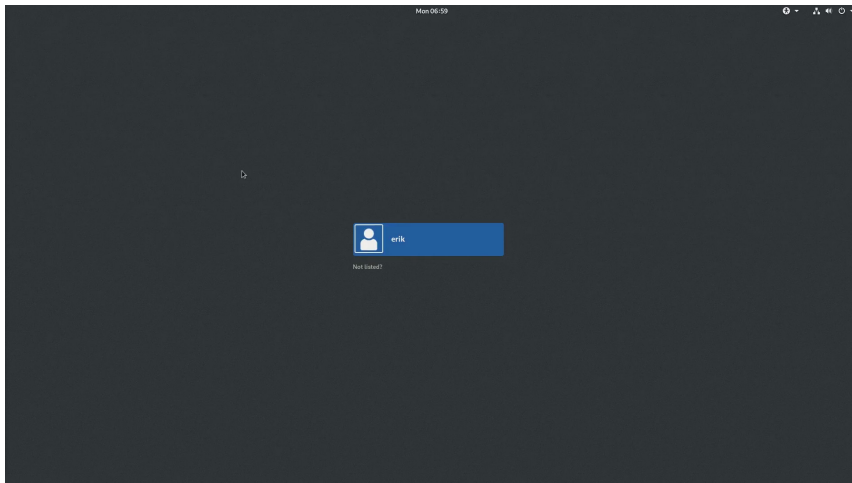


15 HOW TO CHANGE THE DISPLAY MANAGER FROM LIGHTDM TO GDM OR ANY OTHER – ANY DESKTOP

Feb 12, 2018 | AnyDesktop, ArcoLinuxD



You can use any display manager or login manager you want. There is no need to change to gdm because you are going to install the desktop gnome... but you can. It is the freedom of choice. And it is even not that hard.

We have chosen for lightdm a few months back when we started with ArcoLinuxD Budgie. Lightdm had proven itself already in ArchLabs and was stable. When we started with Budgie, gdm experienced glitches and decided to go for Lightdm.

It is also an advantage having one display manager for all desktops. That is something you already know. Every display manager will work differently. Have different settings.

How can we change the lightdm display manager to gdm display manager? It only takes two lines

LXQT IS OUT



DISTROHOP ALL YOU WANT WITH AN SSD BAY



YOU CAN ALWAYS REPAIR ARCOLINUX



RECENT POSTS

55 Switching between lightdm and sddm just became super easy starting from v20.2

February 18, 2020

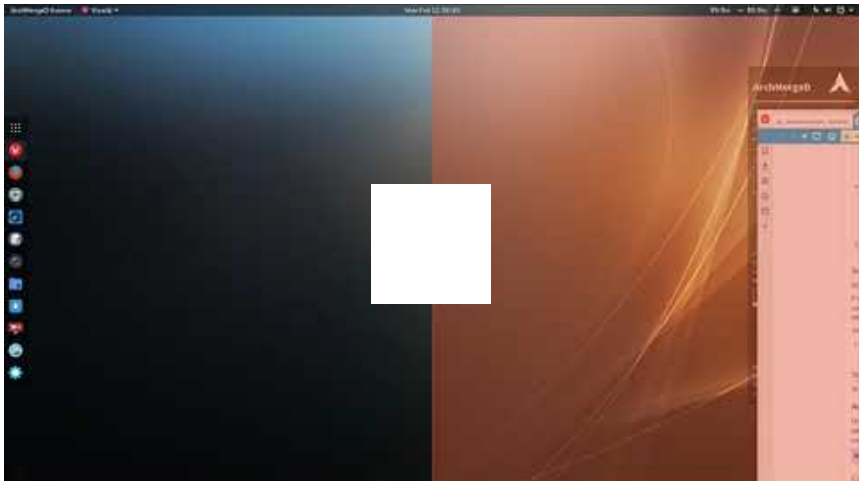
Changing the plasma menu – installing new plasma menus

February 16, 2020

Install ocs-url to easily install elements from kde store January 13, 2020

5 Choose between bios or uefi January 8, 2020

```
sudo pacman -S gdm
sudo systemctl enable gdm.service -f
```



SHARE:





< PREVIOUS

14 How to increase zsh’s functionality and change the configuration – any desktop

NEXT >

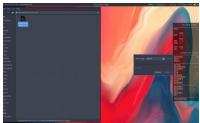
1 Installation of ArcoLinuxD
Awesome

RELATED POSTS



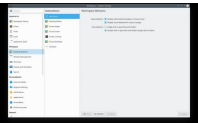
10 – how to change the gaps between windows in i3

November 10, 2017



15 How to burn an iso to usb on Herbstluftwm

October 12, 2019



11 Single click or double click to open files and folders in Plasma

November 8, 2018



1 Plasma challenge of November 2018

November 7, 2018

3 making our terminal transparent on Virtualbox – any desktop using picom.conf January 6, 2020

How to fix the cursor theme on Plasma – cursor is not applied everywhere January 5, 2020

10 use the power of arch-chroot when your computer crashes January 2, 2020

7 The actual installation of Arch Linux Phase 3 January 1, 2020

6 The actual installation of Arch Linux Phase 2 January 1, 2020

5 The actual installation of Arch Linux Phase 1 UEFI January 1, 2020

5 The actual installation of Arch Linux Phase 1 BIOS January 1, 2020

4 Downloading the iso and setting up virtual box January 1, 2020

3 Going over the help reading January 1, 2020

2 Going over the FAQ of the Arch Wiki January 1, 2020

1 How will we proceed with the installation of Arch Linux January 1, 2020

SuperFlex – Start with Plasma and add i3wm December 27, 2019

Need to know about scripts December 27, 2019

Easy way to learn about git and github December 27, 2019

9 – Why are the articles on ArcoLinuxD not ordered – any desktop December 27, 2019

How to install ArcoLinuxD December 27, 2019

TAG CLOUD

download gnome-
software thunar aio
fun scripting icons
termite fix settings
nautilus terminal
music pamac
keyboard hardware
printers dolphin help
theming atom
login installation arch
installation
archlinux script
display autologin
workflow spiceup

conky user software
nemo **anydesktop**
video github tty
compton autostart
shortcuts cloud