



Formação Power BI Analyst

Desafio de projeto da DIO

Sales Report

Selecione a data

01/09/2013

01/12/2014



118,73 Mi

Total de vendas

1,13 Mi

Unidades vendidas

9,21 Mi

Soma de Descontos

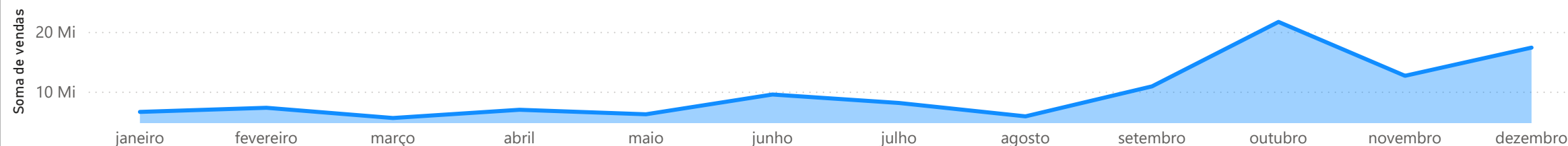
1,13 Mi

Unidades vendidas

101,83 Mi

Soma de COGS

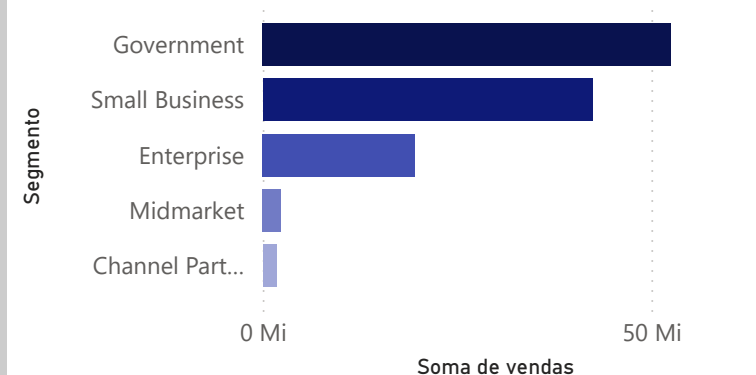
Soma de vendas por Mês



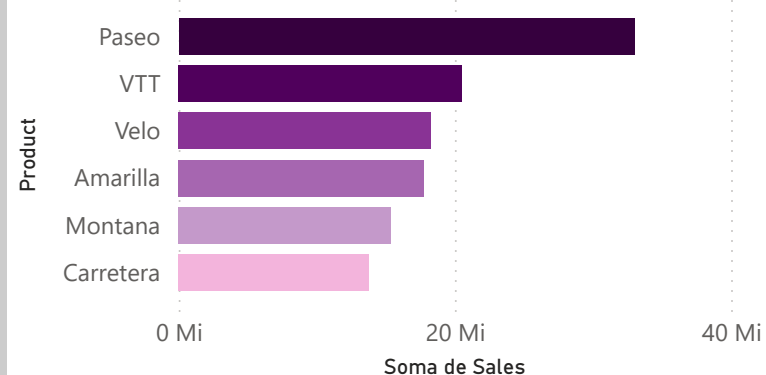
Soma de vendas por Segmento

Bar chart

Pier chart



Soma de Vendas por Produtos



Soma de vendas por País - map

Tree chart

Map chart





Formação Power BI Analyst

Desafio de projeto da DIO

Report de lucro Detalhado

2013

2014

Ano

2014

Country

Soma de Profit
16.893.702,26

2013
3.878.464,51

2014
13.015.237,75

Canada
2.725.557,11

France
2.969.688,61

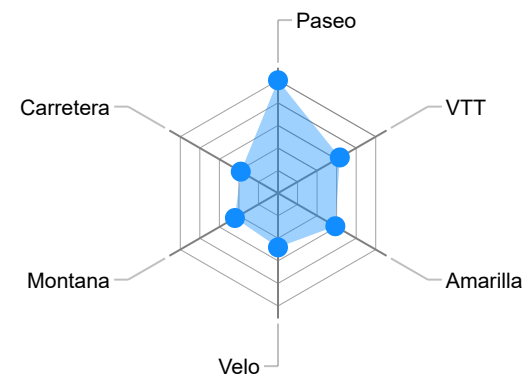
Germany
2.562.169,35

Mexico
2.314.852,85


United States of A...
2.442.969,84

Soma de Profit por Product

Axis ● Soma de Profit



Soma de Profit por Segment



Soma de Profit por Trimestre

● Aumentar ● Diminuir ● Total

