

Beijing Air Quality

Date and Time

3/10/2004

11/20/2004

7/22/2004

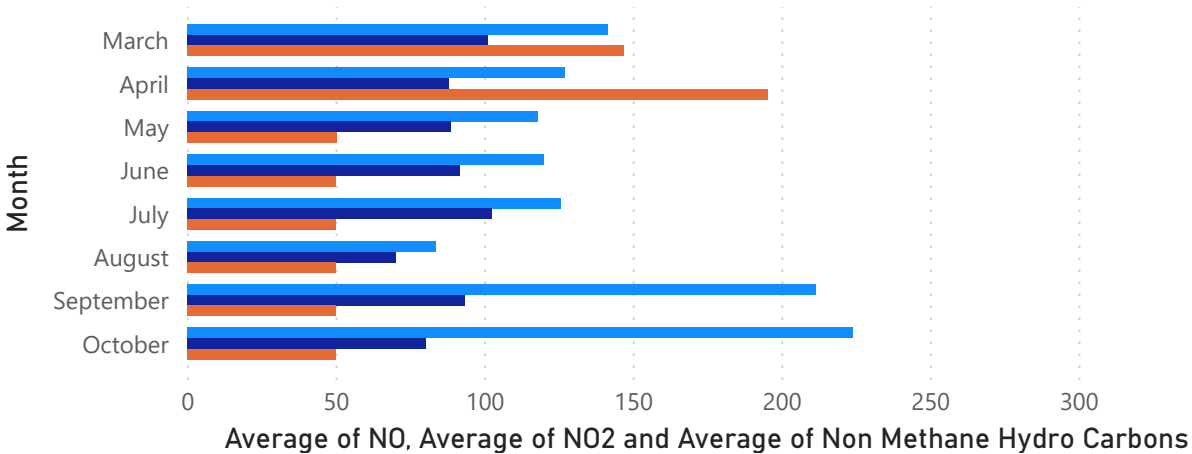
4:00:00 PM

9/12/2004

4:00:00 PM

Average Hourly Air Contents

● Average of NO ● Average of NO2 ● Average of Non Methane Hydro Carbons

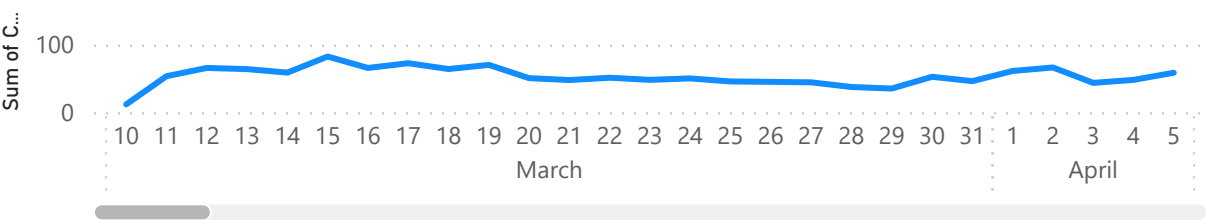


Year	Quarter	Month	Day	Average of Absolute Humidity
2004	Qtr 1	March	10	0.77
2004	Qtr 1	March	11	0.78
2004	Qtr 1	March	12	0.66
2004	Qtr 1	March	13	0.73
2004	Qtr 1	March	14	0.85
2004	Qtr 1	March	15	0.94
2004	Qtr 1	March	16	0.87
Total				1.18

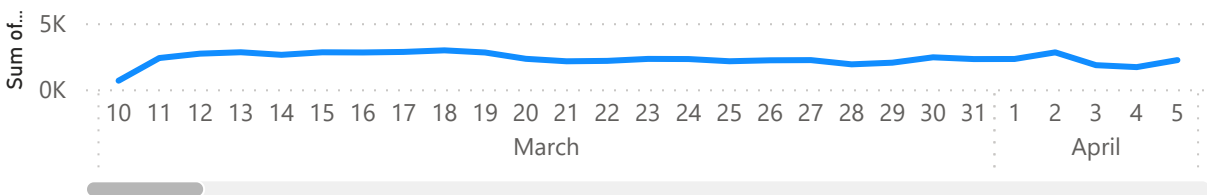
Hottest Day on Time

Most Humid Day

Sum of CO(GT) by Month and Day



Sum of NO2 by Month and Day



Percentage of Rare Compounds

