







































RAKK LAM-ANG Pro & ProBB

www.rakk.ph

Multimedia FN combination keys

 +  = Media Player	 +  = Play/Pause
 +  = Volume -	 +  = Next Track
 +  = Volume +	 +  = Open Email
 +  = Mute	 +  = Open Browser
 +  = CD Stop	 +  = Open Calculator
 +  = Previous Track	 +  = Pull-up Search
	 +  = Lock Win & APP









Lighting Control

 +  = Adjust the light brightness (+)
 +  = Adjust the light brightness (-)
 +  = Adjust the speed of the LED (slow)
 +  = Adjust the speed of the LED (fast)
 +  = Adjust the directions of the dynamic LED
 +  = Adjust the color of the LED









The LED indicators will flash 3 seconds when backlit running fastest /slowest and highest/lowest light brightness.

 +  = Press for 3 ~5 seconds to restore to factory settings.

Light Mode Switching Sequence (Loop)

 +  = Static, Single-Off, Single-ON
 +  = Rotate, Scroll, Roll
 +  = Fall, Colorful, Glitter
 +  = Ripples, Explode, Launch
 +  = Breath, Outward, Spectrum
 +  = Pulsate, Flow, Tilt


Game Keys Control

 +  = FPS Game = W/A/S/D/↑/↓/←/→
 +  = LOL game = Q/W/E/R/D/G/F/B/V/L -Ctrl /L-Alt /Tab/Space/1-6/Esc
 +  = 37keys office mode = A to Z /[,]/;/',./,///↑/↓/←/→
 +  = Record/store settings

To record light settings in GAME KEYS Mode:

Press FN + ~ after entering corresponding game mode; press FN + ~ into the custom record. Continuous press the same button to specify the color, and then continue to set other keys. complete set, Stored in accordance with FN + ~ again.

Multimedia Keys Control



• Win key lock (left side): when its light on ,win key is lock, when its light off , win key is un-lock .

To control Volume & Brightness

• When its light on , Use the roller bar to quickly adjust brightness , when its light off , Use the roller bar to quickly adjust volume.
USB Hub Port light control : FN+PAUSE BREAK
Three modes : light on / breath / off (default is light on)

 +  = Switch Bluetooth and wired mode.

(Default is wired mode) ,keyboard will stays on last mode when re-power on it.

The keyboard can connect 3 devices at the same time .simply shift by clicking FN+Q, FN+W and FN+E.

Pairing

Long press FN+P for 3-5 seconds into pairing mode. Letter "p" will flash continuously, connect keyboard with the device and letter "p" will stop flash.

FN+A: WINDOWS System mode
FN+S: MAC system mode

Auto-sleep mode : The keyboard will goes into sleep mode if it's not used after 5 mins and wake up by pressing any keys .