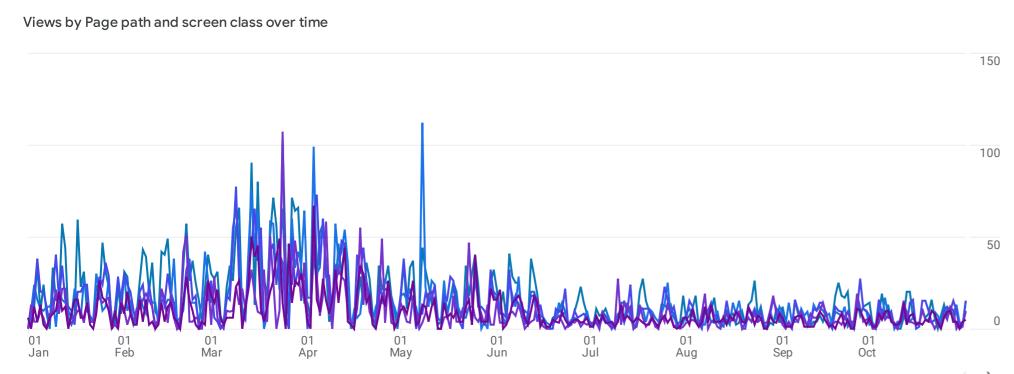
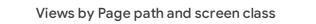
## Analytics 360 [GA4] VA.gov - Production

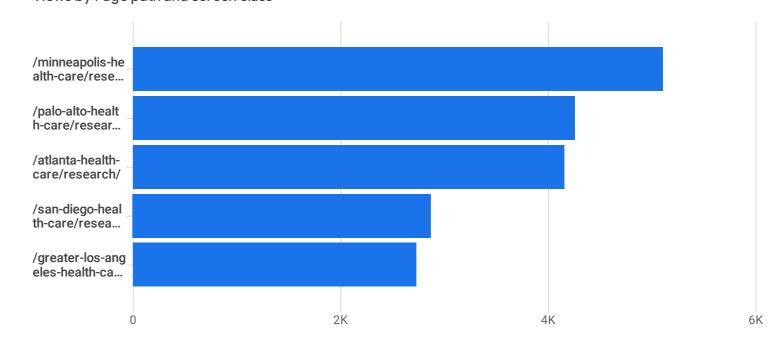
## A All Users (Add comparison +)

## Pages and screens: Page path and screen class 🔬 🔹

 $oldsymbol{P}$  Page path and screen clas...  $oldsymbol{X}$ 







🔷 /minneapolis-health-care/research/ 🔵 /palo-alto-health-care/research/ 🔵 /atlanta-health-care/research/ 🌑 /san-diego-health-care/research/ 🔵 /greater-los-angel

Page path and screen class 👻 🕇	↓ <u>Views</u>	Users	Views per user	Average engagement time	Event count All events 👻	Conversions All events 👻	Total revenue
	<b>53,073</b> 100% of total	<b>18,213</b> 100% of total	<b>2.91</b> Avg 0%	<b>Om 40s</b> Avg 0%	<b>110,470</b> 100% of total	0.00	\$0.0
/minneapolis-health-care/research/ /palo-alto-health-care/research/	4,258	1,571	2.86	0m 51s 0m 46s	9,129	0.00	\$0. \$0.
/atlanta-health-care/research/	4,157	1,093	3.80	0m 47s	8,584	0.00	\$0.
/san-diego-health-care/research/	2,872	884	3.25	0m 44s	5,198	0.00	\$0.
/greater-los-angeles-health-care/research/	2,729	1,022	2.67	0m 48s	5,953	0.00	\$0.
/puget-sound-health-care/research/ /durham-health-care/research/	2,427	959 816	2.53	0m 42s 0m 57s	4,662	0.00	\$0 \$0
/pittsburgh-health-care/research/	2,046	695	2.94	0m 34s	4,098	0.00	\$0
/san-francisco-health-care/research/	1,921	701	2.74	0m 41s	3,960	0.00	\$0
/philadelphia-health-care/research/	1,780	683	2.61	0m 45s	3,502	0.00	\$0
/north-florida-health-care/research/	1,744	558	3.13	0m 39s	3,291	0.00	\$0
/providence-health-care/research/ /boston-health-care/research/	1,564	601 571	2.60	0m 40s 0m 34s	3,348 3,192	0.00	\$0
/boston-health-care/research/ /charleston-health-care/research/	1,381	531	2.60	0m 41s	2,615	0.00	\$0
/birmingham-health-care/research/	1,188	345	3.44	0m 19s	2,031	0.00	\$0
/northern-california-health-care/research/	1,156	411	2.81	0m 35s	2,202	0.00	\$0
/tuscaloosa-health-care/research/	1,061	323	3.28	0m 52s	2,139	0.00	\$0
/eastern-colorado-health-care/research/ /long-beach-health-care/research/	882	363	2.25	0m 28s 0m 34s	2,055	0.00	\$0
/syracuse-health-care/research/	776	282	2.75	0m 34s	1,394	0.00	\$0
/bedford-health-care/research/	771	314	2.46	0m 32s	1,635	0.00	\$0
/madison-health-care/research/	763	309	2.47	0m 18s	1,444	0.00	\$0
/detroit-health-care/research/	641	333	1.92	0m 13s	1,344	0.00	\$0
/coatesville-health-care/research/ /spokane-health-care/research/	622 588	132 215	4.71 2.73	0m 26s 0m 23s	1,004	0.00	\$0
/spokane-health-care/research/ /western-new-york-health-care/research/	588	215	2.73	0m 23s 0m 35s	1,024	0.00	\$0
/albany-health-care/research/	526	242	2.17	0m 34s	1,081	0.00	\$(
/central-arkansas-health-care/research/	472	189	2.50	0m 23s	941	0.00	\$0
/finger-lakes-health-care/research/	437	211	2.07	0m 39s	797	0.00	\$(
/salt-lake-city-health-care/research/	427	160	2.67	0m 23s	929	0.00	\$(
/wilmington-health-care/research/	400	154	2.60	0m 30s	664	0.00	\$(
/hines-health-care/research/ /kansas-city-health-care/research/	319 312	119	2.68	0m 33s 0m 18s	664	0.00	\$0
/tennessee-valley-health-care/research/	299	174	1.72	0m 30s	707	0.00	\$(
/portland-health-care/research/	287	120	2.39	0m 14s	650	0.00	\$(
/connecticut-health-care/research/	238	106	2.25	0m 19s	607	0.00	\$0
/cincinnati-health-care/research/	235	100	2.35	0m 29s	555	0.00	\$0
/loma-linda-health-care/research/	185	98	1.89	0m 18s	468	0.00	\$(
/cheyenne-health-care/research/ /white-river-junction-health-care/research/	182	68 58	2.68	0m 03s 0m 17s	293 359	0.00	\$0
/maryland-health-care/research/	172	85	2.02	0m 23s	424	0.00	\$0
/st-louis-health-care/research/	172	71	2.42	0m 14s	403	0.00	\$(
/west-palm-beach-health-care/research/	169	76	2.22	0m 28s	407	0.00	\$0
/milwaukee-health-care/research/	157	71	2.21	0m 21s	396	0.00	\$0
/washington-dc-health-care/research/	141	62	2.27	0m 14s	318	0.00	\$(
/phoenix-health-care/research/ /new-mexico-health-care/research/	133	63 54	2.11	0m 13s 0m 22s	320 295	0.00	\$0
/dayton-health-care/research/	123	51	2.41	0m 21s	270	0.00	\$(
/indiana-health-care/research/	120	59	2.03	0m 10s	295	0.00	\$0
/manchester-health-care/research/	120	47	2.55	0m 05s	221	0.00	\$0
/new-york-harbor-health-care/research/	111	65	1.71	0m 11s	305	0.00	\$(
/memphis-health-care/research/ /lexington-health-care/research/	109	49 50	2.22	0m 33s 0m 10s	264 270	0.00	\$0
/oklahoma-city-health-care/research/	103	51	2.00	0m 22s	270	0.00	\$(
/chicago-health-care/research/	77	38	2.03	0m 08s	183	0.00	\$(
/columbia-missouri-health-care/research/	71	43	1.65	0m 15s	200	0.00	\$(
/southern-nevada-health-care/research/	59	32	1.84	0m 24s	142	0.00	\$0
/central-ohio-health-care/research/	57	28	2.04	0m 12s	139	0.00	\$(
/louisville-health-care/research/ /southern-arizona-health-care/research/	56	29	2.84	0m 11s 0m 09s	145	0.00	\$(
/southern-arizona-nealth-care/research/	52	31	1.68	0m 09s	108	0.00	\$1
/wilkes-barre-health-care/research/	37	22	1.68	0m 05s	92	0.00	\$(
/clarksburg-health-care/research/	33	19	1.74	0m 02s	96	0.00	\$(
/maine-health-care/research/	33	20	1.65	0m 10s	88	0.00	\$0
/central-western-massachusetts-health-care/research/	32	21	1.52	0m 05s	82	0.00	\$(
/st-cloud-health-care/research/ /wichita-health-care/research/	31	20	1.55	0m 14s 0m 04s	85	0.00	\$0
/tomah-health-care/research/	29	19	1.61	0m 06s	77	0.00	\$(
/battle-creek-health-care/research/	28	18	1.56	0m 17s	82	0.00	\$(
/northeast-ohio-health-care/research/	28	14	2.00	0m 02s	71	0.00	\$
/eastern-kansas-health-care/research/	27	17	1.59	0m 06s	68	0.00	\$
/northern-arizona-health-care/research/	27	18	1.50	0m 06s	74	0.00	\$(
/shreveport-health-care/research/ /beckley-health-care/research/	27 26	18	1.50	0m 09s 0m 04s	76	0.00	\$1
/marion-health-care/research/	26	15	1.73	0m 14s	67	0.00	\$(
/walla-walla-health-care/research/	25	16	1.56	0m 06s	69	0.00	\$0
/illiana-health-care/research/	23	16	1.44	0m 05s	64	0.00	\$0
/huntington-health-care/research/	22	16	1.38	0m 03s	68	0.00	\$(
/martinsburg-health-care/research/	21	14	1.50	0m 01s	62	0.00	\$(
/iron-mountain-health-care/research/	20	14	1.43	0m 01s	56	0.00	\$(
/northern-indiana-health-care/research/ /chillicothe-health-care/research/	20	15	1.33	0m 03s 0m 01s	54	0.00	\$0
/mountain-home-health-care/research/	16	12	1.33	0m 06s	62	0.00	\$(
/saginaw-health-care/research/	14	9	1.56	0m 04s	37	0.00	\$(
/albanyu-health-care/research/	4	1	4.00	0m 08s	8	0.00	\$0
/sf-health-care/research/	4	1	4.00	0m 00s	4	0.00	\$0
/sierra-nevada-health-care/research/	2	1	2.00	0m 08s	3	0.00	\$0
/central-alabama-health-care/research/	1	1	1.00	0m 04s	7	0.00	\$0

This year (Jan - Today) Jan 1 - Oct 30, 2023 🔻