

Derek Kim

iOS & Flutter Developer

Calgary, AB Canada • +1-587-973-5454 • dk@derek.kim

linkedin.com/in/derekhskim

github.com/derekhskim

WORK EXPERIENCE

Flutter Developer - The Finest Artist

Aug 2022 – Present

- Developed Sleep Timer mobile application from scratch with experienced professionals, including a Google engineer and a Woowa Bros designer by participating in daily engineering sprints and weekly product team meetings.
- Developed most of the UI with various custom views: expandable floating sheet, expandable toggle item, and etc.
- Implemented key features including media control, notifications, shared preferences, and localizations.
- Designed and implemented user onboarding experience: user guide pages, in-app review dialog, and permission handling.

PROJECT

iOS Developer - MKTFY

Jan 2023 – Apr 2023

- Developed an entire marketplace iOS app including sign in/up process, forget password, marketplace homepage, filtering/categorizing/searching products, product detail, product upload/delete, my listing, notifications, and etc.
- Worked with designers, backend developers, and PMs and applied agile methodology with Jira and daily scrum.
- Designed APIs with colleague developers and developed a custom network management system to handle communication with the backend server.
- Used various frameworks and toolkits including UIKit, Coordinator, PhotosUI, MessageUI, Kingfisher, and Auth0
- Created multiple custom views that are widely reused such as drop down, alerts, image carousel, and image picker.

iOS Developer - Tip Calculator

Apr 2023 – Apr 2023

- Developed the entire app in MVVM design pattern and used Combine, UIKit, SnapKit, and AVFoundation.
- Used CombineCocoa and Snapshot to unit test codes, app screens, and use case scenarios.

iOS Developer - Stock Average & Profit Calculator

Dec 2022 – Feb 2023

- Developed the entire app and implemented stacks, forms, navigation controls, and tabs by using SwiftUI.
- Used StoreKit to implement in-app purchase and integrated Google Ads for banner advertisement.

Flutter Developer - Calendar Scheduler

Dec 2022 – Jan 2023

- Developed the entire app and implemented bottom sheet, custom text fields, schedule cards and banners.
- Used SQLite with third-party libraries, Drift, to store data: user's schedule and other personalized settings.

Flutter Developer - Pitch Perfect

May 2022 – Jul 2023

- Developed the entire app and deployed the app to both Google Play and Apple App Store with more than 1K downloads.
- Integrated Pitch Detector, Pitch Up, and Flutter Audio Capture to perfectly detect the human voice and instrument pitch.

EDUCATION

iOS Developer Bootcamp - Launchpad by Vog

Jan 2023 – Apr 2023

Completed an immersive iOS bootcamp program, and gained hands-on experience in advanced iOS development.

Related courses: Swift programming, Git, MVC/MVVM design pattern, Jira product management, communicating with APIs, concurrency programming, push notifications, UIKit and SwiftUI, debugging and unit testing

Seattle Central College - Associate's of Arts - Business Administration

Sep 2014 – Jun 2016

Graduated with GPA: 3.92 - Dean's List | President's List

COURSES & CERTIFICATION

Took 8 online programming courses and received 8 certifications: linkedin.com/in/derekhskim/details/certifications

SKILLS

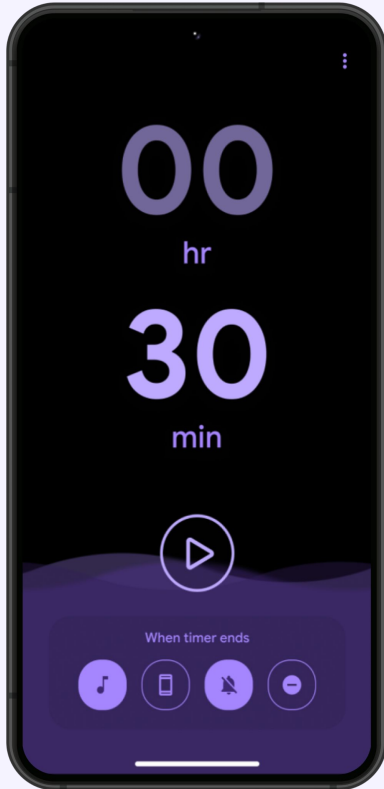
iOS Development iOS, Swift, Xcode, UIKit, SwiftUI, Combine, Snapshot, Core Data

Flutter Development Flutter, Dart, Android Studio, Riverpod

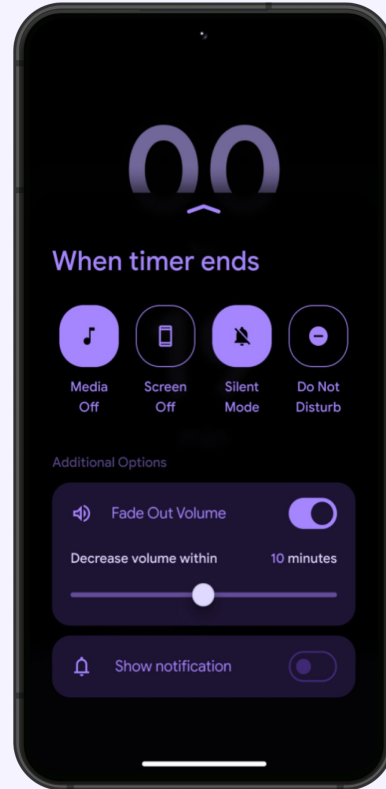
Tools and Frameworks Git, Firebase, Jira, Python, Flask

Sleep Timer [\(Download App from Play Store\)](#)

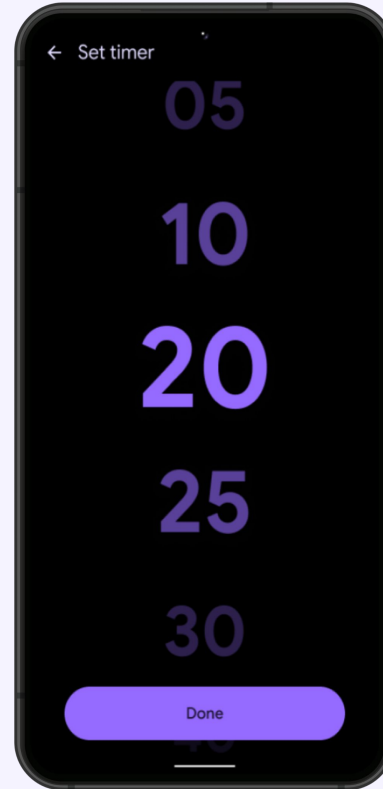
Sleep Timer is a timer application that turns off music, video, screen, or put the device on silent mode and do not disturb mode.



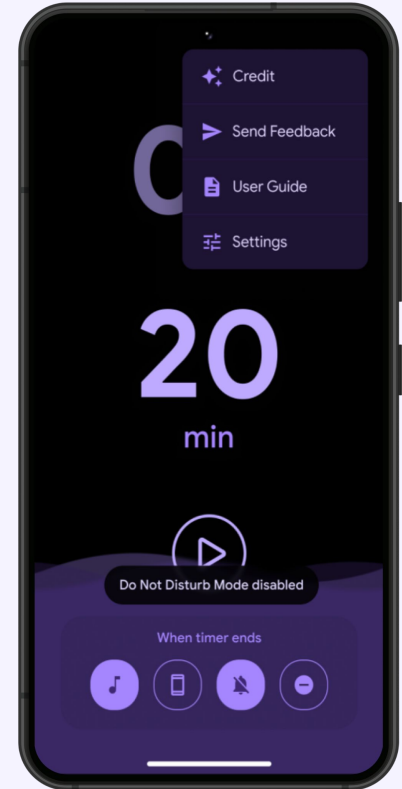
Home



Settings



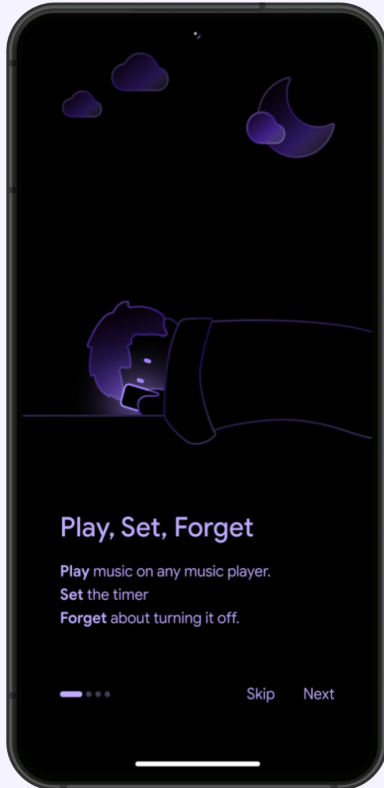
Time Picker



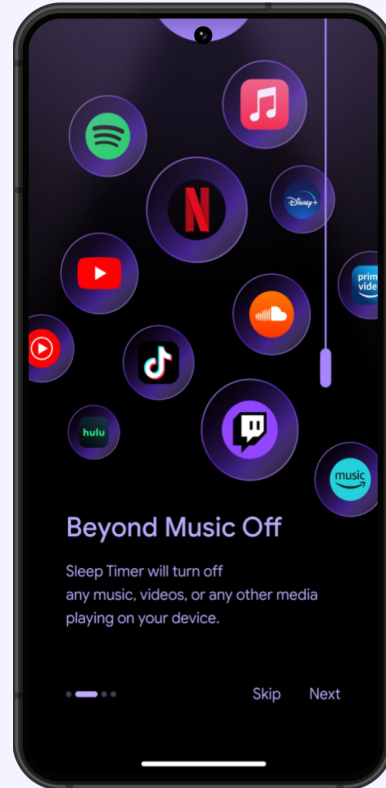
Popup Menu

Sleep Timer [\(Download App from Play Store\)](#)

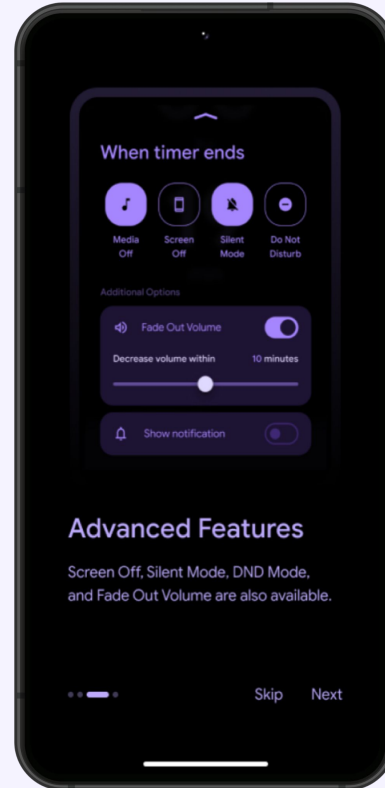
Onboarding Flow: Onboarding pages greets new users along with a thorough walkthrough of the application's features.



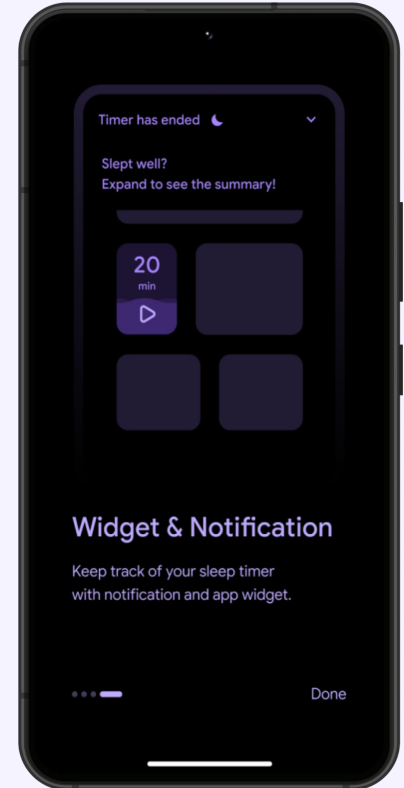
User Guide - Page 1



User Guide - Page 2



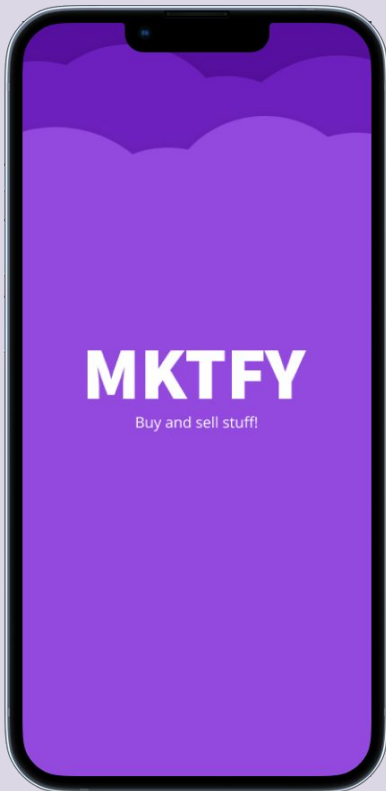
User Guide - Page 3



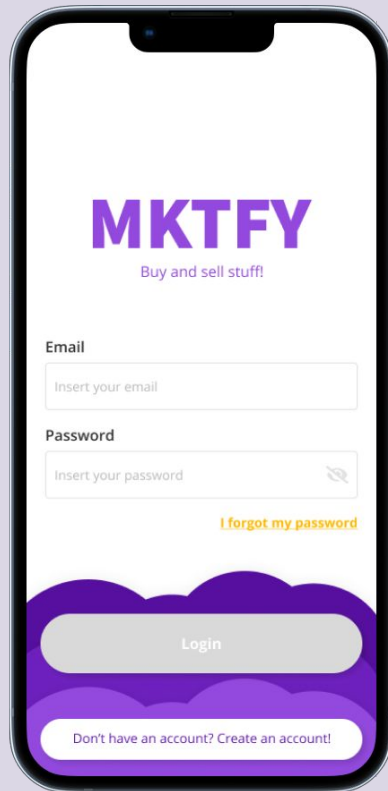
User Guide - Page 4

MKTFY - Market 4 You! (Open Source: [Github](#))

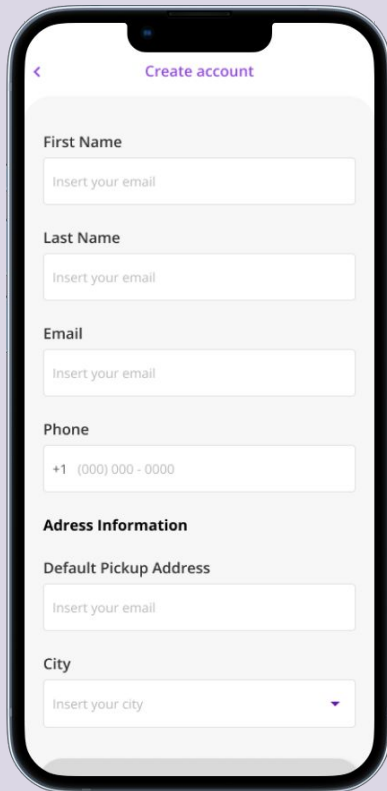
Login Flow: Splash Screen, User Login Page, Account Registration, Creating Password, and Forget Password page.



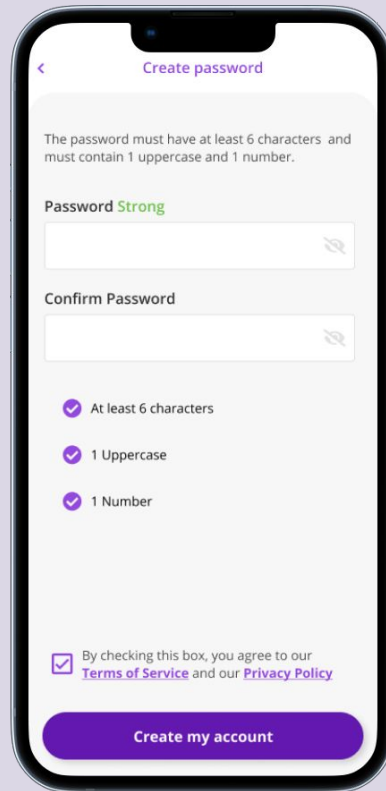
Splash Screen



Login Page



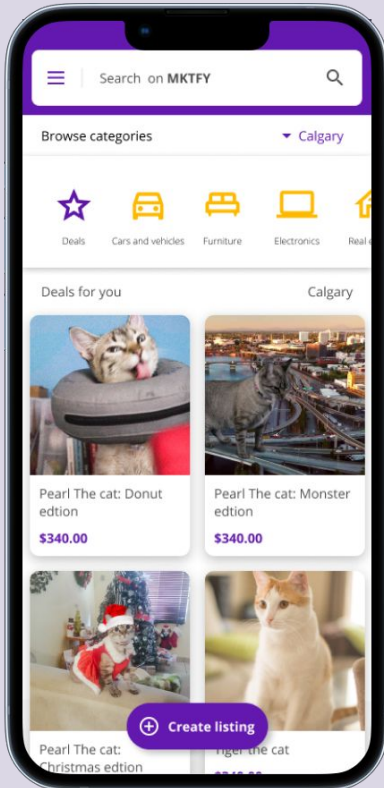
Account Registration



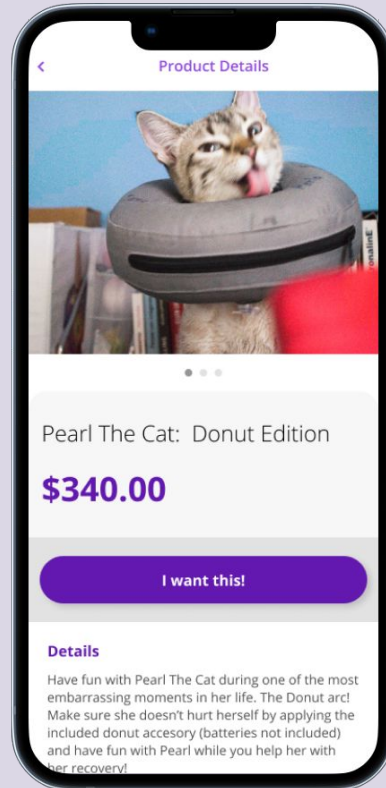
Create Password

MKTFY - Market 4 You! (Open Source: [Github](#))

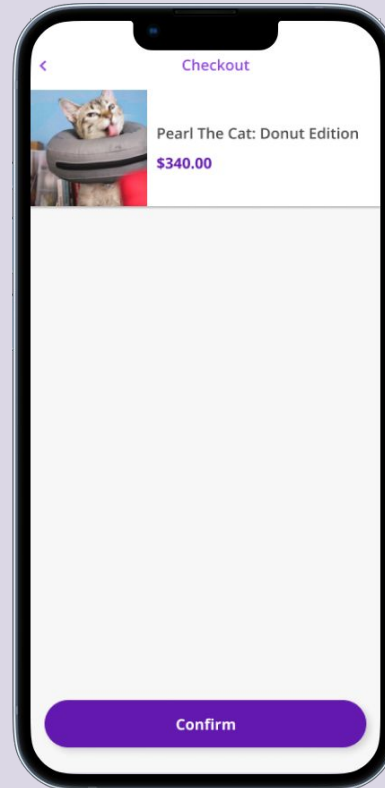
Dashboard and Purchase: Main Dashboard page with searchable features by keyword, category and city, Product Details, Checkout and Pickup Information page.



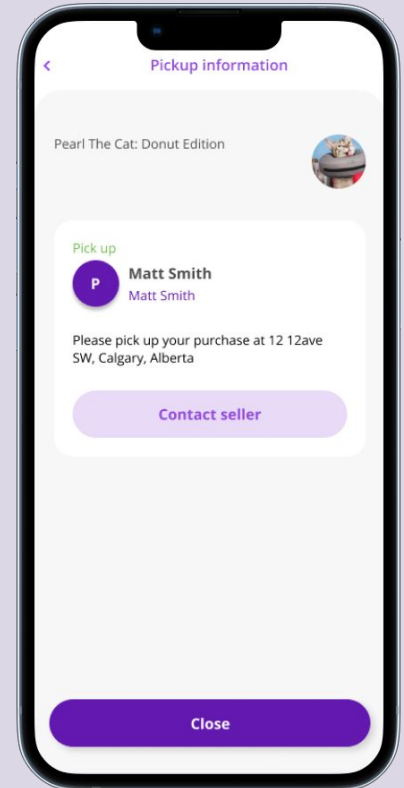
Dashboard



Product Details



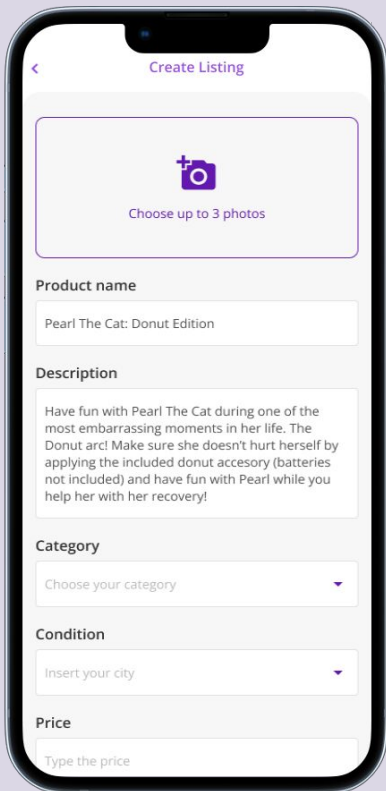
Checkout



Pickup Information

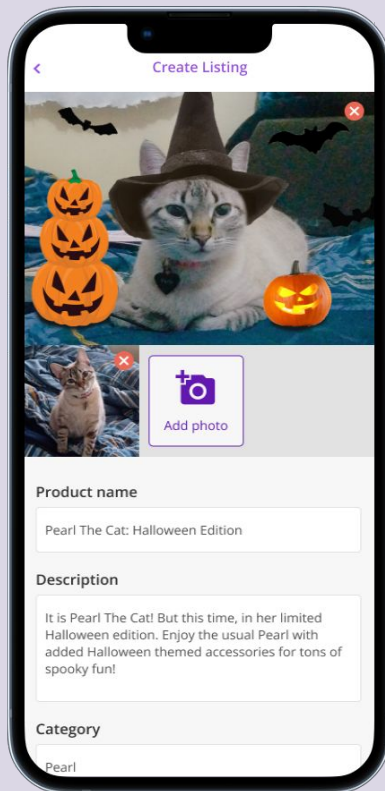
MKTFY - Market 4 You! (Open Source: [Github](#))

Create Listing: Create Listing with or without images, Confirmation page and My Listing Detail page.



The 'Create Listing' form is displayed on a smartphone screen. It features a title bar with a back arrow and the text 'Create Listing'. Below the title bar is a photo selection area with a camera icon and the text 'Choose up to 3 photos'. The form is divided into several sections: 'Product name' with a text input field containing 'Pearl The Cat: Donut Edition'; 'Description' with a text area containing a paragraph about Pearl The Cat; 'Category' with a dropdown menu showing 'Choose your category'; 'Condition' with a dropdown menu showing 'Insert your city'; and 'Price' with a text input field containing 'Type the price'.

Create Listing

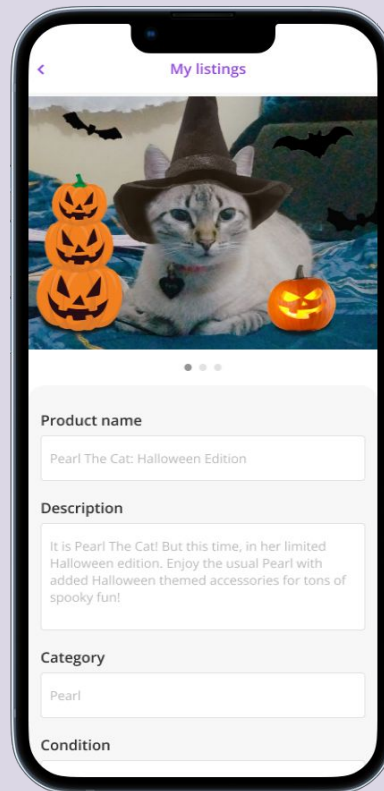


The 'Create Listing with Images' screen shows the same form as the previous one, but with two images added. The top image is a cat wearing a witch hat, and the bottom image is a cat wearing a donut. The 'Product name' field now contains 'Pearl The Cat: Halloween Edition'. The 'Description' field contains a paragraph about Pearl The Cat's Halloween edition. The 'Category' field contains 'Pearl'.

Create Listing w/ Images



Confirmation Animation

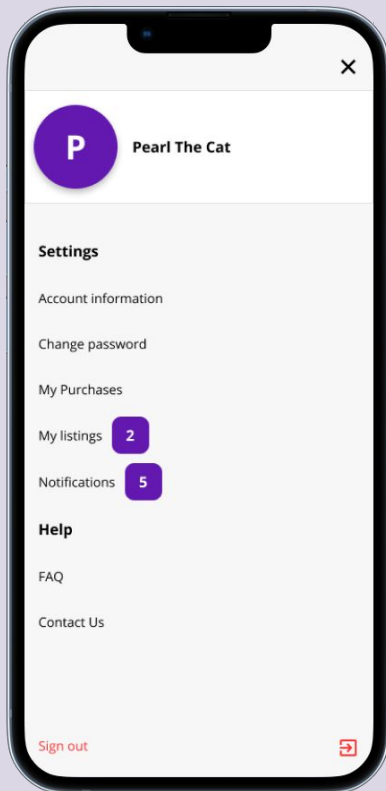


The 'My Listing Detail' screen shows the listing details for the 'Pearl The Cat: Halloween Edition'. It features a title bar with a back arrow and the text 'My listings'. Below the title bar is a photo of the cat wearing a witch hat. The listing details include the 'Product name' (Pearl The Cat: Halloween Edition), 'Description' (It is Pearl The Cat! But this time, in her limited Halloween edition. Enjoy the usual Pearl with added Halloween themed accessories for tons of spooky fun!), 'Category' (Pearl), and 'Condition'.

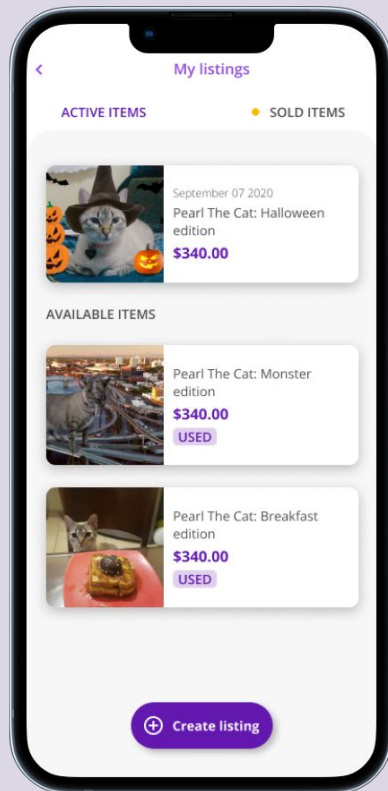
My Listing Detail

MKTFY - Market 4 You! (Open Source: [Github](#))

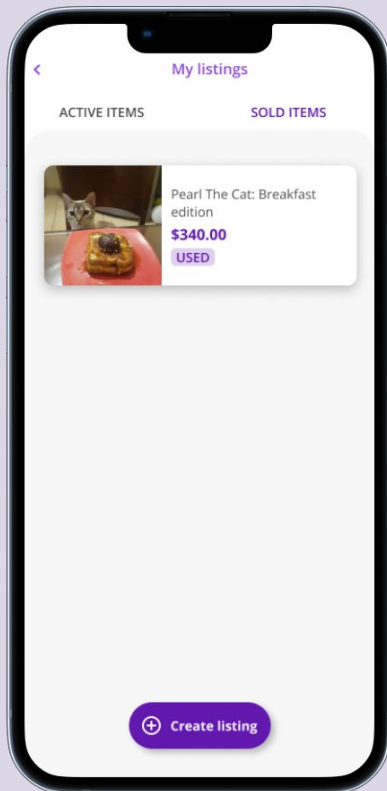
Menu and Listings: Dashboard Menu, and list of user's own listings and purchases.



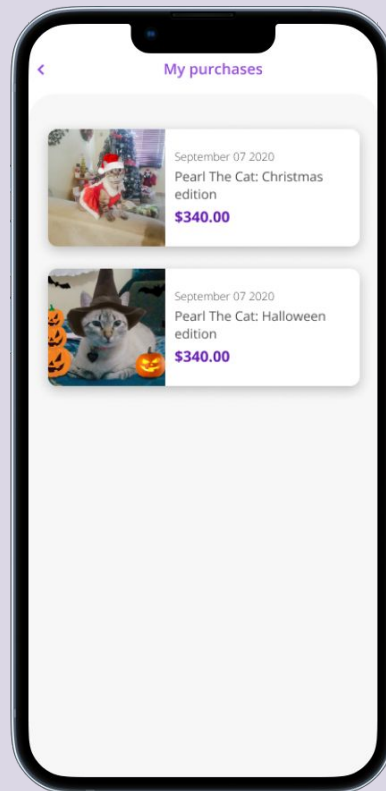
Dashboard Menu



My Listings - Available



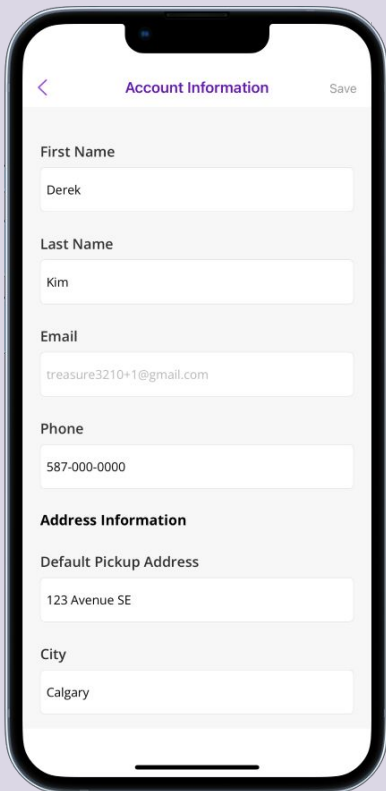
My Listings - Sold



My Purchases

MKTFY - Market 4 You! (Open Source: [Github](#))

Account Information: Account Information (change user information), Update Password, Notifications, and Contact Us page.



Account Information

Save

First Name

Derek

Last Name

Kim

Email

treasure3210+1@gmail.com

Phone

587-000-0000

Address Information

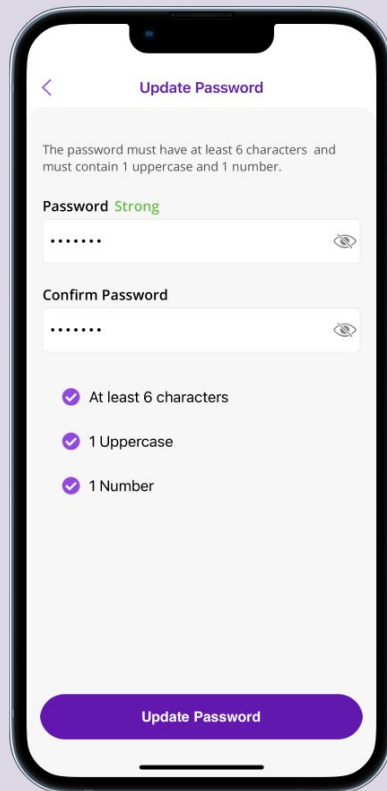
Default Pickup Address

123 Avenue SE

City

Calgary

Account Information



Update Password

The password must have at least 6 characters and must contain 1 uppercase and 1 number.

Password **Strong**

.....

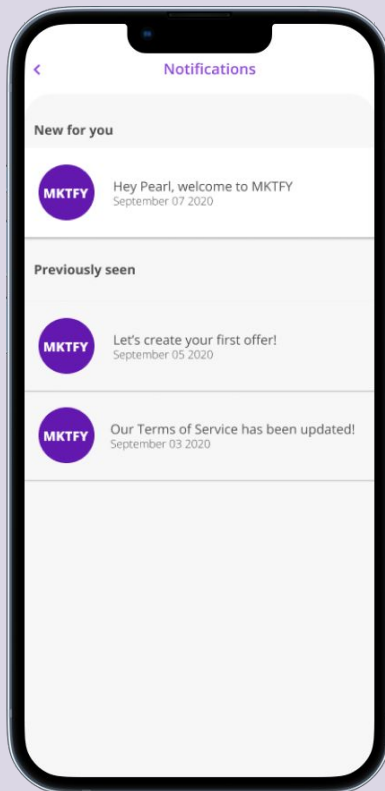
Confirm Password

.....

- ✓ At least 6 characters
- ✓ 1 Uppercase
- ✓ 1 Number

Update Password

Update Password



Notifications

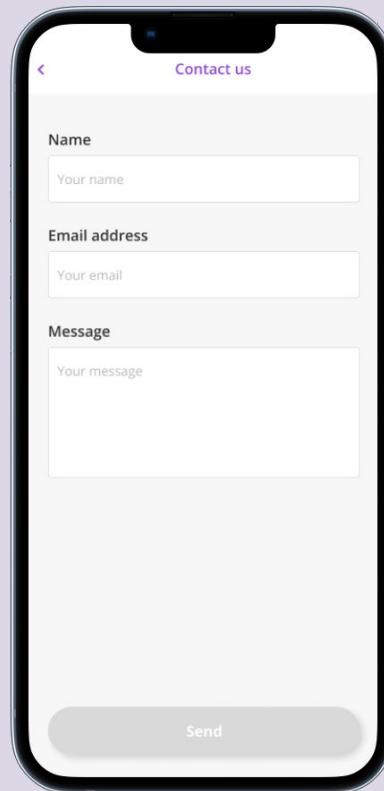
New for you

- MKTFY** Hey Pearl, welcome to MKTFY
September 07 2020

Previously seen

- MKTFY** Let's create your first offer!
September 05 2020
- MKTFY** Our Terms of Service has been updated!
September 03 2020

Notifications



Contact us

Name

Your name

Email address

Your email

Message

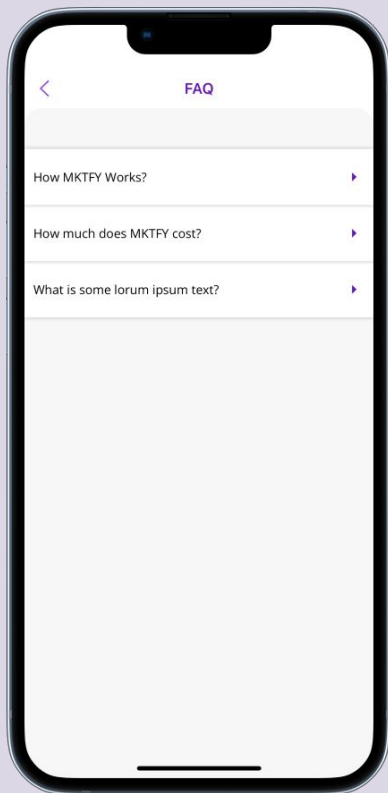
Your message

Send

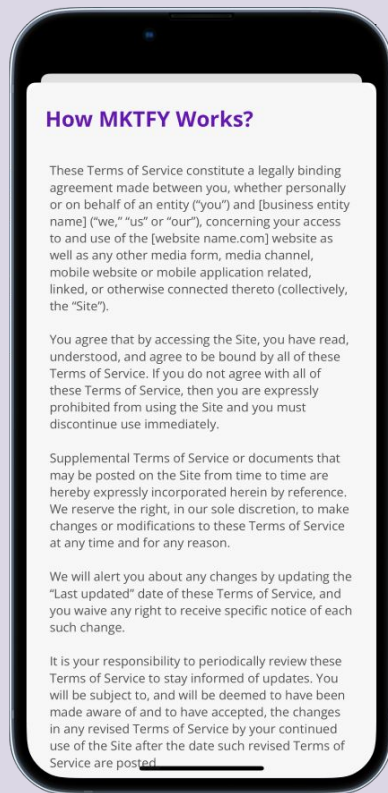
Contact Us

MKTFY - Market 4 You! (Open Source: [Github](#))

FAQ: List of FAQs are managed in the admin panel and displayed directly on the user's screen.



FAQ Questions List

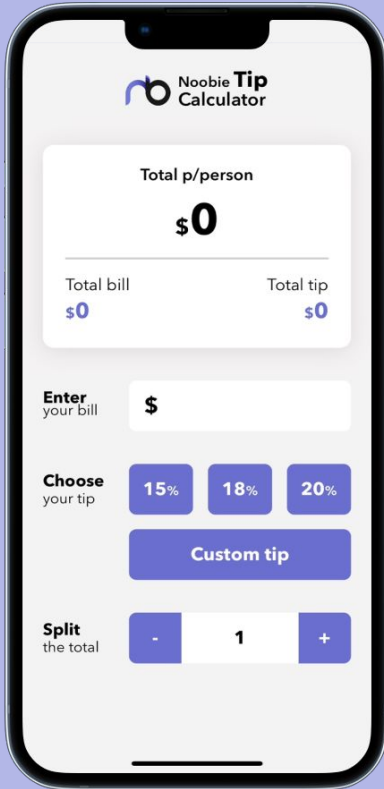


FAQ Answer Page

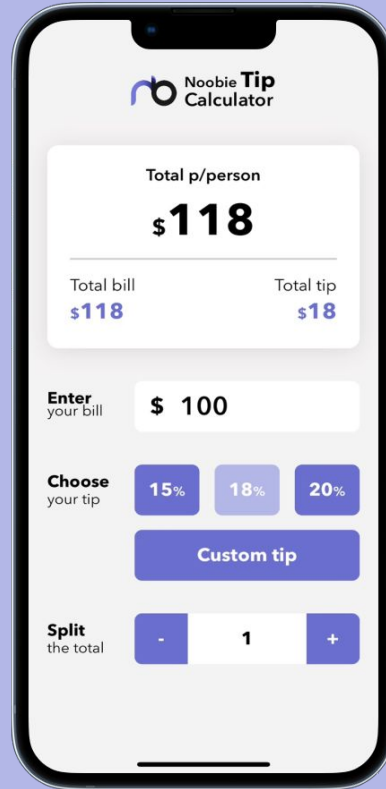
Tip Calculator

(Open Source: [Github](#))

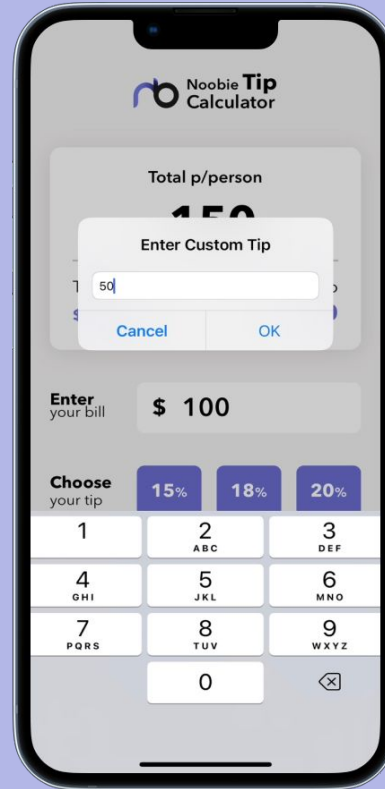
Tip Calculator is an app that calculates the tip from the given total amount.



Home



Tip Calculation



Custom Tip Input

Stock Average & Profit Calculator [\(Open Source: Github\)](#)

Stock Average & Profit Calculator is a SwiftUI app which can be used to calculate average and profit from user's stock portfolio.

The screenshot shows the 'Stock Calculator' app interface for the 'Average Calculator' screen. At the top right is a 'Tip Me' button. The title 'Stock Calculator' is centered. Below it, 'STOCK AVERAGE CALCULATOR' is displayed. There are two input sections: the first for 'Amount of stocks purchased' and 'Purchase price', and the second for 'Number of shares purchased' and 'Purchase price'. Below these are three buttons: 'Add another stock', 'Calculate', and 'Reset'. At the bottom, there are two icons: a summation symbol Σ labeled 'Average' and a percentage symbol $\%$ labeled 'Profit'.

Home - Average Calculator

The screenshot shows the 'Stock Calculator' app interface for the 'Profit Calculator' screen. At the top right is a 'Tip Me' button. The title 'Stock Calculator' is centered. Below it, 'STOCK PROFIT CALCULATOR' is displayed. There are three input fields: 'Number of shares purchased', 'Purchase price', and 'Sell price'. Below these is a 'PROFIT / LOSS' section showing '0.00'. At the bottom is a 'Reset' button. At the bottom, there are two icons: a summation symbol Σ labeled 'Average' and a percentage symbol $\%$ labeled 'Profit'.

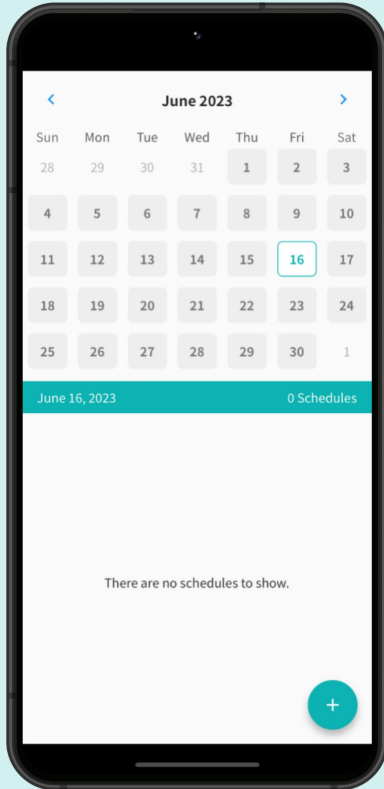
Home - Profit Calculator

The screenshot shows the 'Stock Calculator' app interface for the 'Tip Store View'. At the top right is a 'Tip Me' button. The title 'Stock Calculator' is centered. Below it, a modal dialog is displayed with the title 'Are you enjoying the app? 🤖' and the text 'If yes, please feel free to tip me to support me in making more apps like this!'. The dialog contains four donation options, each with a button: 'Donate a dollar' (CA\$0.99), 'Donate a cup of coffee' (CA\$3.99), 'Donate a cup of boba' (CA\$5.99), and 'Buy me a Dinner 🍕' (CA\$19.99). At the bottom, there are two icons: a summation symbol Σ labeled 'Average' and a percentage symbol $\%$ labeled 'Profit'.

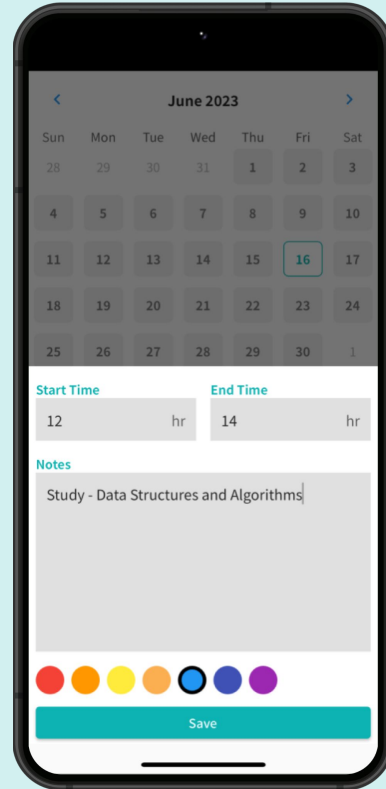
Tip Store View

Calendar Scheduler (Open Source: [Github](#))

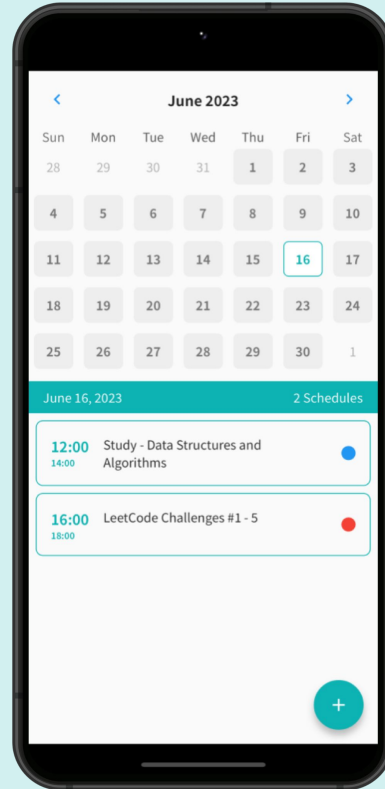
Calendar Scheduler is an app where user can perform CRUD operations of their own schedules/tasks.



Main



Add Schedule



Main - Schedule Card List

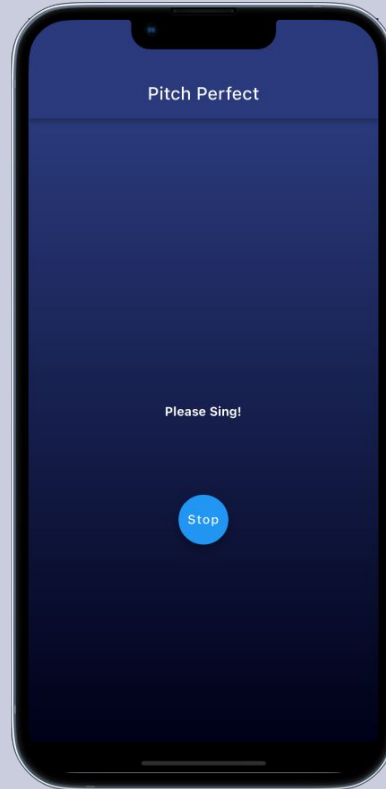
Pitch Perfect

(Download App from [App Store](#) & [Play Store](#), Open Source: [Github](#))

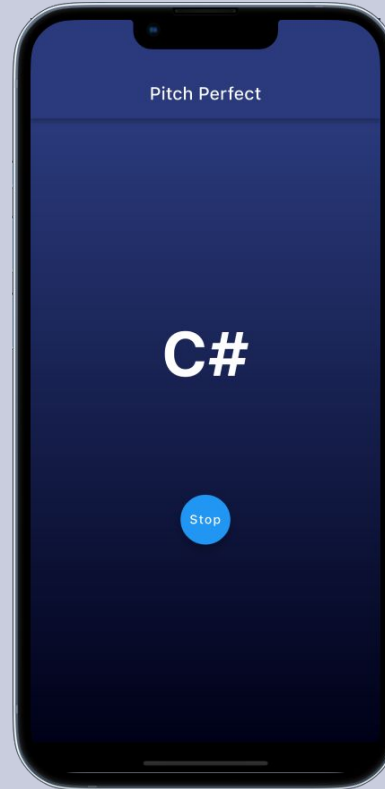
Pitch Perfect is an application that can detect the pitch of the human voice and/or instruments, and it provides the corresponding note in a music scale.



Main



Pitch Detection Started



Returns a Note