

Total Transaksi

2,700,663

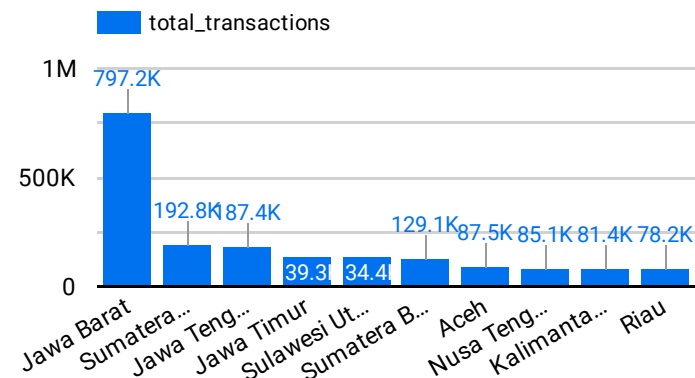
Total Revenue

1,393,241,772,882.74

Total Profit

395,726,138,787.58

Top 10 Total Transaksi Cabang Provinsi

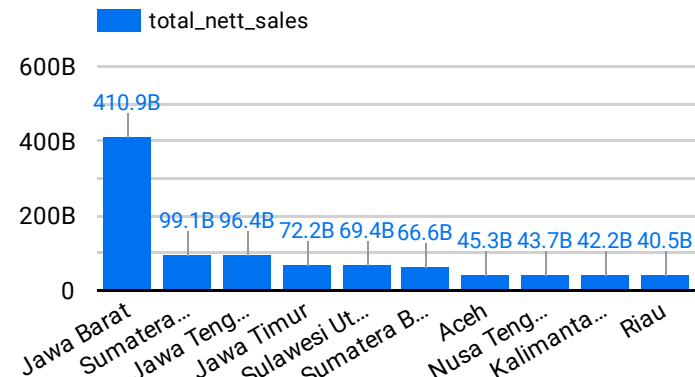


Top 5 Cabang Dengan Rating Tertinggi, Namun Rating Transaksi Terendah

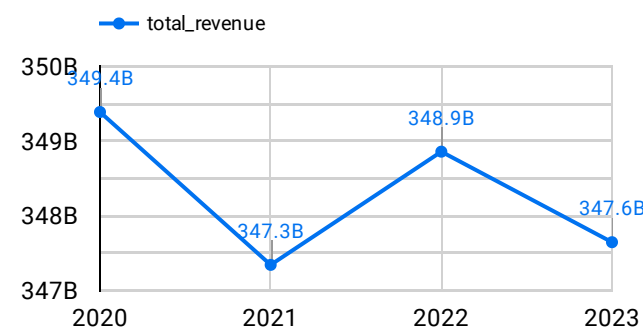
	branch_name	provinsi	avg_rating_cabang ① ▾	avg_rating_transaksi ② ▲
1.	Kimia Farma - Klinik & Apotek	Bangka Belitung	5	3.92
2.	Kimia Farma - Apotek	Sulawesi Utara	5	3.92
3.	Kimia Farma - Klinik & Apotek	Kalimantan Utara	5	3.92
4.	Kimia Farma - Apotek	Sumatera Utara	5	3.93
5.	Kimia Farma - Klinik & Apotek	Nusa Tenggara Barat	5	3.94

1 - 5 / 5 < >

Top 10 Nett Sales Cabang Provinsi



Perbandingan Pendapatan Kimia Farma



Total Profit Masing-masing Provinsi

