

Ecommerce Sales Dashboard

Quarter

Qtr 1

Qtr 2

Qtr 3

Qtr 4

State

All

13K

Sum of Amount

-280

Sum of Profit

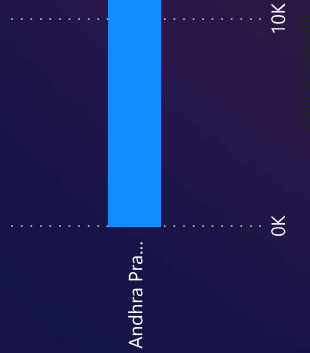
146

Sum of Quantity

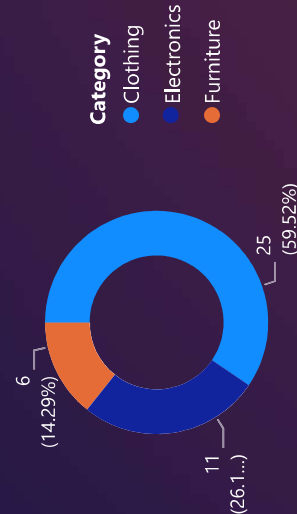
4033

Sum of AOV


Profit By Sub-Category



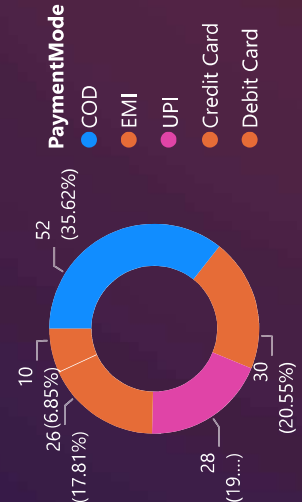
Count of Quantity by Category



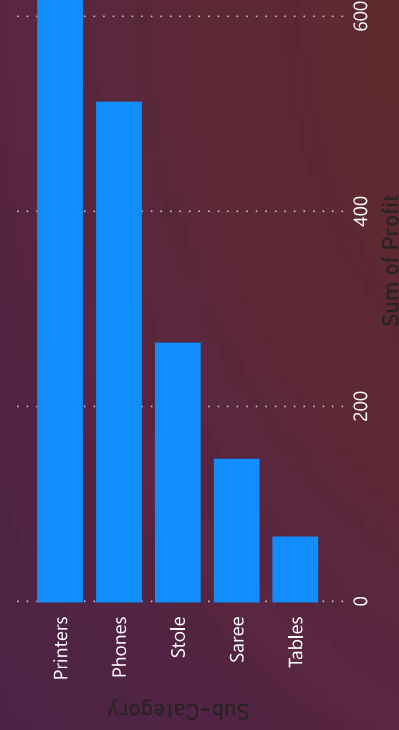
Top 5 Customer



Sum of Quantity by PaymentMode



Profit By Sub-Category



Profit by Month

