

Credit Card Transactions Report

Week_Start_Date

All

Total Revenue

55.3M

Interest Earned

7.8M

Total Transaction Value

44.5M

Total Transaction Count

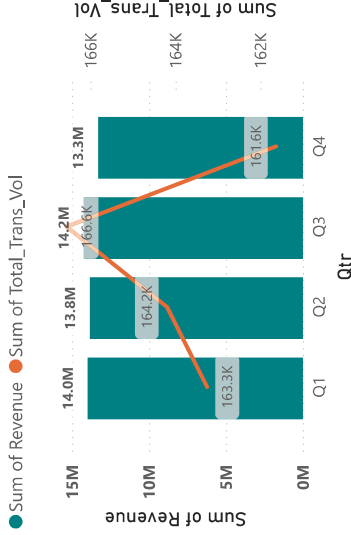
655.7K



Card_Category Sum of Revenue Sum of Total_Trans_Amt Sum of Interest_Earned

Blue	46139398	36957875	6495888
Silver	5586332	4586746	812081
Gold	2454072	2024078	373784
Platinum	1135608	953314	161629
Total	55315410	44522013	7843382

Quarterly Revenue and Total count of Transactions



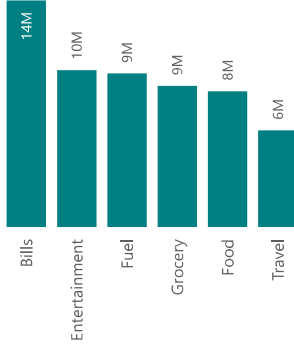
Silver Blue Gold Platinum

Medium Low High

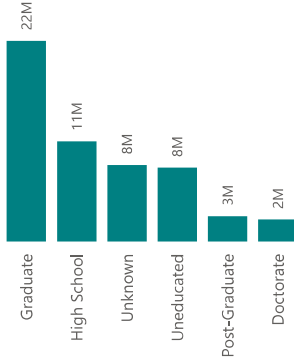
F

M

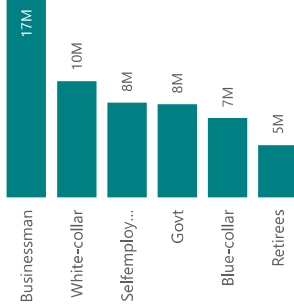
Revenue by Expenditure Type



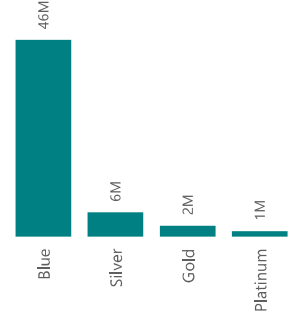
Revenue by Education Level



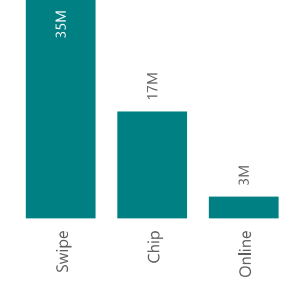
Revenue by Profession



Revenue by Card Type



Revenue by Use Chip



Credit Card Customer Report



Total Revenue

55M

Interest Earned


8M

Income

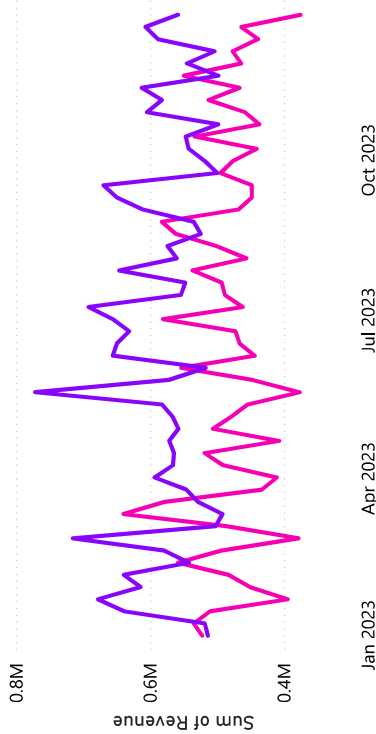
576M

CSS

3.19



Revenue by Week

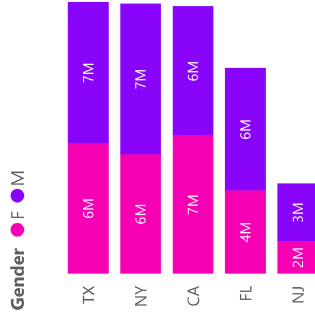


Revenue by Age Group

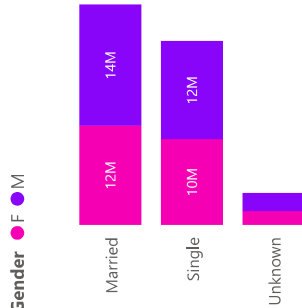


Customer_Job	Sum of Revenue	Sum of Income	Sum of Interest_Earned
Blue-collar	6904279	72262158	952801
Businessman	17387832	186959919	2539390
Govt	8111701	88773989	1160016
Retirees	4535184	48675030	630359
Selfemployed	8261758	75313288	1119742
White-collar	10114656	103930055	1441074
Total	55315410	575914439	7843382

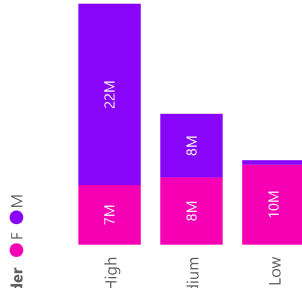
Top 5 States



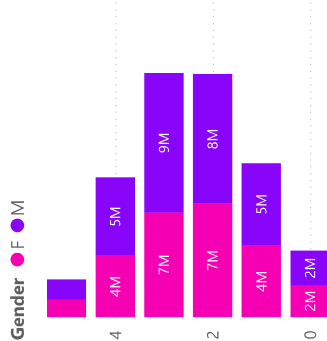
Revenue by Marital Status



Revenue by Income Group



Revenue by Dependents



Revenue by Education Level

