



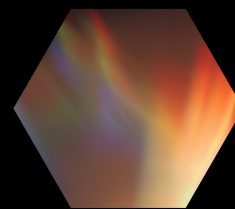


SEVIMA PROJECT EASYPRAK APP

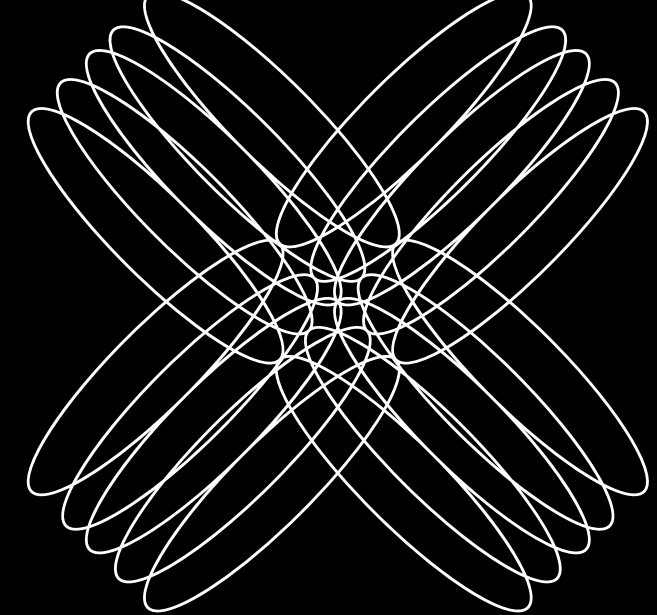
Kemudahan mengerjakan dan mengumpulkan tugas praktikum di era pandemi

Prepared By : Devaanu Arkaan D

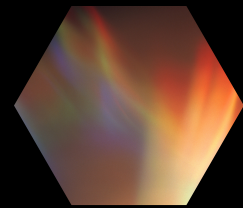





KRONOLOGI - MASALAH




Saat masa pandemi siswa kelas XII diharuskan mengerjakan dan mengumpulkan laporan hasil praktek mereka ,akan tetapi akan sangat beresiko jika bertatap muka secara langsung dengan guru di situasi ini, maka dibuatlah EASYPRAK yang memudahkan siswa mengerjakan serta mengumpulkan laporan hasil praktikum kepada guru pembimbing,dan juga dengan tersedia beberapa fitur lain yg dapat membantu juga seperti live chat dan e-library serta beberapa module yg dapat membantu menemukan referensi




GOALS - TUJUAN




Memudahkan Pengumpulan File




Menghemat waktu




Pemberian Tugas Lebih mudah




Penilaian lebih mudah .dan dapat dilihat langsung oleh siswa



Komunikasi siswa dengan dosen terjalin



Guru lebih mudah memeriksa hasil laporan praktek siswa



ALUR EASYPRAK APP

- Login sebagai Guru


email : admin@gmail.com

password : 123


The screenshot shows a web browser window with the address bar displaying 'localhost:3000/login'. The browser has multiple tabs open, including 'WhatsApp', 'localhost', 'Hof', 'Rea', 'dev', 'Win', 'Ma', 'view', 'fari', 'trai', 'See', 'EAS', and a plus sign for more tabs. The login form is centered on a dark background and consists of a light gray box with the following elements:

- Login** (Title)
- Email** (Label)
- (Email input field)
- Password** (Label)
- (Password input field)
- Log in** (Button)

Below the login form, there is a horizontal line and a logo in the bottom left corner that says 'We Are Here!' with a speech bubble icon.



ALUR EASYPRAK APP




- Guru membuat Rincian Tugas Praktikum ,pada menu Data Tugas


The screenshot shows the EASYPRAK APP web interface. The left sidebar contains a menu with options: Dashboard, Penilaian, Data Siswa, Data Tugas (highlighted), and Jadwal Pengumpulan Tugas. The main content area is titled 'Data Tugas' and features a search bar labeled 'Search Data'. A red arrow points from the text 'pada menu Data Tugas' to the 'Data Tugas' menu item. Another red arrow points from the 'Tambah Data Soal' button to the text 'Guru membuat Rincian Tugas Praktikum'. The table below displays task details:

| MATPEL | TUGAS | KELAS | GURU | KODE SOAL |
|------------------|--|-------|---------------|-----------|
| Bahasa Indonesia | Tugas Praktek Bahasa indonesia kelas X | X | Sujamin S.ST | SOAL-001 |
| Olahraga | Tugas Praktek Olahraga Senam kelas X | XI | Bu Marto S.ST | SOAL-002 |

At the bottom of the table, it says 'SHOWING 1-2 OF 2'. The bottom of the interface includes a 'We Are Here!' logo and a URL bar showing 'localhost:3000/app/guru/soal/buat'.



ALUR EASYPRAK APP




- Guru memasukkan tugas yg akan diberikan kepada siswanya

The screenshot shows the EASYPRAK APP interface. The sidebar on the left contains the following menu items: Dashboard, Penilaian, Data Siswa, Data Tugas (highlighted with a red arrow), and Jadwal Pengumpulan Tugas. The main content area is titled 'Tambah Data Tugas' and contains the following form fields:

- Mata Pelajaran: Bahasa Inggris
- Tugas Nya: Terjemahkanlah 100 kata kamus inggris ke dalam bahasa indonesia lalu dibuat PDF
- Role: XI
- Nama Guru: Sujanto
- Kode Soal: SOAL-003

At the bottom right of the form are two buttons: 'Back' and 'Submit'.




ALUR EASYPRAK APP

- Setelah membuat soal, guru pembimbing membuat form pengumpulan tugas


The screenshot shows the EASYPRAK APP interface. The left sidebar contains a menu with the following items: Dashboard, Penilaian, Data Siswa, Data Tugas, and Jadwal Pengumpulan Tugas. The main content area is titled 'Data Pengumpulan Tugas' and features a search bar labeled 'Search Data'. Below the search bar is a table with the following data:

| NAMA PENGUMPULAN | MATPEL | KELAS | DEADLINE | KODE SOAL |
|-----------------------------------|------------------|-------|---------------------|-----------|
| Ujian Praktek Semester genap 2022 | Bahasa Indonesia | X | 2020-01-01 00:00:00 | SOAL-001 |
| UTS 2022 | Olahraga | XI | 2020-01-01 00:00:00 | SOAL-002 |

Below the table, it says 'SHOWING 1-2 OF 2'. A red arrow points from the text 'guru pembimbing membuat form pengumpulan tugas' to the 'Tambah Data Pengumpulan' button in the top right corner of the main content area.



ALUR EASYPRAK APP




- input data sesuai soal yg telah dibuat ,pilih matpel sesuai yg tadi telah dibuat pada soal
- Pilih kelas sesuai soal sebelumnya
- input data Soal Kode sesuai yg di input pada soal sebelumnya


The screenshot shows the EASYPRAK APP interface. The left sidebar contains a menu with the following items: Dashboard, Penilaian, Data Siswa, Data Tugas, and Jadwal Pengumpulan Tugas. The main content area is titled 'Tambah Data Tugas' and contains the following form fields:

- Matpel: Bahasa Indonesia
- Nama Pengumpulannya: UTS 2022
- Kelas: X
- Waktu Deadline: 26/06/2022 07:31
- Kode Soal: SOAL-002

At the bottom right of the form are two buttons: 'Back' and 'Submit'. A 'We Are Here!' logo is visible in the bottom left corner of the app interface. Red arrows from the list on the left point to the 'Matpel', 'Kelas', and 'Kode Soal' fields.



ALUR EASYPRAK APP



- Login Sebagai Siswa