

## HR Dashboard & HR Report

1000

Total\_Count

4

Count of Country

515

Total Count Female

14

Count of City

485

Total Count Male

8

Count of Department



1000

Total Count

CTRL+click here to follow link

48.50%

Male %

51.50%

Female %

485

Total Count Male

515

Total Count Female

Date

30-04-1993

25-12-2022

Business Unit

- ☐ (Blank)
- ☐ Manufacturing
- ☐ Research & Dev...
- ☐ Research & Dev...
- ☐ Specialty Products

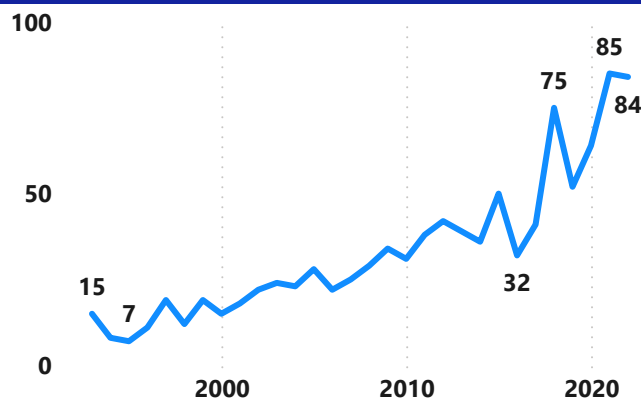
Country

- ☐ (Blank)
- ☐ Brazil
- ☐ China
- ☐ United States

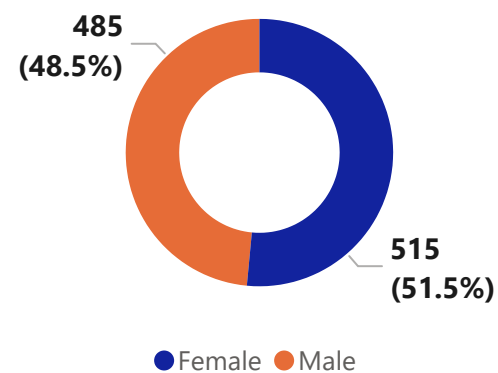
Full Name

All

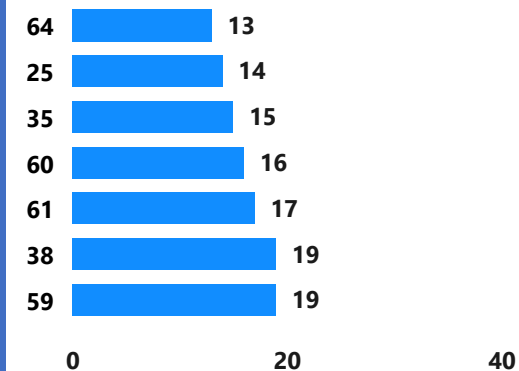
Employee Headcount volume Trend



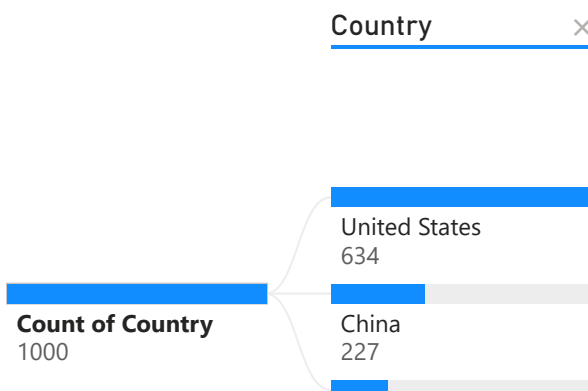
Employee Headcount By Gender



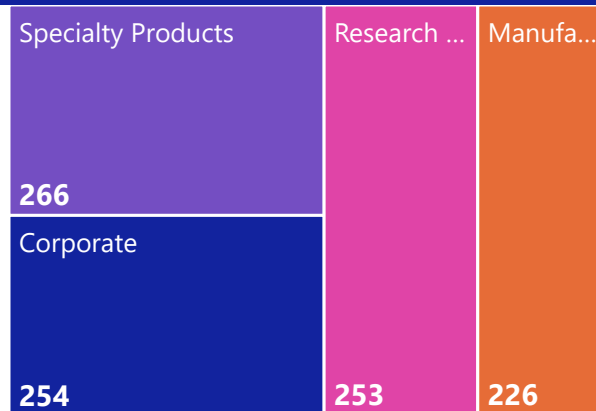
Employee Headcount volume By Age



Employee Headcount By Country



Employee Headcount By units



Employee Headcount By Job

