

Finance Dashboard

Year



Date



₹2M
Total Income

78%
Expense %

22%
Saving %

₹326K
Total Saving

AL TIME :

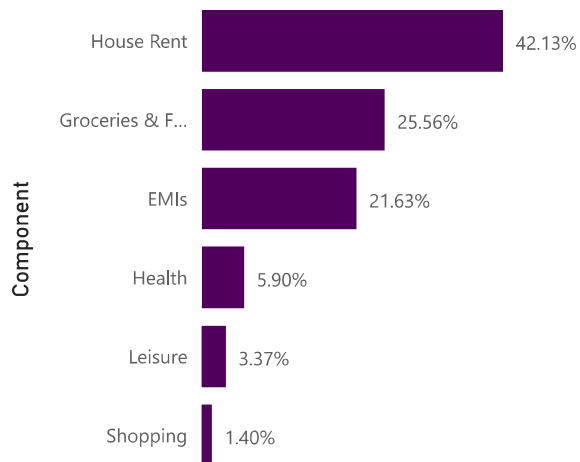
₹465K
Total Income

77%
Expense %

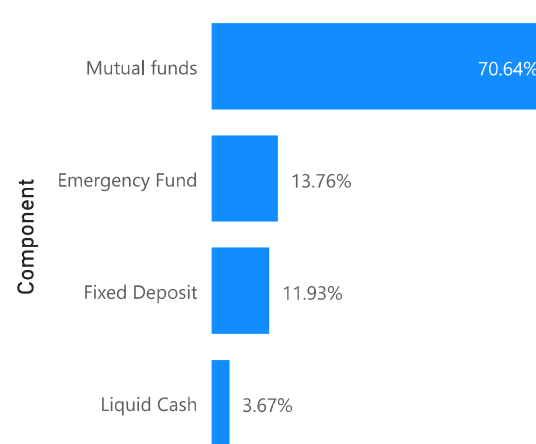
23%
Saving %

₹109K
Total Saving

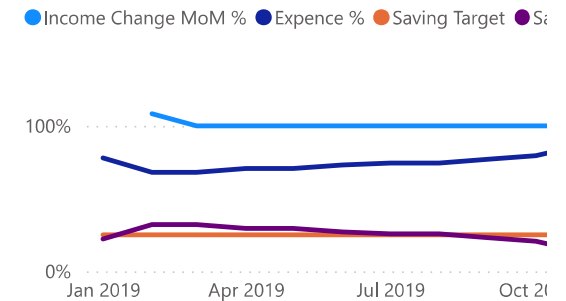
Where / How do I spend?



Where / How do I save?



Do I spend / save according to what i earn?



Detailed Statement

Year	2019		
Type	Jan 2019	Feb 2019	Mar 2019
Income	₹ 36,000	₹ 39,000	₹ 39,000
Salary	₹ 35,000	₹ 35,000	₹ 35,000
Source 2	₹ 1,000	₹ 4,000	₹ 4,000
Savings	₹ 8,000	₹ 12,500	₹ 12,500
Emergency Fund	₹ 2,000	₹ 2,000	₹ 2,000
Fixed Deposit	₹ 0	₹ 2,000	₹ 2,000
Liquid Cash	1,000 -₹	₹ 1,500	₹ 1,500
Mutual funds	₹ 7,000	₹ 7,000	₹ 7,000
Expense	₹ 28,000	₹ 26,500	₹ 26,500
EMI's	₹ 5,000	₹ 6,000	₹ 6,000
Groceries & Food	₹ 8,000	₹ 7,000	₹ 7,000
Total	₹ 72,000	₹ 78,000	₹ 78,000