

hotel

All

country

All

1/2/2018

9/14/2020

\$29.12M

Revenue

\$104.47

Average of adr

367.78K

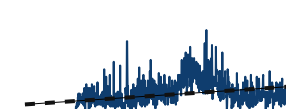
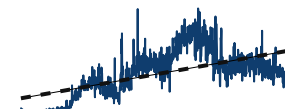
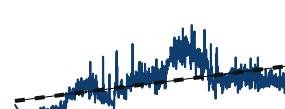
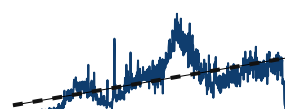
Total Nights Stay

25.81%

Average of Discount

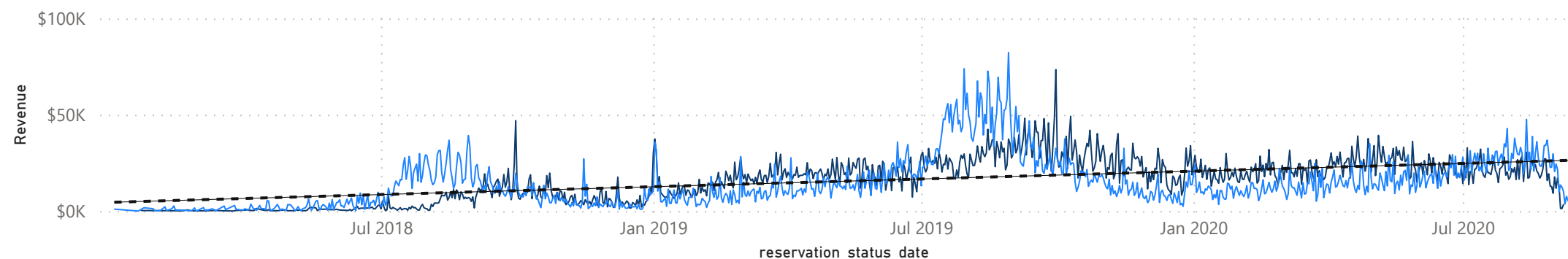
8.69K

Car Spaces

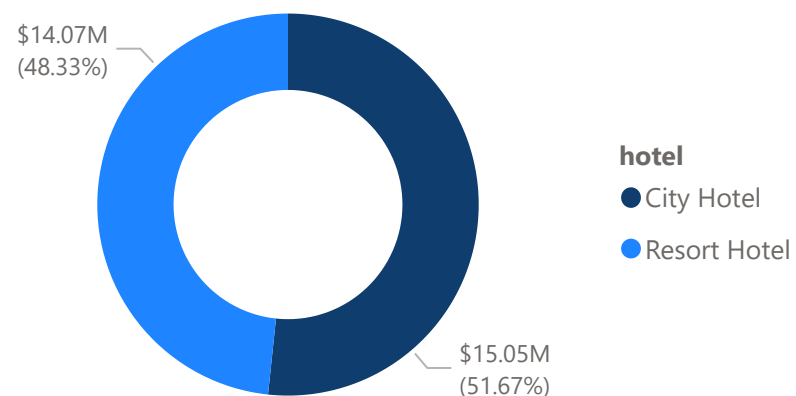


### Revenue by reservation\_status\_date and hotel

hotel ● City Hotel ● Resort Hotel



### Revenue by hotel



Year	Revenue	required_car_parking_spaces	Parking
2019	\$15,497,129.45449973	5,161.00	2.50%
Resort Hotel	\$7,252,625.588000067	3,777.00	3.80%
City Hotel	\$8,244,503.866499834	1,384.00	1.29%
2018	\$3,725,019.548500041	1,283.00	2.49%
Resort Hotel	\$2,386,342.793499998	1,098.00	3.43%
City Hotel	\$1,338,676.754999992	185.00	0.95%
2020	\$9,896,131.054499906	2,248.00	2.05%
Resort Hotel	\$4,433,890.518000045	1,716.00	3.51%
City Hotel	\$5,462,240.536500005	532.00	0.88%
Total	\$29,118,280.05749968	8,692.00	2.36%