



@tiktok

TikTok

Make Your Day

Followers

25,195,500

Uploads

567

Engagement

0.55%

Actions

API Link

PDF Export

Compare

Engagement ?

0.55%

Average Likes ❤️

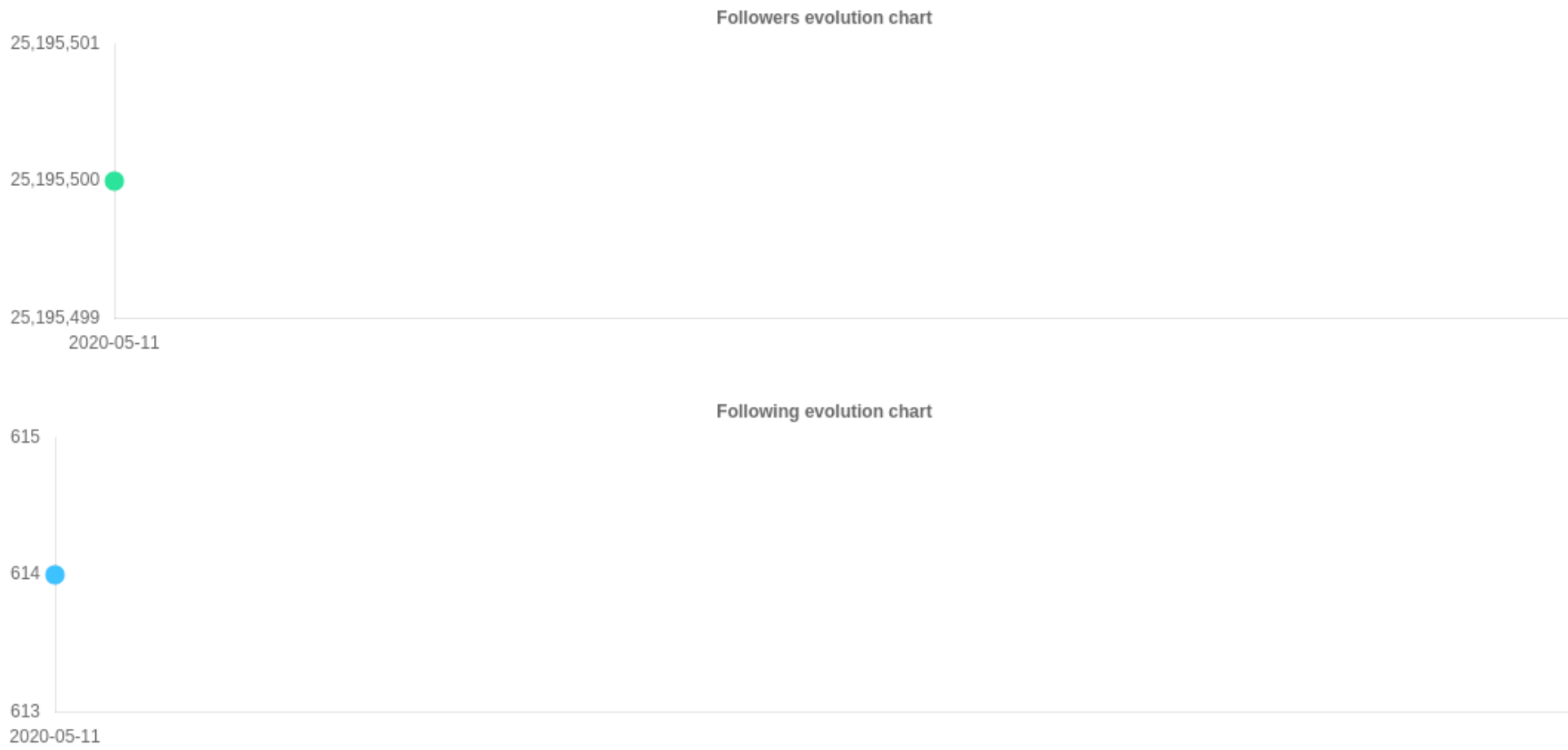
137,683

Average Comments 💬

1,165

This report was recently generated by the system and history data is minimal at the moment.

Statistics Summary



Account Stats Summary

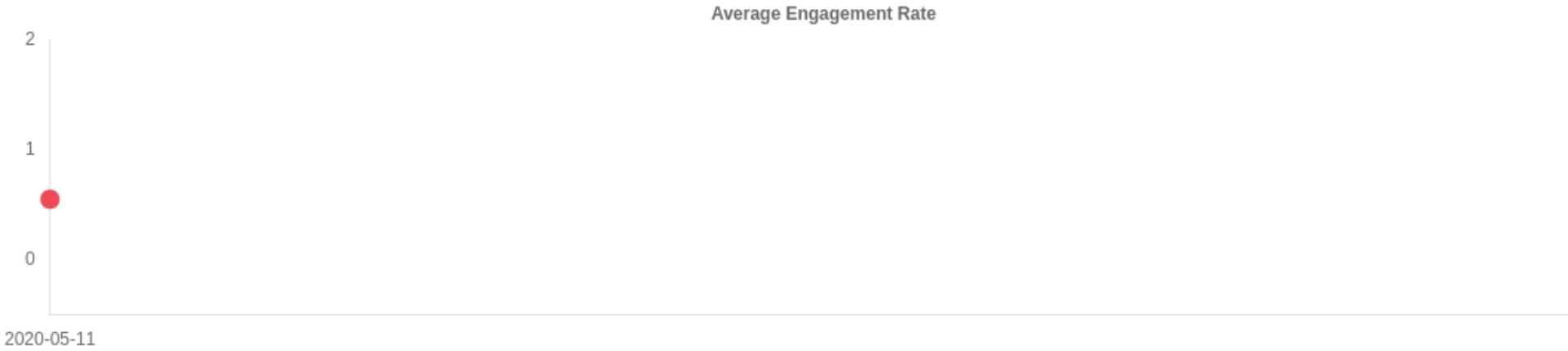
Export to csv

Showing last 15 entries.

Date ?		Followers	Following		Uploads	
2020-05-11	Mon	25,195,500	-	614	-	567
Total Summary		-			-	

Average Engagement Rate Chart

Each value in this chart is equal to the Average Engagement Rate of the account in that specific day.



Future Projections

Here you can see the approximated future projections based on your previous days averages

Time Until	Date	Followers	Uploads
Current Stats	2020-05-11	25,195,500	567

There is not enough data to generate future projections, please come back tomorrow.

Top @Mentions

Top mentions from the last 10 posts

jdessartwork	1
joliejanine	1
tyga	1
miarubycrockart	1
her.atlas	1
michellergee	1
_dilloncollins	1
saniaxkhan	1
joellouzado	1
nathalie.19	1
kimberleyalvarez	1
syddgeo	1
lifeofapaintbrush	1


Top #Hashtags

Top hashtags from the last 10 posts

#TikTok	10
#TikTokDontStop	10
#art	3
#adorable	2
#artistsoninstagram	2
#horses	1
#squirrel	1
#picnic	1
#dwightschrute	1
#theoffice	1
#oddlysatisfying	1
#colorful	1
#wonderland	1
#artistsoftiktok	1
#otart	1





































Engagement Rates on Instagram

These are overall / average engagement rates found on Instagram. Statistics based on analysis of more than 1 million influencer profiles.

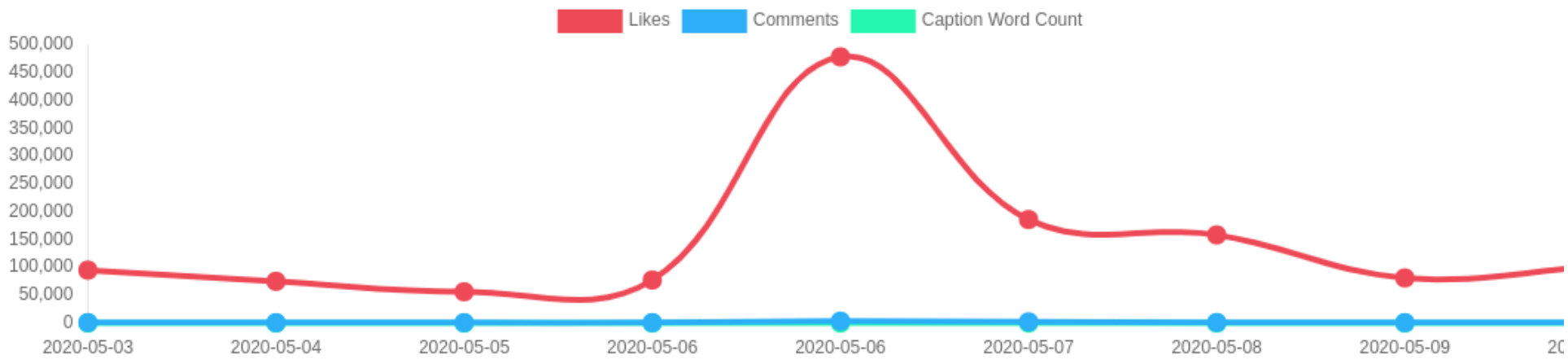
Followers	Other Average Engagement	Profile Engagement
< 1,000	8%	
< 5,000	5.7%	
< 10,000	4%	
< 100,000	2.4%	
100,000+	1.7%	 0.55%

Media Stats Summary

Showing last 10 entries.

		Posted On	Caption	Likes	Comments
		2020-05-10	best twist ending ever . ..	 101,232 -26%	 828 -29%
		2020-05-09	question: what have you b..	 81,135 -41%	 739 -37%
		2020-05-08	i wood love this art in m..	 158,536 +15%	 982 -16%
		2020-05-07	butterflies in the sky.....	 186,238 +35%	 2,062 +77%
		2020-05-06	#TikTok #TikTokDontStop #..	 478,618 +248%	 3,465 +197%
		2020-05-06	okay not what i expected ..	 77,372 -44%	 749 -36%
		2020-05-05	dot dot dot . . . #TikTok..	 56,279 -59%	 664 -43%
		2020-05-04	dreaming of wonderland . ..	 75,111 -45%	 627 -46%
		2020-05-03	identity theft is not a j..	 95,159 -31%	 836 -28%

Media Stats Chart



Last successful check date: 2020-05-11 16:40:36
Last check date: 2020-05-11 16:40:36
Time Zone: America/Bogota

Copyright © 2020 LlorenteADS. All rights reserved. Product by [Bmotion](#)
Language ▼ [Terms of Service](#)