

MADHAV ECOMERCE SALES DASHBOARD

Qtr 1

Qtr 2

Qtr 3

Qtr 4

All

438K

Sum of Amount

37K

Sum of Profit

6K

Sum of Quantity

121K

Sum of AOV

Top State


Madhya Pradesh

Maharashtra

Uttar Pradesh

Gujarat

Delhi



0K

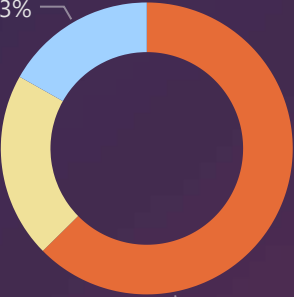
1K

Sum of Quantity by Category

Furniture 16.83%

Electronics 20.55%

Clothing 62.62%



Profit by Month

15K

10K

5K

0K

-5K

January

February

March

April

May

June

July

August

September

October

November

December



Top Customers

10K

5K

0K

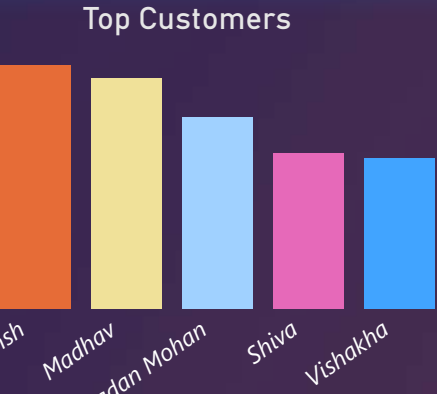
Harivansh

Madhav

Madan Mohan

Shiva

Vishakha



Sum of Quantity by PaymentMode

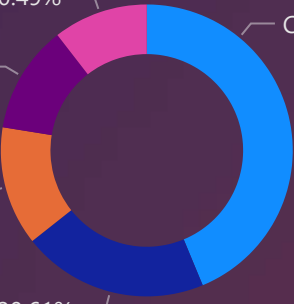
EMI 10.49%

Credit Card 11.97%

Debit Card 13.2%

UPI 20.61%

COD 43.74%



Sum of Profit by Sub-Category


Printers

Bookcases

Saree

Accessories

Tables



0K

5K

...