

GUXC: Game of Throws (830887334688960512) Week 3 Report

Enjoying the app? Please consider donating to support its development:

[Donate](#)

Metrics	Page
League Standings	2
Playoff Probabilities	2
League Median Matchup Standings	3
Team Power Rankings	4
Team Z-Score Rankings	4
Team Score Rankings	5
Team Coaching Efficiency Rankings	5
Team Luck Rankings	5
Team Optimal Score Rankings	6
Bad Boy Rankings	7
Beef Rankings	7
Top Performers	Page
Weekly Top Scorers	8
Weekly Highest Coaching Efficiency	8
Charts	Page
Time Series Charts	9
Teams	Page
BoncosCountry Ruff Riders	10
Chasing Chubb	11
Dak PresNot	12
Freaky deaky Deutsch	13
GrahamWendle	14
NateyBoh	15
Quads & metCalves	16
San Franpoophole	17
The Fuck Machines	18
cobys snack	19
ksmith1394	20
suckyfucky69	21
Appendices	Page
Appendix I: Rankings & Metrics	23

League Standings

Place	Team	Manager	Record	Points For	Points Against	Streak	Waiver	FAAB	Moves	Trades
1	<i>Freaky deaky Deutsch</i>	<i>RickNoche</i>	<i>3-0-0 (1.000)</i>	<i>440.84</i>	<i>266.76</i>	<i>W-3</i>	<i>3</i>	<i>\$200</i>	<i>1</i>	<i>0</i>
2	cobys snack	devinroche	2-1-0 (0.667)	378.06	336.18	W-2	4	\$200	0	0
3	Chasing Chubb	cmccandless	2-1-0 (0.667)	337.18	306.12	W-2	8	\$150	4	0
4	Dak PresNot	igoldizen	2-1-0 (0.667)	311.78	284.08	L-1	9	\$127	6	0
5	GrahamWendle	GrahamWendle	2-1-0 (0.667)	308.64	274.82	L-1	5	\$200	2	0
6	ksmith1394	ksmith1394	2-1-0 (0.667)	285.64	274.00	W-2	1	\$200	3	0
7	suckyfucky69	suckyfucky69	1-2-0 (0.333)	324.26	314.38	L-2	2	\$200	1	0
8	San Franpoophole	KellenManley69	1-2-0 (0.333)	298.12	334.70	W-1	10	\$200	4	0
9	Quads & metCalves	Zacchaeus	1-2-0 (0.333)	289.58	386.20	W-1	6	\$200	3	0
10	NateyBoh	NateyBoh	1-2-0 (0.333)	232.52	306.46	L-2	7	\$200	3	0
11	BoncosCountry Ruff Riders	andythomas22	1-2-0 (0.333)	219.54	307.36	L-2	12	\$200	9	0
12	The Fuck Machines	mattcrichlow	0-3-0 (0.000)	304.06	339.16	L-3	11	\$122	6	0

Playoff Probabilities

Playoff probabilities were calculated using 100,000 Monte Carlo simulations to predict team performances through the end of the regular fantasy season.

Team	Manager	Record	Playoffs	Needed	1st	2nd	3rd	4th	5th	6th
<i>Freaky deaky Deutsch</i>	<i>RickNoche</i>	<i>3-0-0 (1.000)</i>	<i>87.46%</i>	<i>4 wins</i>	<i>35.31%</i>	<i>17.97%</i>	<i>12.65%</i>	<i>8.47%</i>	<i>7.47%</i>	<i>5.59%</i>
<i>cobys snack</i>	<i>devinroche</i>	<i>2-1-0 (0.667)</i>	<i>70.25%</i>	<i>5 wins</i>	<i>13.00%</i>	<i>14.44%</i>	<i>12.85%</i>	<i>10.83%</i>	<i>10.16%</i>	<i>8.96%</i>
<i>Chasing Chubb</i>	<i>cmccandless</i>	<i>2-1-0 (0.667)</i>	<i>68.74%</i>	<i>5 wins</i>	<i>11.71%</i>	<i>13.14%</i>	<i>12.71%</i>	<i>11.08%</i>	<i>10.34%</i>	<i>9.75%</i>
<i>Dak PresNot</i>	<i>igoldizen</i>	<i>2-1-0 (0.667)</i>	<i>64.58%</i>	<i>5 wins</i>	<i>9.74%</i>	<i>11.57%</i>	<i>11.82%</i>	<i>11.26%</i>	<i>9.83%</i>	<i>10.37%</i>
<i>GrahamWendle</i>	<i>GrahamWendle</i>	<i>2-1-0 (0.667)</i>	<i>62.73%</i>	<i>5 wins</i>	<i>9.01%</i>	<i>10.72%</i>	<i>11.13%</i>	<i>11.41%</i>	<i>10.07%</i>	<i>10.38%</i>
<i>ksmith1394</i>	<i>ksmith1394</i>	<i>2-1-0 (0.667)</i>	<i>54.53%</i>	<i>5 wins</i>	<i>7.38%</i>	<i>9.10%</i>	<i>9.40%</i>	<i>9.97%</i>	<i>10.07%</i>	<i>8.61%</i>
<i>suckyfucky69</i>	<i>suckyfucky69</i>	<i>1-2-0 (0.333)</i>	<i>44.66%</i>	<i>6 wins</i>	<i>3.74%</i>	<i>5.95%</i>	<i>7.53%</i>	<i>8.21%</i>	<i>8.81%</i>	<i>10.42%</i>
<i>San Franpoophole</i>	<i>KellenManley69</i>	<i>1-2-0 (0.333)</i>	<i>35.92%</i>	<i>6 wins</i>	<i>2.67%</i>	<i>4.38%</i>	<i>5.64%</i>	<i>7.11%</i>	<i>7.42%</i>	<i>8.70%</i>
<i>Quads & metCalves</i>	<i>Zacchaeus</i>	<i>1-2-0 (0.333)</i>	<i>33.65%</i>	<i>6 wins</i>	<i>2.52%</i>	<i>4.14%</i>	<i>5.17%</i>	<i>6.87%</i>	<i>7.24%</i>	<i>7.71%</i>
<i>NateyBoh</i>	<i>NateyBoh</i>	<i>1-2-0 (0.333)</i>	<i>30.02%</i>	<i>6 wins</i>	<i>2.17%</i>	<i>3.58%</i>	<i>4.49%</i>	<i>5.79%</i>	<i>7.14%</i>	<i>6.86%</i>
<i>BoncosCountry Ruff Riders</i>	<i>andythomas22</i>	<i>1-2-0 (0.333)</i>	<i>28.72%</i>	<i>6 wins</i>	<i>2.08%</i>	<i>3.45%</i>	<i>4.24%</i>	<i>5.31%</i>	<i>7.24%</i>	<i>6.40%</i>
<i>The Fuck Machines</i>	<i>mattcrichlow</i>	<i>0-3-0 (0.000)</i>	<i>18.73%</i>	<i>7 wins</i>	<i>0.66%</i>	<i>1.55%</i>	<i>2.38%</i>	<i>3.69%</i>	<i>4.20%</i>	<i>6.27%</i>

League Median Matchup Standings

League standings when every team plays against the league median score each week.

WEEK 3 LEAGUE MEDIAN SCORE: 102.36

Place	Team	Manager	Combined Record	Median Record	Season +/- Median	Median Streak
1	<i>Freaky deaky Deutsch</i>	<i>RickNoche</i>	<i>6-0-0 (1.000)</i>	<i>3-0-0 (1.000)</i>	<i>136.93</i>	<i>W-3</i>
2	Chasing Chubb	cmccandless	5-1-0 (0.833)	3-0-0 (1.000)	22.47	W-3
3	cobys snack	devinroche	4-2-0 (0.667)	2-1-0 (0.667)	57.65	W-2
4	Dak PresNot	igoldizen	4-2-0 (0.667)	2-1-0 (0.667)	2.41	L-1
5	suckyfucky69	suckyfucky69	3-3-0 (0.500)	2-1-0 (0.667)	12.95	W-1
6	GrahamWendle	GrahamWendle	3-3-0 (0.500)	1-2-0 (0.333)	-28.01	L-1
7	ksmith1394	ksmith1394	3-3-0 (0.500)	1-2-0 (0.333)	-64.03	W-1
8	San Franpoophole	KellenManley69	2-4-0 (0.333)	1-2-0 (0.333)	-32.81	L-1
9	Quads & metCalves	Zacchaeus	2-4-0 (0.333)	1-2-0 (0.333)	-50.95	W-1
10	NateyBoh	NateyBoh	2-4-0 (0.333)	1-2-0 (0.333)	-80.41	L-2
11	The Fuck Machines	mattcrichlow	1-5-0 (0.167)	1-2-0 (0.333)	-4.59	L-2
12	BoncosCountry Ruff Riders	andythomas22	1-5-0 (0.167)	0-3-0 (0.000)	-129.33	L-3

Team Power Rankings

Average of weekly score, coaching efficiency and luck ranks.

Power Rank	Team	Manager	Season Avg. (Place)
3.0*	<i>cobys snack</i>	<i>devinroche</i>	<i>4.67 (2)</i>
3.0*	<i>ksmith1394</i>	<i>ksmith1394</i>	<i>5.67 (4)</i>
4.0*	Chasing Chubb	cmccandless	5.00 (3)
4.0*	Quads & metCalves	Zacchaeus	7.00 (6)
5.0	Freaky deaky Deutsch	RickNoche	3.67 (1)
6.0*	Dak PresNot	igoldizen	4.67 (2)
6.0*	San Franpoophole	KellenManley69	7.00 (6)
7.0	GrahamWendle	GrahamWendle	6.00 (5)
8.0	suckyfucky69	suckyfucky69	7.00 (6)
9.0	The Fuck Machines	mattcrichlow	7.33 (7)
10.0*	NateyBoh	NateyBoh	7.33 (7)
10.0*	BoncosCountry Ruff Riders	andythomas22	9.00 (8)

*Tie(s).

Team Z-Score Rankings

Measure of standard deviations away from mean for a score. Shows teams performing above or below their normal scores for the current week. See [Standard Score](#).

Place	Team	Manager	Z-Score
1	<i>Quads & metCalves</i>	<i>Zacchaeus</i>	<i>81.95</i>
2	Chasing Chubb	cmccandless	4.67
3	ksmith1394	ksmith1394	2.17
4	GrahamWendle	GrahamWendle	-0.22
5	cobys snack	devinroche	-0.9
6	NateyBoh	NateyBoh	-1.23
7	Freaky deaky Deutsch	RickNoche	-1.24
8	suckyfucky69	suckyfucky69	-1.26
9	The Fuck Machines	mattcrichlow	-1.43
10	San Franpoophole	KellenManley69	-1.84
11	Dak PresNot	igoldizen	-5.04
12	BoncosCountry Ruff Riders	andythomas22	-52.78

Team Score Rankings

Place	Team	Manager	Points	Season Avg. (Place)
1	<i>Quads & metCalves</i>	<i>Zacchaeus</i>	<i>118.38</i>	<i>96.53 (9)</i>
2	Chasing Chubb	cmccandless	115.60	112.39 (3)
3	Freaky deaky Deutsch	RickNoche	112.60	146.95 (1)
4	ksmith1394	ksmith1394	110.62	95.21 (10)
5	cobys snack	devinroche	109.02	126.02 (2)
6	suckyfucky69	suckyfucky69	103.86	108.09 (4)
7	GrahamWendle	GrahamWendle	100.86	102.88 (6)
8	The Fuck Machines	mattcrichlow	90.70	101.35 (7)
9	San Franpoophole	KellenManley69	87.36	99.37 (8)
10	Dak PresNot	igoldizen	87.34	103.93 (5)
11	BoncosCountry Ruff Riders	andythomas22	63.68	73.18 (12)
12	NateyBoh	NateyBoh	56.56	77.51 (11)

Team Coaching Efficiency Rankings

Place	Team	Manager	Coaching Efficiency (%)	Season Avg. (Place)
1	<i>Dak PresNot</i>	<i>igoldizen</i>	<i>95.73%</i>	<i>90.49% (1)</i>
2	cobys snack	devinroche	91.44%	89.68% (3)
3	ksmith1394	ksmith1394	89.92%	84.98% (7)
4	GrahamWendle	GrahamWendle	87.37%	84.46% (8)
5	Quads & metCalves	Zacchaeus	85.72%	84.13% (10)
6	suckyfucky69	suckyfucky69	85.30%	84.34% (9)
7	Chasing Chubb	cmccandless	84.50%	87.25% (4)
8	San Franpoophole	KellenManley69	81.37%	85.43% (6)
9	Freaky deaky Deutsch	RickNoche	76.91%	90.38% (2)
10	The Fuck Machines	mattcrichlow	75.46%	87.01% (5)
11	BoncosCountry Ruff Riders	andythomas22	72.38%	76.60% (12)
12	NateyBoh	NateyBoh	66.00%	78.10% (11)

Team Luck Rankings

Place	Team	Manager	Luck	Season Avg. (Place)	Weekly Record (W-L)
1	<i>San Franpoophole</i>	<i>KellenManley69</i>	<i>72.73%</i>	<i>-12.12% (8)</i>	<i>3-8</i>
2	cobys snack	devinroche	36.36%	0.00% (6)	7-4
3	ksmith1394	ksmith1394	27.27%	30.30% (1)	8-3
4	Freaky deaky Deutsch	RickNoche	18.18%	6.06% (5)	9-2
5	Chasing Chubb	cmccandless	9.09%	-3.03% (7)	10-1
6*	NateyBoh	NateyBoh	0.00%	12.12% (4)	0-11
6*	Quads & metCalves	Zacchaeus	0.00%	-12.12% (8)	11-0
7	BoncosCountry Ruff Riders	andythomas22	-9.09%	24.24% (2)	1-10
8	Dak PresNot	igoldizen	-18.18%	15.15% (3)	2-9
9	The Fuck Machines	mattcrichlow	-36.36%	-51.52% (10)	4-7
10	GrahamWendle	GrahamWendle	-45.45%	15.15% (3)	5-6
11	suckyfucky69	suckyfucky69	-54.55%	-24.24% (9)	6-5

*Tie(s).

Team Optimal Score Rankings

















































































































































Place	Team	Manager	Optimal Points	Season Total
1	<i>Freaky deaky Deutsch</i>	<i>RickNoche</i>	<i>146.40</i>	<i>482.14</i>
2	Quads & metCalves	Zacchaeus	138.10	344.20
3	Chasing Chubb	cmccandless	136.80	387.88
4	ksmith1394	ksmith1394	123.02	334.54
5	suckyfucky69	suckyfucky69	121.76	384.46
6	The Fuck Machines	mattcrichlow	120.20	349.56
7	cobys snack	devinroche	119.22	419.06
8	GrahamWendle	GrahamWendle	115.44	365.62
9	San Franpoophole	KellenManley69	107.36	348.72
10	Dak PresNot	igoldizen	91.24	346.58
11	BoncosCountry Ruff Riders	andythomas22	87.98	286.04
12	NateyBoh	NateyBoh	85.70	295.68

Bad Boy Rankings

Place	Team	Manager	Bad Boy Pts	Worst Offense	# Offenders
1	<i>BoncosCountry Ruff Riders</i>	<i>andytthomas22</i>	7	BATTERY	3
2	Chasing Chubb	cmccandless	4	DOMESTIC VIOLENCE	1
3	Freaky deaky Deutsch	RickNoche	2	DUI, DRUGS	1
4	The Fuck Machines	mattcrichlow	1	TAMPERING	1

Beef Rankings

*Team Beef Ranking is measured in TABBUs (Trimmed And Boneless Beef Units). One TABBU is currently established as 500 lbs.
TABBU derivation stems from academic research done for the beef industry found [here](#).*

Place	Team	Manager	TABBU(s)
1	<i>Chasing Chubb</i>	<i>cmccandless</i>	20.610            
2	suckyfucky69	suckyfucky69	20.182            
3	Freaky deaky Deutsch	RickNoche	19.528            
4	ksmith1394	ksmith1394	19.218            
5	San Franpoophole	KellenManley69	18.680            
6	Dak PresNot	igoldizen	18.450            
7	Quads & metCalves	Zacchaeus	18.308            
8	NateyBoh	NateyBoh	17.592            
9	The Fuck Machines	mattcrichlow	17.548            
10	GrahamWendle	GrahamWendle	17.172            
11	cobys snack	devinroche	15.786            
12	BoncosCountry Ruff Riders	andytthomas22	15.484            

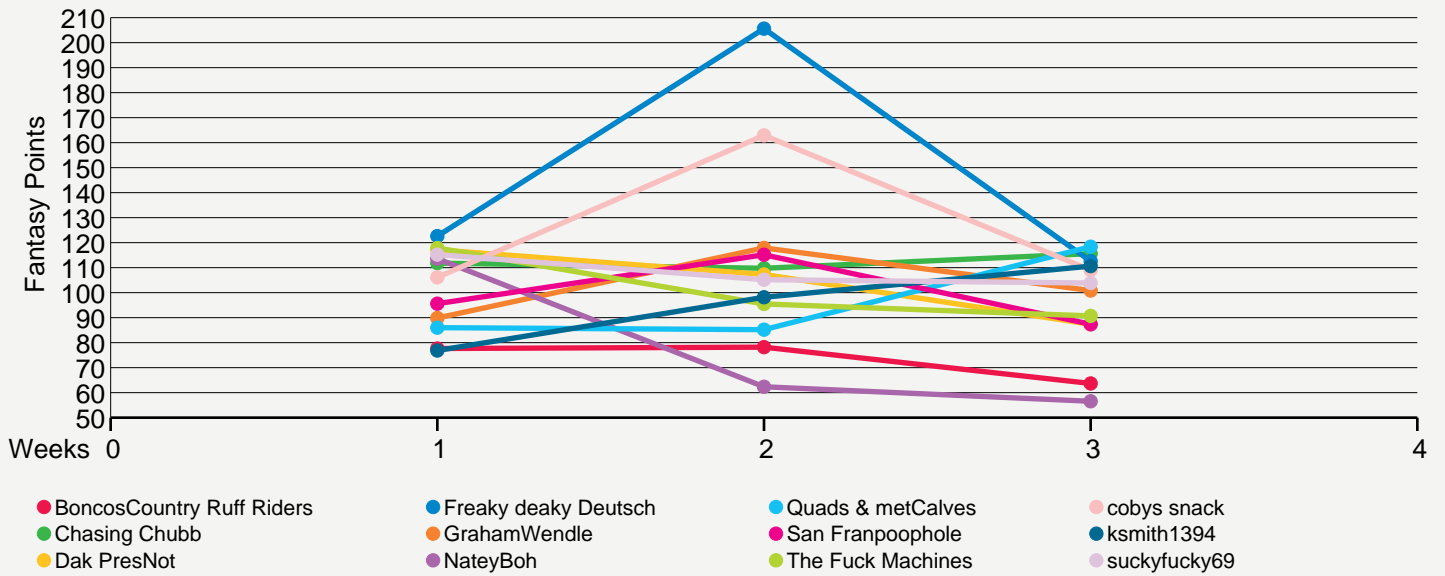
Weekly Top Scorers

Week	Team	Manager	Score
1	Freaky deaky Deutsch	RickNoche	122.62
2	Freaky deaky Deutsch	RickNoche	205.62
3	Quads & metCalves	Zacchaeus	118.38

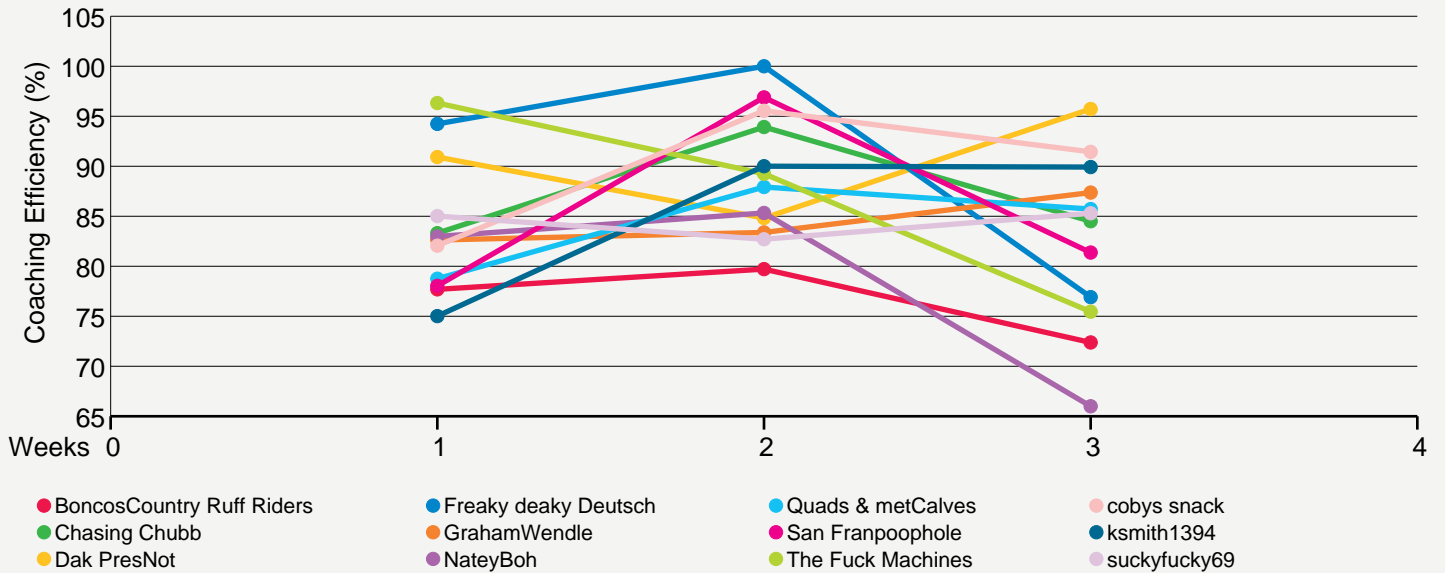
Weekly Highest Coaching Efficiency

Week	Team	Manager	Coaching Efficiency (%)
1	The Fuck Machines	mattcrichlow	96.32%
2	Freaky deaky Deutsch	RickNoche	100.00%
3	Dak PresNot	igoldizen	95.73%

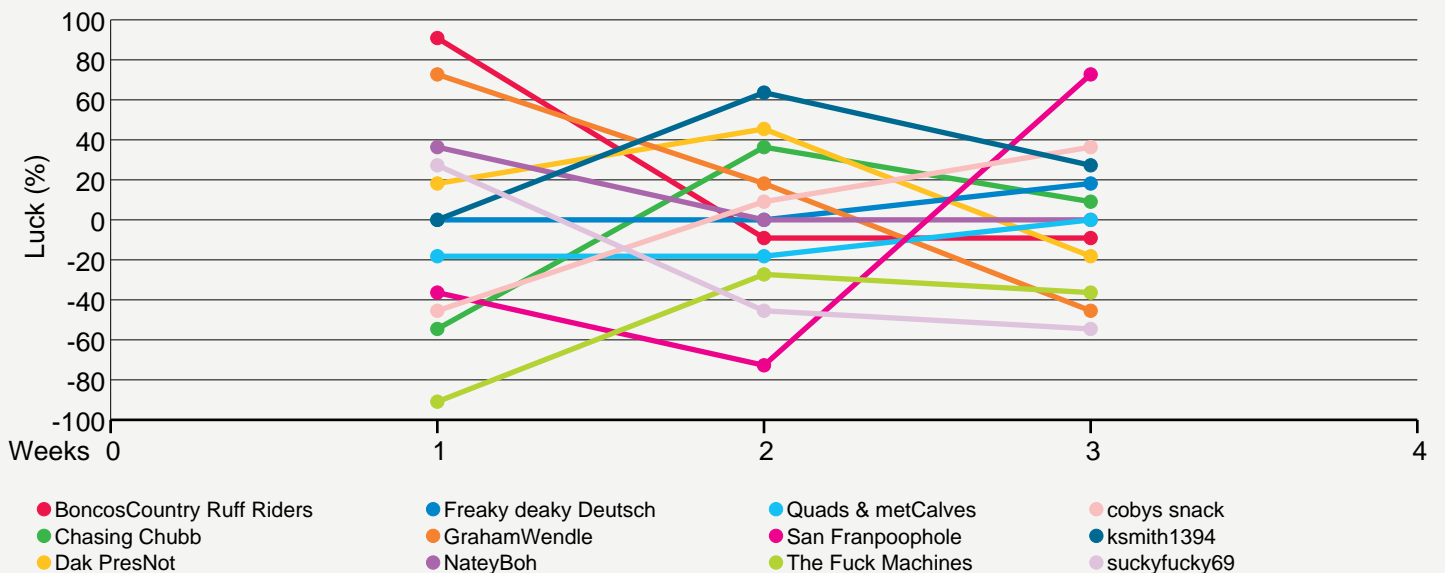
Weekly Points



Weekly Coaching Efficiency

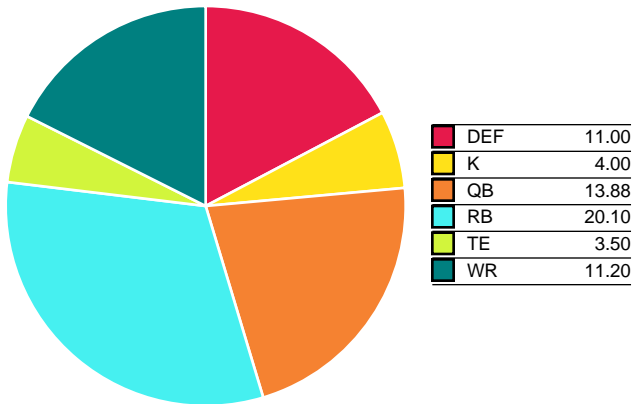


Weekly Luck

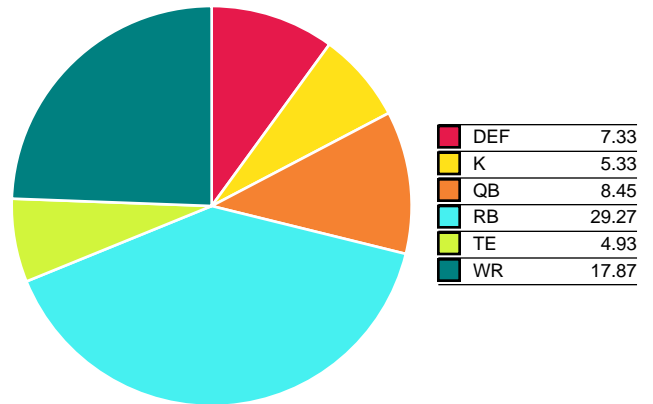


BoncosCountry Ruff Riders

Weekly Points by Position



Season Average Points by Position



Whodunnit?

Starting Player	Bad Boy Points	Worst Offense
<i>Alvin Kamara</i>	<i>4</i>	<i>BATTERY</i>
Mike Williams	2	DUI
Leonard Fournette	1	LICENSE

Beefiest Bois

Starting Player	TABBU(s)	Weight (lbs.)
<i>Gerald Everett</i>	<i>0.48</i>	<i>240.0</i>
Leonard Fournette	0.456	228.0
Joe Mixon	0.44	220.0

Boom... or Bust

BOOOOOOOOOM

Cleveland Browns -- Cleveland Browns



11.0 (5.5 avg: +100.0%)

...b... U... s... T

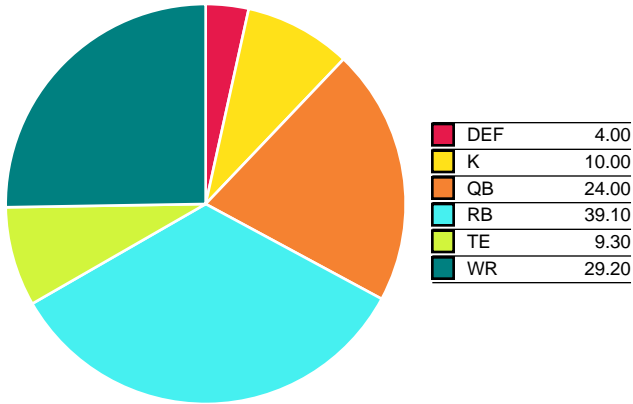
Gerald Everett -- LAC



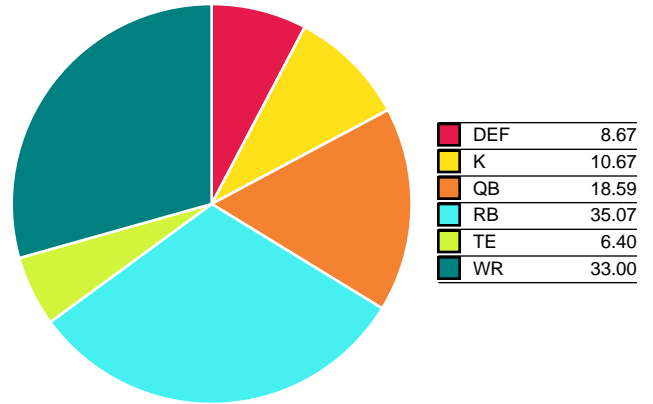
3.5 (11.5 avg: -69.57%)

Chasing Chubb

Weekly Points by Position



Season Average Points by Position



Whodunnit?

Starting Player	Bad Boy Points	Worst Offense
<i>Michael Pittman</i>	<i>4</i>	<i>DOMESTIC VIOLENCE</i>

Beefiest Bois

Starting Player	TABBU(s)	Weight (lbs.)
<i>T.J. Hockenson</i>	<i>0.488</i>	<i>244.0</i>
Nick Chubb	0.454	227.0
Michael Pittman	0.446	223.0

Boom... or Bust

BOOOOOOOOOM
T.J. Hockenson -- DET



9.3 (4.95 avg: +87.88%)

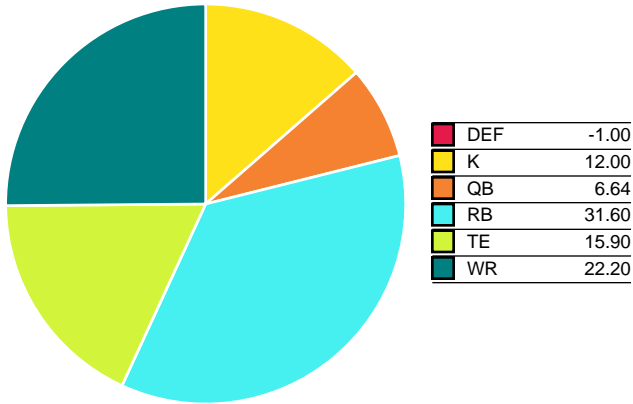
...b... U... s... T
Los Angeles Rams -- Los Angeles Rams



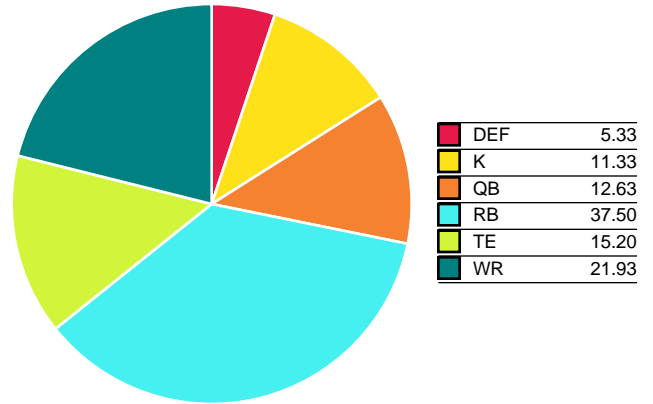
4.0 (10.0 avg: -60.0%)

Dak PresNot

Weekly Points by Position



Season Average Points by Position



Beefiest Bois

Starting Player	TABBU(s)	Weight (lbs.)
<i>Travis Kelce</i>	<i>0.5</i>	<i>250.0</i>
Carson Wentz	0.474	237.0
Jonathan Taylor	0.452	226.0

Boom... or Bust

BOOOOOOOOOM
Terry McLaurin -- WAS



13.2 (12.0 avg: +10.0%)

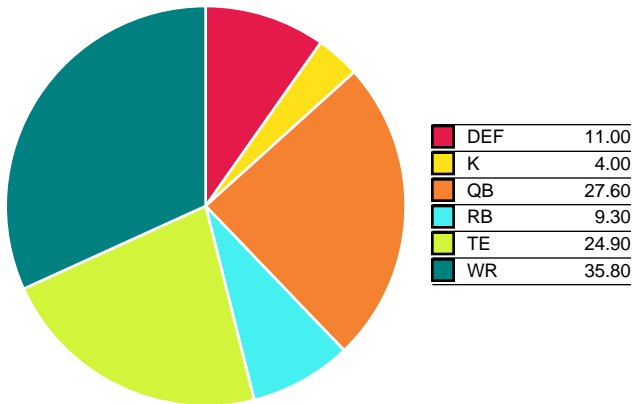
...b... U... s... T
New York Giants -- New York Giants



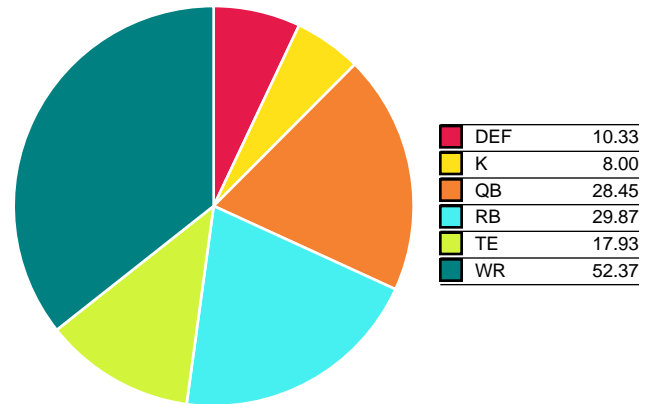
-1.0 (7.5 avg: -113.33%)

Freaky deaky Deutsch

Weekly Points by Position



Season Average Points by Position



Whodunnit?

Starting Player	Bad Boy Points	Worst Offense
<i>Aaron Jones</i>	<i>2</i>	<i>DUI, DRUGS</i>

Beefiest Bois

Starting Player	TABBU(s)	Weight (lbs.)
<i>Mark Andrews</i>	<i>0.494</i>	<i>247.0</i>
Jalen Hurts	0.446	223.0
D'Andre Swift	0.416	208.0

Boom... or Bust

BOOOOOOOOOM
Mark Andrews -- BAL



24.9 (14.45 avg: +72.32%)

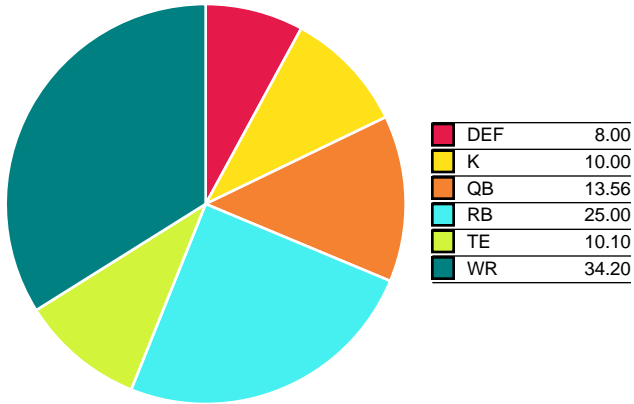
...b... U... s... T
Aaron Jones -- GB



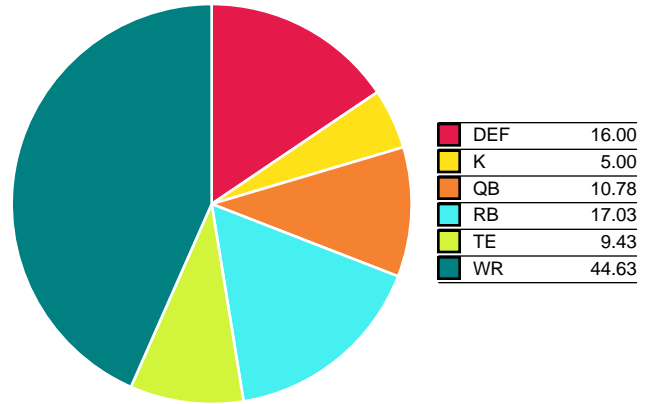
3.2 (19.8 avg: -83.84%)

Graham Wendle

Weekly Points by Position



Season Average Points by Position



Beefiest Bois

Starting Player	TABBU(s)	Weight (lbs.)
<i>Dallas Goedert</i>	<i>0.512</i>	<i>256.0</i>
A.J. Brown	0.452	226.0
Nick Folk	0.444	222.0

Boom... or Bust

BOOOOOOOOOM
Nick Folk -- NE



10.0 (2.5 avg: +300.0%)

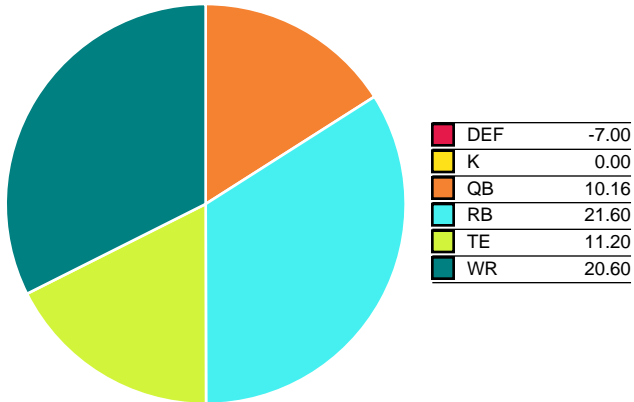
...b... U... s... T
Tyreek Hill -- MIA



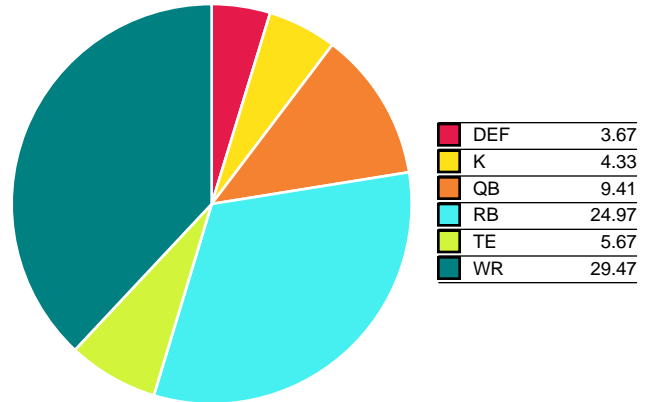
4.3 (25.75 avg: -83.3%)

NateyBoh

Weekly Points by Position



Season Average Points by Position



Beefiest Bois

Starting Player	TABBU(s)	Weight (lbs.)
<i>Kyle Pitts</i>	<i>0.492</i>	<i>246.0</i>
Allen Lazard	0.454	227.0
Matthew Stafford	0.44	220.0

Boom... or Bust

BOOOOOOOOOM
Kyle Pitts -- ATL



11.2 (2.9 avg: +286.21%)

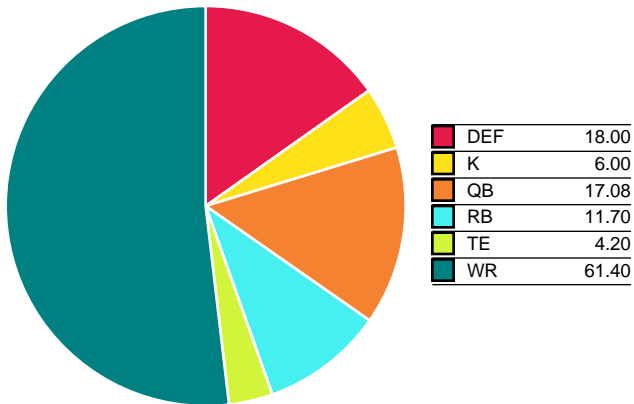
...b... U... s... T
Los Angeles Chargers -- Los Angeles Chargers



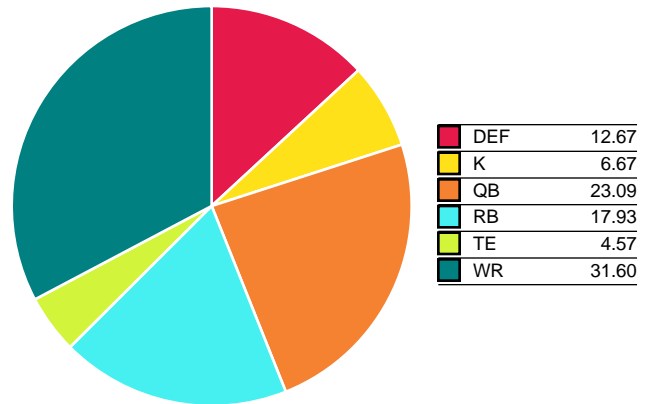
-7.0 (8.5 avg: -182.35%)

Quads & metCalves

Weekly Points by Position



Season Average Points by Position



Beefiest Bois

Starting Player	TABBU(s)	Weight (lbs.)
<i>Irv Smith</i>	<i>0.48</i>	<i>240.0</i>
DK Metcalf	0.47	235.0
Najee Harris	0.464	232.0

Boom... or Bust

BOOOOOOOOOM
DeVonta Smith -- PHI



26.9 (5.75 avg: +367.83%)

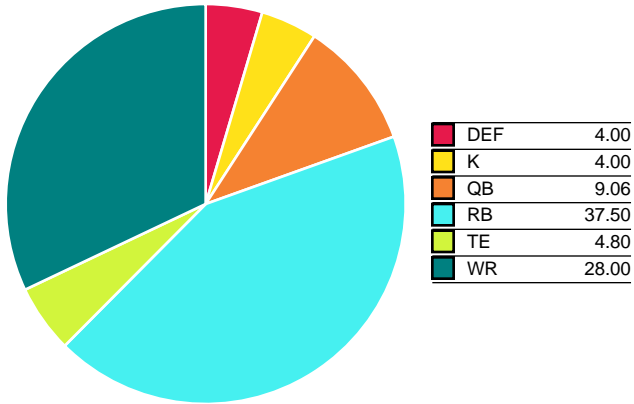
...b... U... s... T
David Montgomery -- CHI



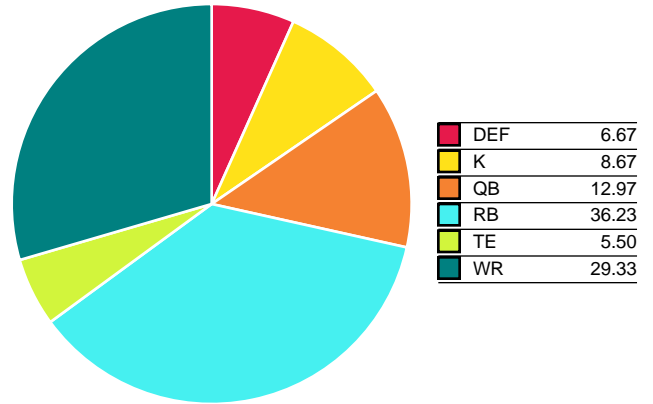
1.1 (10.55 avg: -89.57%)

San Franpoophole

Weekly Points by Position



Season Average Points by Position



Beefiest Bois

Starting Player	TABBU(s)	Weight (lbs.)
<i>George Kittle</i>	<i>0.5</i>	<i>250.0</i>
Saquon Barkley	0.464	232.0
Tee Higgins	0.438	219.0

Boom... or Bust

BOOOOOOOOOM
George Kittle -- SF



4.8 (0.0 avg: +∞%)

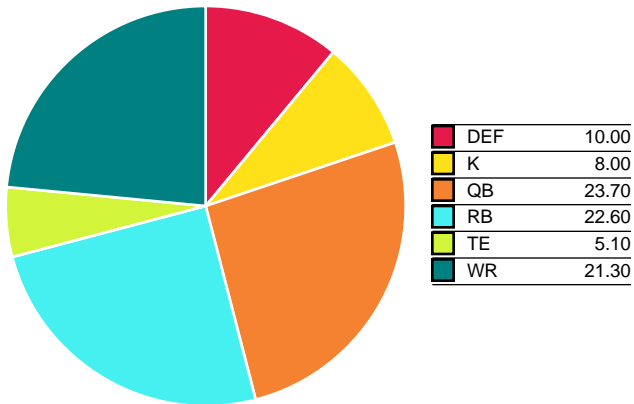
...b... U... s... T
Brandon McManus -- DEN



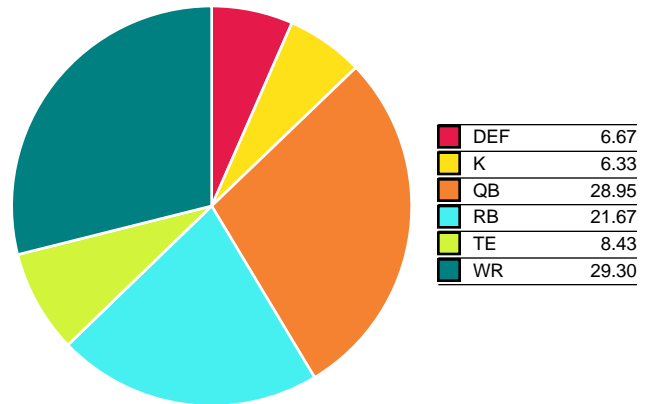
4.0 (11.0 avg: -63.64%)

The Fuck Machines

Weekly Points by Position



Season Average Points by Position



Whodunnit?

Starting Player	Bad Boy Points	Worst Offense
<i>Jerry Jeudy</i>	<i>1</i>	<i>TAMPERING</i>

Beefiest Bois

Starting Player	TABBU(s)	Weight (lbs.)
<i>Pat Freiermuth</i>	<i>0.516</i>	<i>258.0</i>
Josh Allen	0.474	237.0
Javonte Williams	0.44	220.0

Boom... or Bust

BOOOOOOOOOM
Dameon Pierce -- HOU



15.1 (6.3 avg: +139.68%)

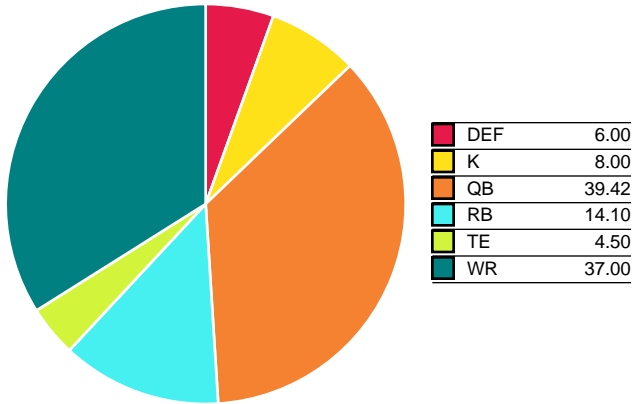
...b... U... s... T
Jerry Jeudy -- DEN



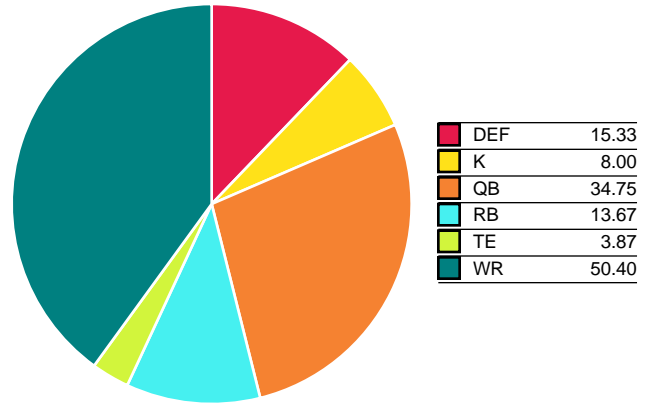
2.7 (10.45 avg: -74.16%)

cobys snack

Weekly Points by Position



Season Average Points by Position



Beefiest Bois

Starting Player	TABBU(s)	Weight (lbs.)
<i>Dawson Knox</i>	<i>0.508</i>	<i>254.0</i>
Travis Etienne	0.43	215.0
Lamar Jackson	0.416	208.0

Boom... or Bust

BOOOOOOOOOM
CeeDee Lamb -- DAL



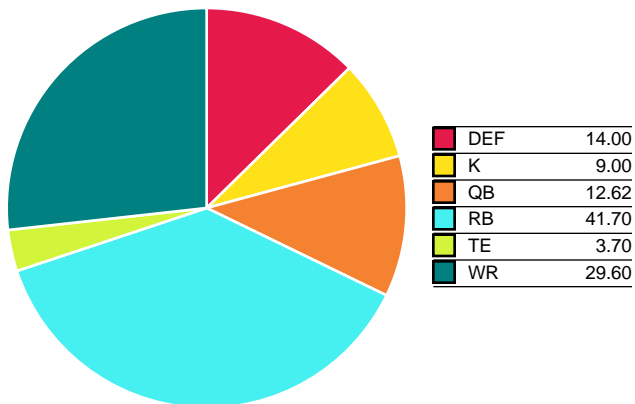
18.7 (7.75 avg: +141.29%)

...b... U... s... T
Buffalo Bills -- Buffalo Bills

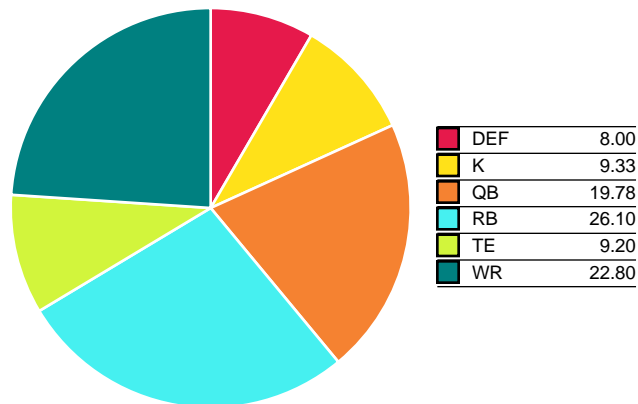


6.0 (20.0 avg: -70.0%)

Weekly Points by Position



Season Average Points by Position



Beefiest Bois

Starting Player	TABBU(s)	Weight (lbs.)
<i>Darren Waller</i>	<i>0.51</i>	<i>255.0</i>
Derrick Henry	0.494	247.0
Jameis Winston	0.462	231.0

Boom... or Bust

BOOOOOOOOOM
Derrick Henry -- TEN



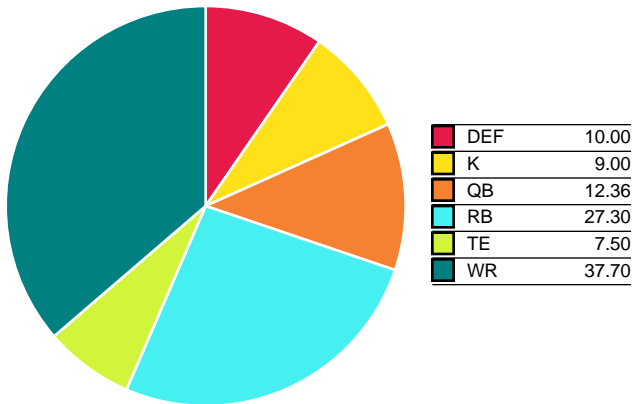
22.8 (7.85 avg: +190.45%)

...b... U... s... T
Darren Waller -- LV

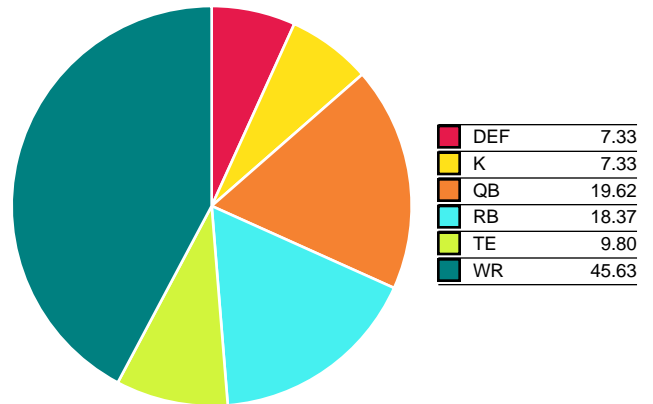


3.7 (11.95 avg: -69.04%)

Weekly Points by Position



Season Average Points by Position



Beefiest Bois

Starting Player	TABBU(s)	Weight (lbs.)
<i>Zach Ertz</i>	<i>0.5</i>	<i>250.0</i>
James Conner	0.466	233.0
Matt Gay	0.464	232.0

Boom... or Bust

BOOOOOOOOOM

Baltimore Ravens -- Baltimore Ravens



10.0 (6.0 avg: +66.67%)

...b... U... s... T

Kyler Murray -- ARI



12.36 (23.25 avg: -46.84%)

Appendix I: Rankings & Metrics

League Standings

Overall standings for the chosen week. Dynamically adjusts information based on whether a league uses only waivers or has a FAAB (free agent acquisition budget). Data marked with an asterisk ("*") means that due to limitations of whichever fantasy platform API is being used, the available information is incomplete in some way.

Playoff Probabilities

Predicts each team's likelihood of making the playoffs, as well as of finishing in any given place. These predictions are created using Monte Carlo simulations to simulate the rest of the season over and over, and then averaging out each team's performance across all performed simulations. Currently these predictions are not aware of special playoff eligibility for leagues with divisions or other custom playoff settings.

League Median Matchup Standings

Overall "against the median" league standings. Every week the median score is calculated across all teams, and every team plays an extra matchup versus the league median score. Teams earn an additional win/loss/tie based on how their score matches up against the league median. Median standings are ranked by "Combined Record" (most wins, then fewest losses, then most ties), and use "Season +/- Median" (how many total points over/under the median teams have scored on the season) as the tie-breaker.

Team Power Rankings

The power rankings are calculated by taking a weekly average of each team's score, coaching efficiency, and luck.

Team Z-Score Rankings

Measure of standard deviations away from mean for a score. Shows teams performing above or below their normal scores for the current week. See [Standard Score](#). This metric shows which teams over-performed or underperformed compared to how those teams usually do.

Team Score Rankings

Teams ranked by highest score. If tie-breaks are turned on, highest bench points will be used to break score ties.

Team Coaching Efficiency Rankings

Coaching efficiency is calculated by dividing the total points scored by each team this week by the highest possible points they could have scored (optimal points) this week. This metric is designed to quantify whether manager made good sit/start decisions, regardless of how high their team scored or whether their team won or lost.

If tie-breaks are turned on, the team with the most starting players that exceeded their weekly average points is awarded a higher ranking, and if that is still tied, the team whose starting players exceeded their weekly average points by the highest cumulative percentage points is awarded a higher ranking.

Team Luck Rankings

Luck is calculated by matching up each team against every other team that week to get a total record against the whole league, then if that team won, the formula is:

$$\text{luck} = (\text{losses} + \text{ties}) / (\text{number of teams excluding that team}) * 100$$

and if that team lost, the formula is:

$$\text{luck} = 0 - (\text{wins} + \text{ties}) / (\text{number of teams excluding that team}) * 100$$

This metric is designed to show whether your team was very "lucky" or "unlucky", since a team that would have beaten all but one team this week (second highest score) but lost played the only other team they could have lost to, and a team that would have lost to all but one team this week (second lowest score) but won played the only other team that they could have beaten.

Team Optimal Score Rankings

Teams ranked by highest optimal score.

Bad Boy Rankings

The Bad Boy ranking is a "just-for-fun" metric that pulls NFL player arrest history from the [USA Today NFL player arrest database](#), and then assigns points to all crimes committed by players on each team's starting lineup to give the team a total bad boy score. The points assigned to each crime can be found [here](#).

Beef Rankings

The Beef ranking is a "just-for-fun" metric with a made-up unit of measurement, the "TABBU", which stands for "Trimmed And Boneless Beef Unit(s)". The TABBU was derived from the amount of trimmed and boneless beef is produced by one beef cow, based on academic research done for the beef industry found [here](#), and is set as equivalent to 500 lbs. The app pulls player weight data from the Sleeper API, an example of which can be found [here](#), and uses the total weight of each team's starting lineup, including the rolled-up weights of starting defenses, to give each team a total TABBU score.

Weekly Top Scorers

Running list of each week's highest scoring team. Can be used for weekly highest points payouts.

Weekly Highest Coaching Efficiency

Running list of each week's team with the highest coaching efficiency. Can be used for weekly highest coaching efficiency payouts.

Report generated 2022-Sep-27 10:10:28 for Sleeper Fantasy Football league "GUXC: Game of Throws" with id 830887334688960512 (<https://sleeper.app/leagues/830887334688960512>).

If you enjoy using the Fantasy Football Metrics Weekly Report app, please feel free help support its development below:



bc1qataspvklhewtswm357m0677q4raag5new2xt3e



0x5eAa522e66a90577D49e9E72f253EC952CDB4059



nano_3ug3o6yy983jsqds773izhr3jfz4dq8bz7yfhzkkkeq7s8ern1ws7dng4pq