

1M

Sum of Revenue (\$)

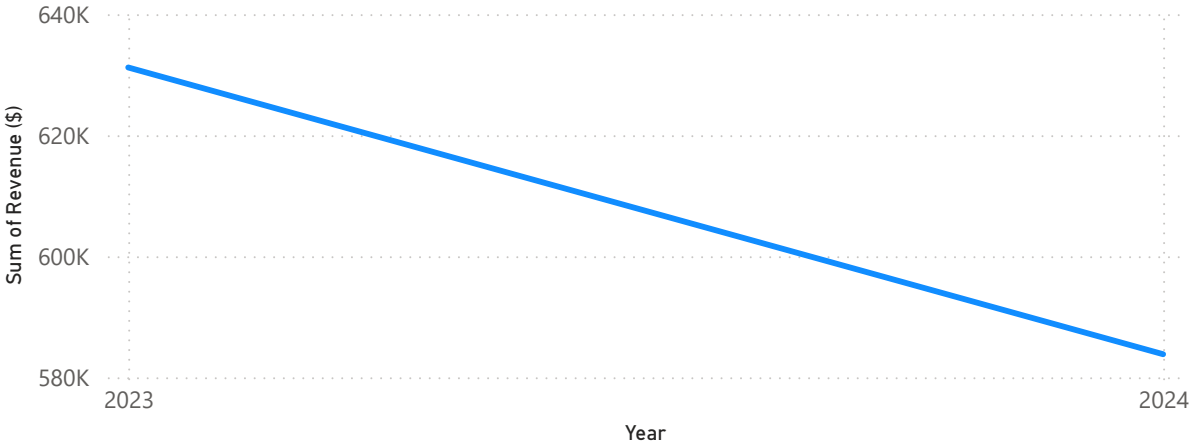
42.07K

Sum of Gross Margin (%)

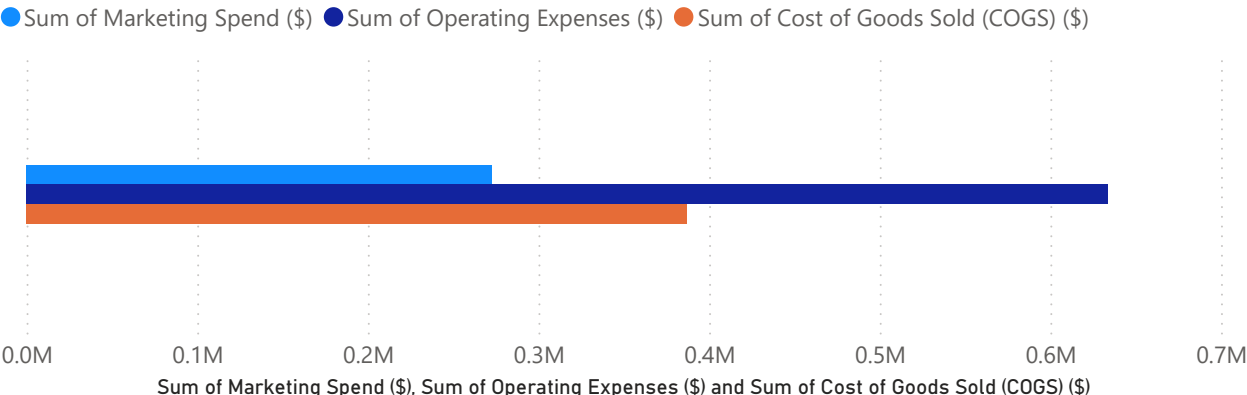
273K

Sum of Marketing Spend (\$)

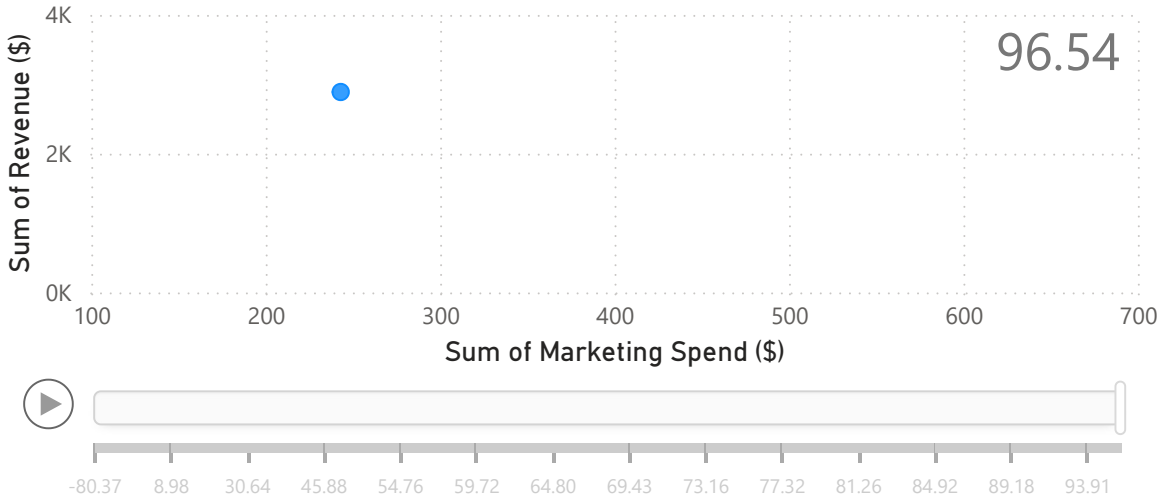
Sum of Revenue (\$) by Year



Sum of Marketing Spend (\$), Sum of Operating Expenses (\$) and Sum of Cost of Goods Sold (COGS) (\$)



Sum of Marketing Spend (\$) and Sum of Revenue (\$) by Gross Margin (%)



Sum of New Customers	Sum of Lost Customers	Revenue (\$)	Sum of Gross Profit (\$)
17	5	504	-364
35	7	506	-82
10	3	515	282
15	17	520	-21
18	14	523	509
18	1	525	-33
8	7	526	31
2	1	527	105
16	15	528	219
2	8	531	321
8	8	533	-30
6956	3188	535	155