

File Home Insert Modeling View Optimize Help

Clipboard: Paste, Cut, Copy, Format painter

Data: Get data, Excel workbook, OneLake catalog, SQL Server, Enter data, Dataverse, Recent sources

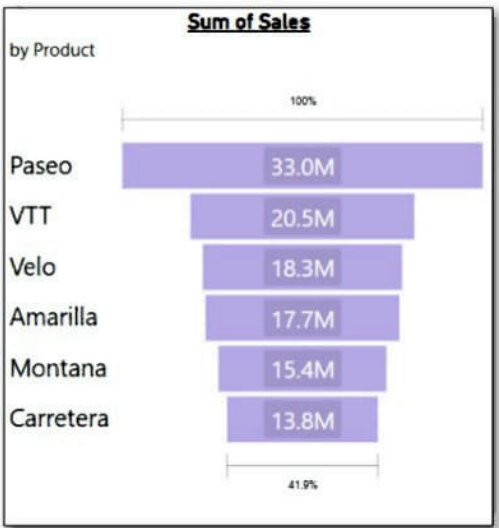
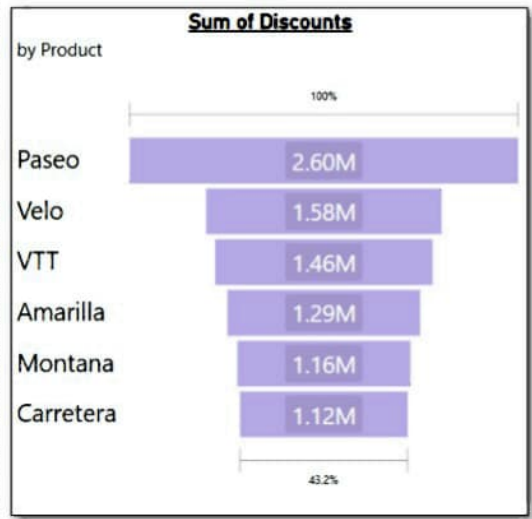
Queries: Transform data, Refresh data

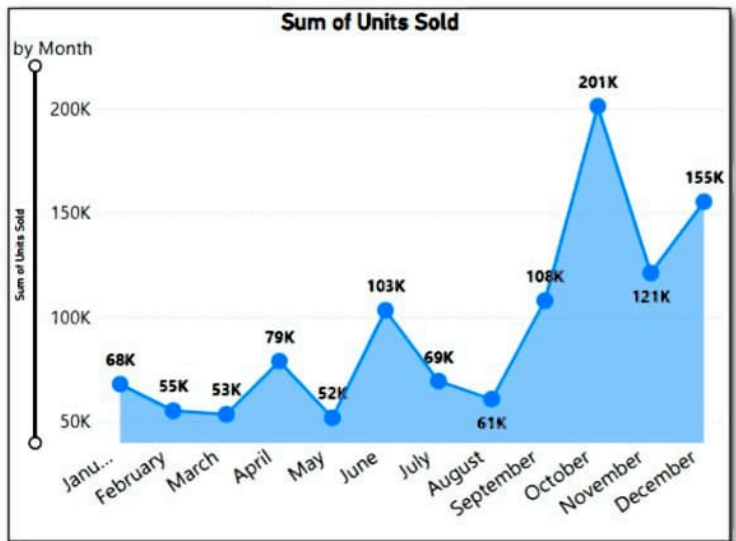
Insert: New visual, Text box, More visuals

Calculations: New visual calculation, New measure, Quick measure

Sensitivity: Sensitivity

Share: Publish, Copilot





118.43
Average of Sale Price

Sum of Gross Sales
127.93M

96.48
Average of Manufacturing ...

Clipboard

Cut
Copy
Format painter

Get data
Excel workbook catalog
OneLake Server
SQL Enter data
Dataaverse
Recent sources

Transform data
Refresh data

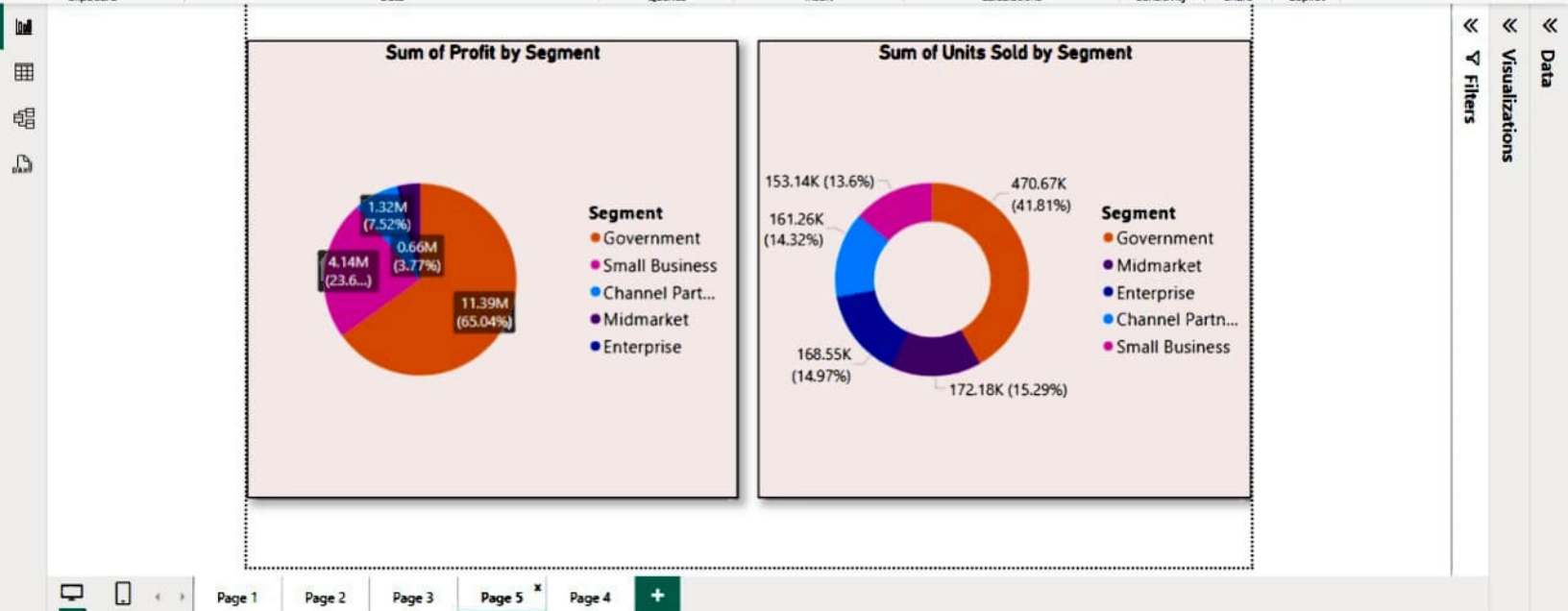
New visual
Text box
More visuals

New visual calculation
New measure
Quick measure

Sensitivity

Publish

Copilot



File Home Insert Modeling View Optimize Help

Clipboard: Paste, Cut, Copy, Format painter

Data: Get data, Excel workbook catalog, OneLake Server, SQL Server, Enter data, Datastage, Recent sources

Queries: Transform data, Refresh

Visuals: New visual, Text box, More visuals

Calculations: New visual calculation, New measure, Quick measure

Sensitivity: Sensitivity

Share: Publish, Copilot

Country and Gross Sales

